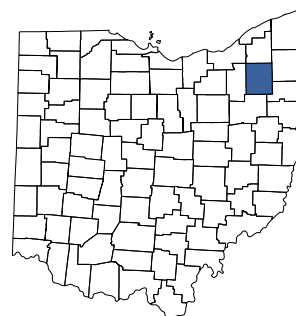
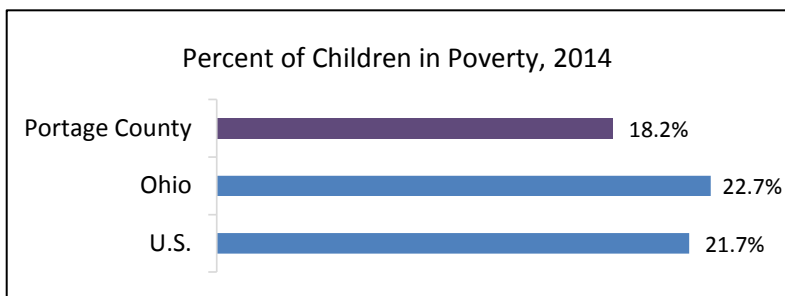



Portage County



Demographic	Year	Portage	Ohio
Total population (#)	2015	162,275	11,613,423
Child population (#)	2015	31,122	2,628,477
Race and ethnicity of child population			
White (%)	2015	90.2%	79.3%
Black (%)	2015	7.3%	17.7%
Asian (%)	2015	2.3%	2.5%
Hispanic (%)	2015	2.7%	5.8%
Region (Metro, Rural, Suburban, Appalachian)		Suburban	
Economic Well-being	Year	Portage	Ohio
Children living in poverty (%)	2014	18.2%	22.7%
Median income (\$)	2014	\$52,047	\$49,349
Unemployment rate (%)	2015	4.9%	4.9%
Children receiving SNAP/Food Stamps (%)	2015	28.8%	36.2%
Students economically disadvantaged (%)	2015-2016	41.2%	49.9%
Education	Year	Portage	Ohio
Children in publicly funded child care (%)	2015	3.9%	6.9%
4th grade math - proficient or higher (%)	2015-2016	81.8%	69.2%
4th grade reading - proficient or higher (%)	2015-2016	67.4%	57.5%
High school graduation rate (%)	2014-2015	89.1%	83.0%
Health	Year	Portage	Ohio
Children enrolled in Medicaid (%)	2015	45.2%	52.3%
Births to teens (birth rate for females age 15-17)	2015	4	10.0
Low birth weight babies (% of all births)	2015	8.3%	8.5%
Safety	Year	Portage	Ohio
Child maltreatment (rate per 1,000 children)	2015	5.7	6.7
Felony adjudications (rate per 1,000 children)	2015	1.1	1.7
Children in foster care (rate per 1,000 children)	2015	10.5	8.7

KIDS COUNT DATA CENTER

A project of the Annie E. Casey Foundation, KIDS COUNT is the premier source for data on child and family well-being in the United States. Access hundreds of indicators, download data and create reports and graphics on the KIDS COUNT Data Center that support smart decisions about children and families. Visit datacenter.kidscount.org



Children's Defense Fund
OHIO
www.cdfohio.org