IN CHILD WELFARE

Adams County

Are child welfare reforms having an impact? Read the full report to learn more about performance measures and hear perspectives from youth with lived experience in foster care.

https://cdfohio.org/policy/resources/kids-count/kids-count-databooks/

Child Population: 6,587

Children in Care: 233

Maltreatment Recurrence Rate: 7.1%

Black: 1%

Hispanic: 1%

Rate of Maltreatment: 14.4

Re-entry Rate: 9.3%

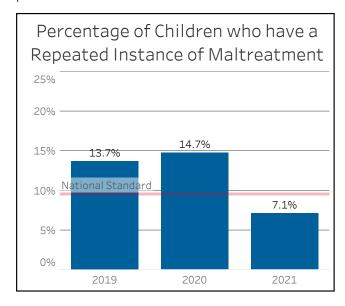
White: 97%

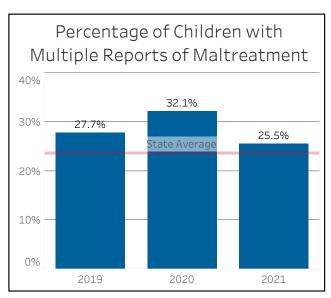
Placement Rate: 35.4

Report Recurrence Rate: 25.5%

First and foremost, keep children safe.

This profile includes key indicators that measure how well communities are doing in ensuring the safety, permanency, stability and equity of children and youth who experience maltreatment. The measures are important but they don't tell the whole story. Youth with lived experience have spoken: Ohio must systematically capture youth experiences from their own perspective to measure performance.



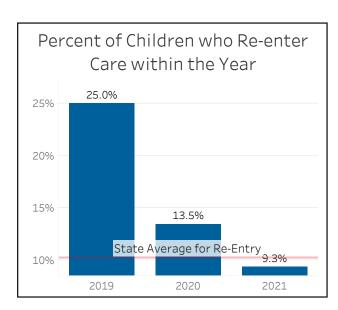


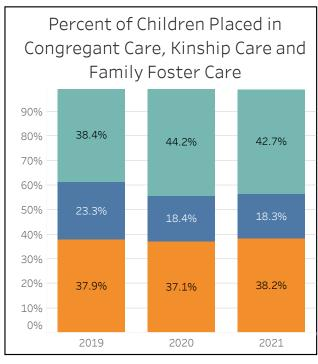
Adams County

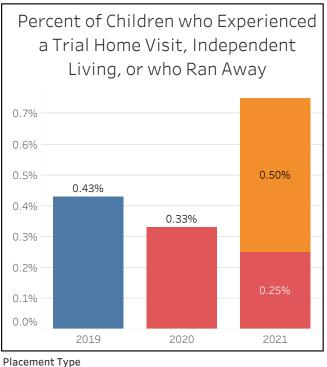
Every child deserves to be listened to.

Youth who have been in foster care said the most effective performance measures should be captured from youth themselves. Ask them: Do you feel safe in your placement? How would you rate your relationship with your caseworker? Are you aware of the Foster Youth Bill of Rights? Responses to these questions should be measured at the county-level and included alongside other measures when evaluating the impact of reforms.









Placement Category

■ Kinship Care

■ Congregate Care

■ Family Foster Care

Page 2 of 3

Children who run away

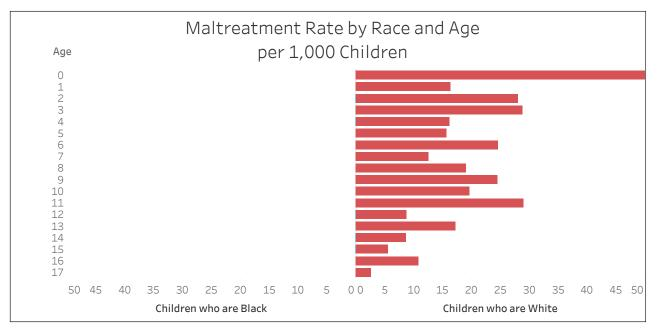
Independent Living

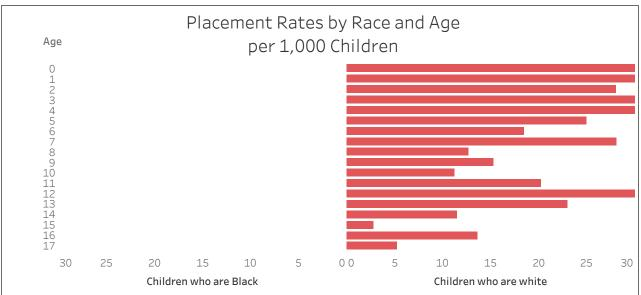
■ Trial Home Visit

Adams County

Racial equity must remain central.

Rates of maltreatment and placement by age and race show disparities among children who are Black and white. Reforms must address racial equity and be evaluated for different demographics. Not only race and ethnicity, but age, sexuality, gender, and disabilities are all characteristics that are important to recognize and drill into. Racial disparity measures indicate there is an opportunity to address racial biases through initiatives like reflective consultation.







IN CHILD WELFARE

Allen County

Are child welfare reforms having an impact? Read the full report to learn more about performance measures and hear perspectives from youth with lived experience in foster care.

https://cdfohio.org/policy/resources/kids-count/kids-count-databooks/

Child Population: 23,492 Children in Care: 93 Maltreatment Recurrence Rate: 9.1%

Black:15%

Hispanic: 5%

Rate of Maltreatment: 9.7

Re-entry Rate: 10.3%

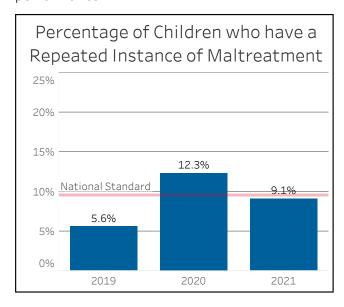
Report Recurrence Rate: 21.3%

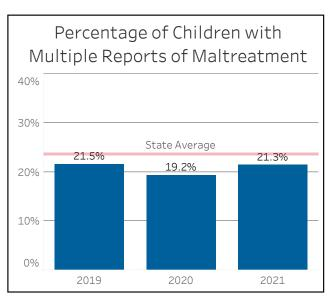
White: 77%

Placement Rate: 4.0

First and foremost, keep children safe.

This profile includes key indicators that measure how well communities are doing in ensuring the safety, permanency, stability and equity of children and youth who experience maltreatment. The measures are important but they don't tell the whole story. Youth with lived experience have spoken: Ohio must systematically capture youth experiences from their own perspective to measure performance.

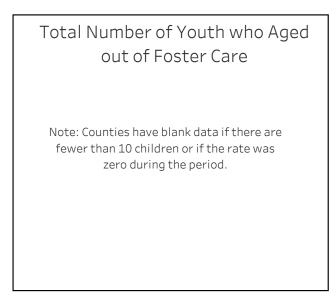


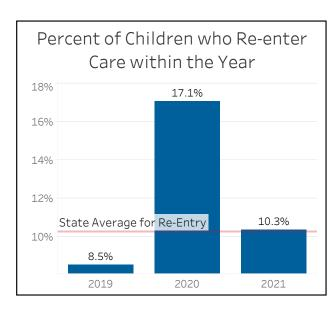


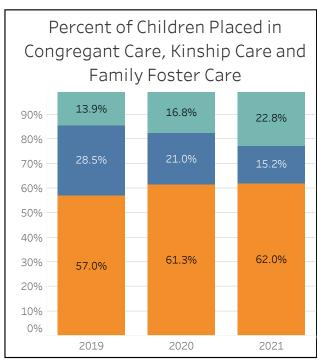
Allen County

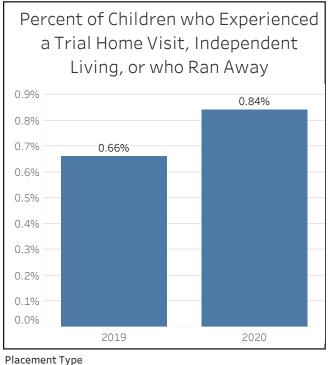
Every child deserves to be listened to.

Youth who have been in foster care said the most effective performance measures should be captured from youth themselves. Ask them: Do you feel safe in your placement? How would you rate your relationship with your caseworker? Are you aware of the Foster Youth Bill of Rights? Responses to these questions should be measured at the county-level and included alongside other measures when evaluating the impact of reforms.









Placement Category

■ Kinship Care

■ Congregate Care

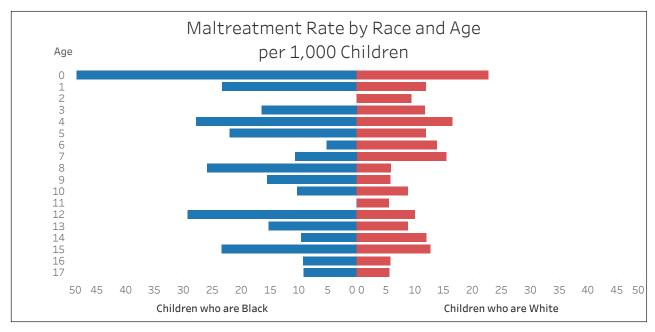
■ Family Foster Care

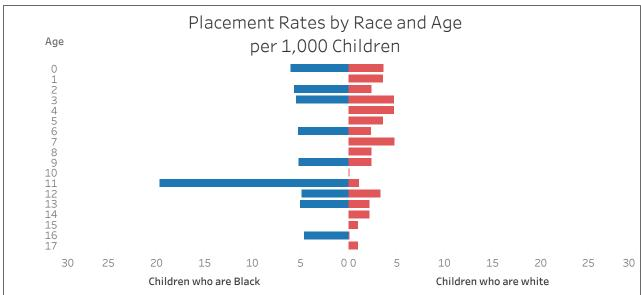
■ Independent Living

Allen County

Racial equity must remain central.

Rates of maltreatment and placement by age and race show disparities among children who are Black and white. Reforms must address racial equity and be evaluated for different demographics. Not only race and ethnicity, but age, sexuality, gender, and disabilities are all characteristics that are important to recognize and drill into. Racial disparity measures indicate there is an opportunity to address racial biases through initiatives like reflective consultation.









Ashland County

Are child welfare reforms having an impact? Read the full report to learn more about performance measures and hear perspectives from youth with lived experience in foster care.

https://cdfohio.org/policy/resources/kids-count/kids-count-databooks/

Child Population: 11,905 Children in Care: 259 Maltreatment Recurrence Rate: 19.6%

Black: 1%

Hispanic: 2%

White: 95%

Rate of Maltreatment: 10.4

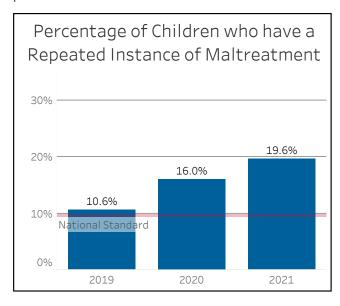
Placement Rate: 21.8

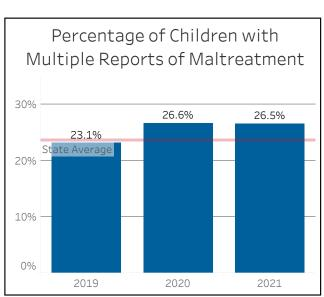
Re-entry Rate: 3.5%

Report Recurrence Rate: 26.5%

First and foremost, keep children safe.

This profile includes key indicators that measure how well communities are doing in ensuring the safety, permanency, stability and equity of children and youth who experience maltreatment. The measures are important but they don't tell the whole story. Youth with lived experience have spoken: Ohio must systematically capture youth experiences from their own perspective to measure performance.

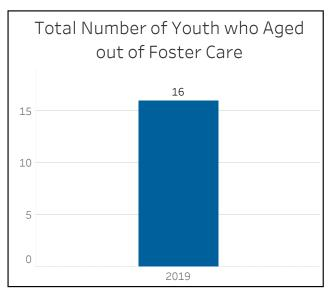


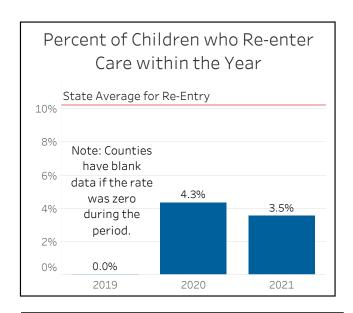


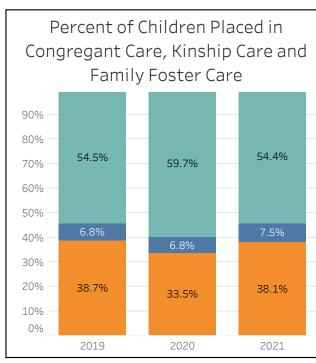
Ashland County

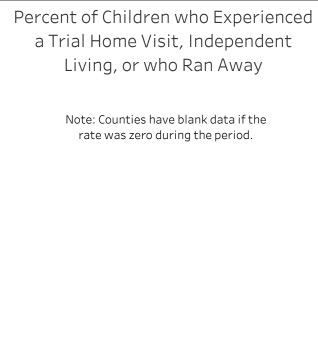
Every child deserves to be listened to.

Youth who have been in foster care said the most effective performance measures should be captured from youth themselves. Ask them: Do you feel safe in your placement? How would you rate your relationship with your caseworker? Are you aware of the Foster Youth Bill of Rights? Responses to these questions should be measured at the county-level and included alongside other measures when evaluating the impact of reforms.









Placement Category

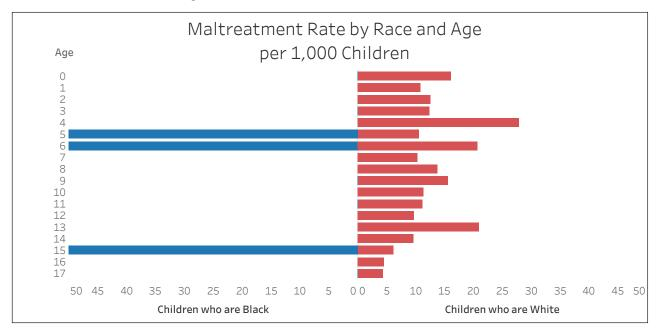
Kinship Care
Congregate Care
Family Foster Care

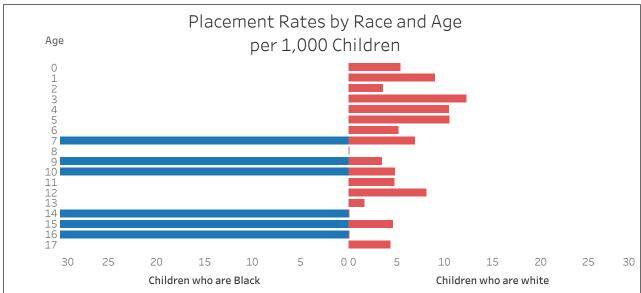
Placement Type

Ashland County

Racial equity must remain central.

Rates of maltreatment and placement by age and race show disparities among children who are Black and white. Reforms must address racial equity and be evaluated for different demographics. Not only race and ethnicity, but age, sexuality, gender, and disabilities are all characteristics that are important to recognize and drill into. Racial disparity measures indicate there is an opportunity to address racial biases through initiatives like reflective consultation.





Note: Small populations at times result in extreme outliers, which are truncated in this chart because the upper limit of the graph is set below these measures.



KIDS COUNT is a project of the Annie E. Casey Foundation. CDF-OH publishes the annual KIDS COUNT Data Book to share trends of child well-being and to spark discusstion on data-driven solutions to improve child coutcomes. CDF-OH also updates state and county-level data on the KIDS COUNT Data Center at data-center kidscount.org



Ashtabula County

Are child welfare reforms having an impact? Read the full report to learn more about performance measures and hear perspectives from youth with lived experience in foster care.

https://cdfohio.org/policy/resources/kids-count/kids-count-databooks/

Child Population: 21,348 Children in Care: 259 Maltreatment Recurrence Rate: 8.2%

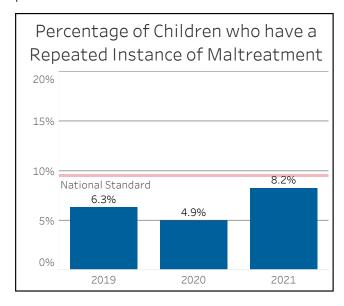
Black: 3%

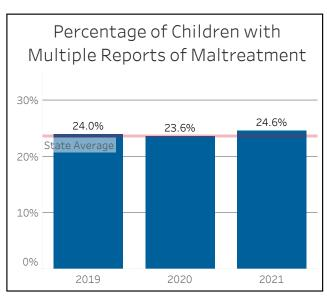
Hispanic: 7% Rate of Maltreatment: 6.0 Re-entry Rate: 5.3%

White: 91% Placement Rate: 12.1 Report Recurrence Rate: 24.6%

First and foremost, keep children safe.

This profile includes key indicators that measure how well communities are doing in ensuring the safety, permanency, stability and equity of children and youth who experience maltreatment. The measures are important but they don't tell the whole story. Youth with lived experience have spoken: Ohio must systematically capture youth experiences from their own perspective to measure performance.

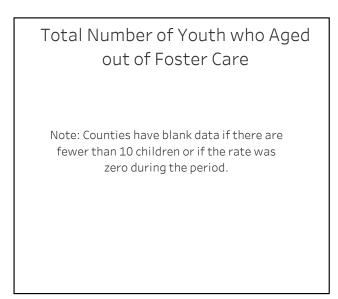


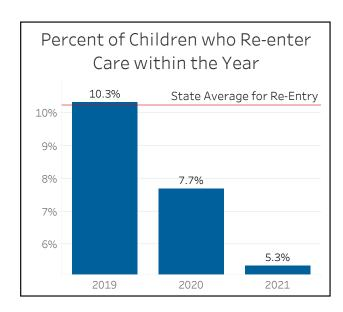


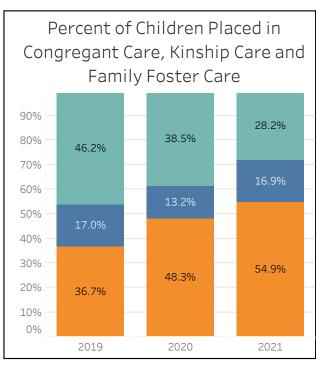
Ashtabula County

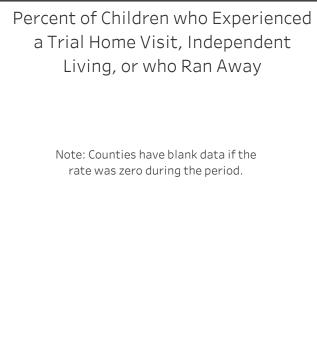
Every child deserves to be listened to.

Youth who have been in foster care said the most effective performance measures should be captured from youth themselves. Ask them: Do you feel safe in your placement? How would you rate your relationship with your caseworker? Are you aware of the Foster Youth Bill of Rights? Responses to these questions should be measured at the county-level and included alongside other measures when evaluating the impact of reforms.









Placement Category

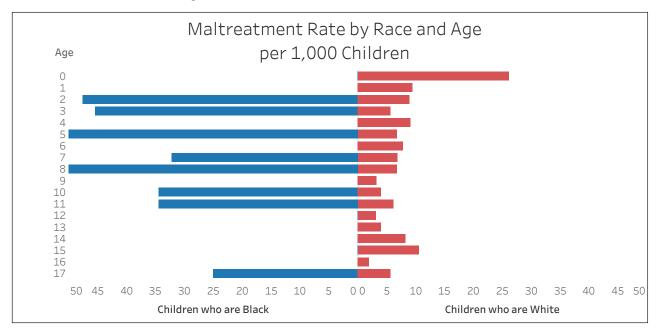
Kinship Care
Congregate Care
Family Foster Care

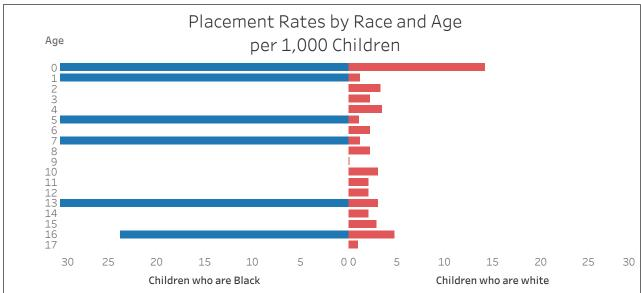
Placement Type

Ashtabula County

Racial equity must remain central.

Rates of maltreatment and placement by age and race show disparities among children who are Black and white. Reforms must address racial equity and be evaluated for different demographics. Not only race and ethnicity, but age, sexuality, gender, and disabilities are all characteristics that are important to recognize and drill into. Racial disparity measures indicate there is an opportunity to address racial biases through initiatives like reflective consultation.









Athens County

Are child welfare reforms having an impact? Read the full report to learn more about performance measures and hear perspectives from youth with lived experience in foster care.

https://cdfohio.org/policy/resources/kids-count/kids-count-databooks/

Child Population: 9,413

Children in Care: 141

Maltreatment Recurrence Rate: 25.8%

Black: 3%

Re-entry Rate: 0.0%

Hispanic: 3% White: 90%

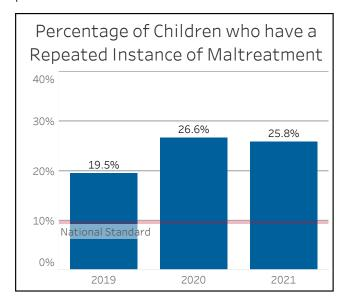
Placement Rate: 15.0

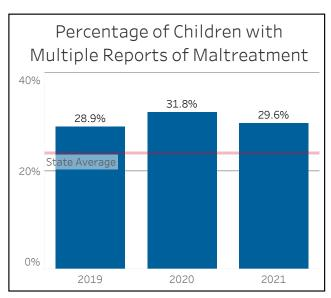
Rate of Maltreatment: 15.9

Report Recurrence Rate: 29.6%

First and foremost, keep children safe.

This profile includes key indicators that measure how well communities are doing in ensuring the safety, permanency, stability and equity of children and youth who experience maltreatment. The measures are important but they don't tell the whole story. Youth with lived experience have spoken: Ohio must systematically capture youth experiences from their own perspective to measure performance.

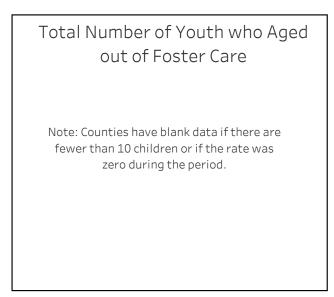


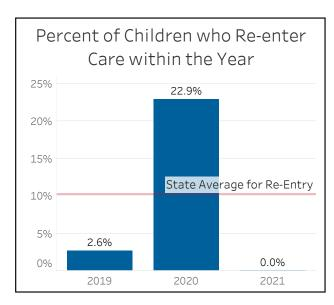


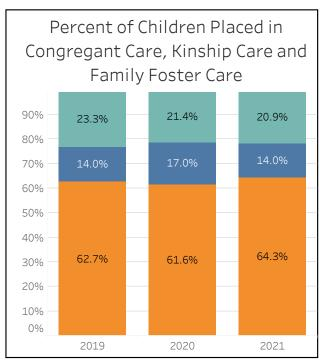
Athens County

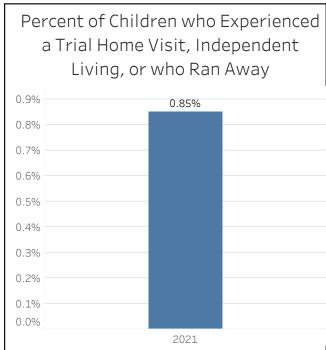
Every child deserves to be listened to.

Youth who have been in foster care said the most effective performance measures should be captured from youth themselves. Ask them: Do you feel safe in your placement? How would you rate your relationship with your caseworker? Are you aware of the Foster Youth Bill of Rights? Responses to these questions should be measured at the county-level and included alongside other measures when evaluating the impact of reforms.









Placement Category

■ Kinship Care

■ Congregate Care

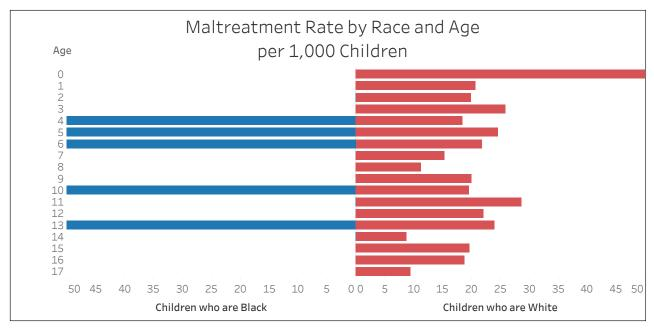
■ Family Foster Care

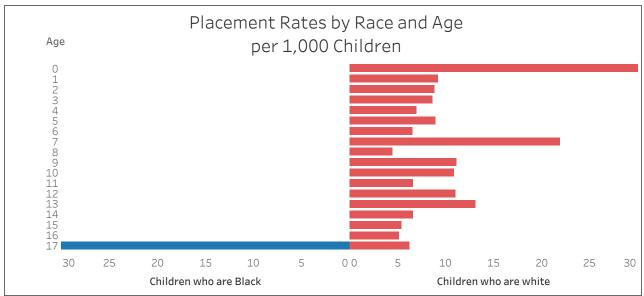
Placement Type
■ Independent Living

Athens County

Racial equity must remain central.

Rates of maltreatment and placement by age and race show disparities among children who are Black and white. Reforms must address racial equity and be evaluated for different demographics. Not only race and ethnicity, but age, sexuality, gender, and disabilities are all characteristics that are important to recognize and drill into. Racial disparity measures indicate there is an opportunity to address racial biases through initiatives like reflective consultation.







IN CHILD WELFARE

Auglaize County

Are child welfare reforms having an impact? Read the full report to learn more about performance measures and hear perspectives from youth with lived experience in foster care.

https://cdfohio.org/policy/resources/kids-count/kids-count-databooks/

Child Population: 10,948 Children in Care: 49 Maltreatment Recurrence Rate: 6.9%

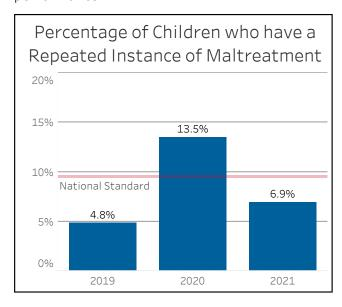
Black: 1%

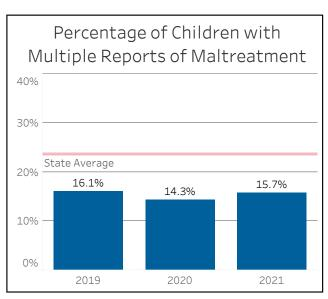
Hispanic: 3% Rate of Maltreatment: 5.8 Re-entry Rate: 21.4%

White: 96% Placement Rate: 4.5 Report Recurrence Rate: 15.7%

First and foremost, keep children safe.

This profile includes key indicators that measure how well communities are doing in ensuring the safety, permanency, stability and equity of children and youth who experience maltreatment. The measures are important but they don't tell the whole story. Youth with lived experience have spoken: Ohio must systematically capture youth experiences from their own perspective to measure performance.

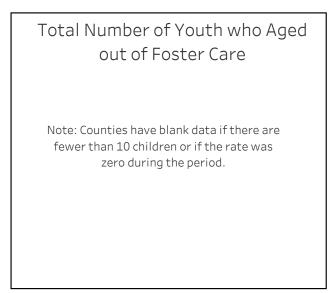


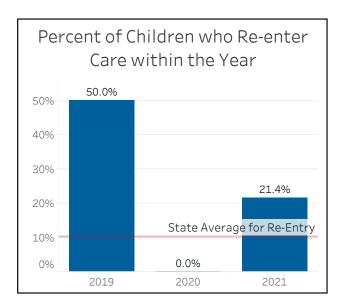


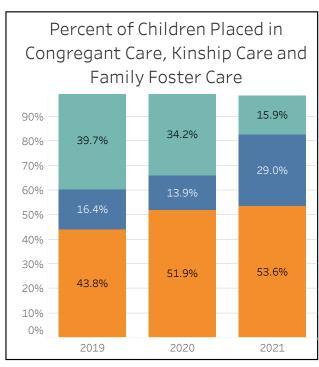
Auglaize County

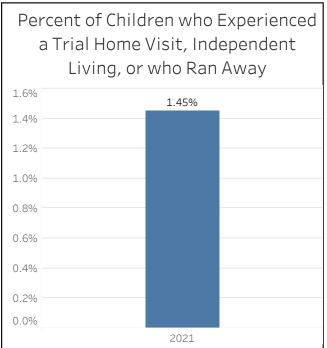
Every child deserves to be listened to.

Youth who have been in foster care said the most effective performance measures should be captured from youth themselves. Ask them: Do you feel safe in your placement? How would you rate your relationship with your caseworker? Are you aware of the Foster Youth Bill of Rights? Responses to these questions should be measured at the county-level and included alongside other measures when evaluating the impact of reforms.









Placement Category

■ Kinship Care

■ Congregate Care

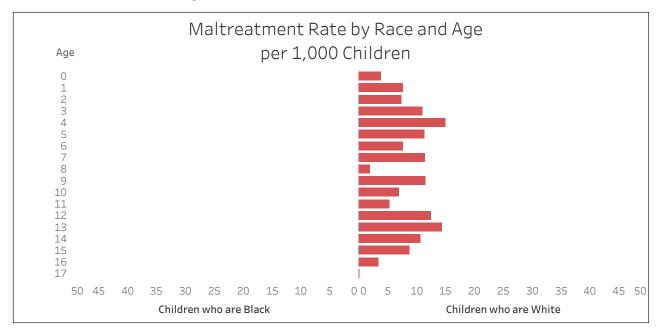
■ Family Foster Care

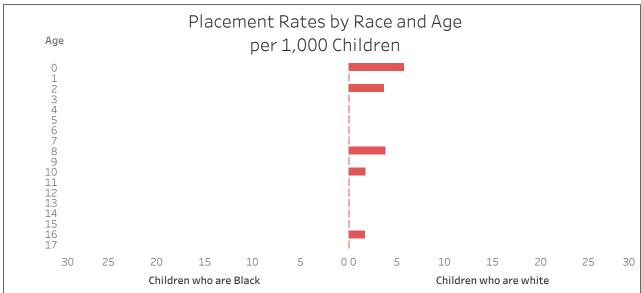
Placement Type
■ Independent Living

Auglaize County

Racial equity must remain central.

Rates of maltreatment and placement by age and race show disparities among children who are Black and white. Reforms must address racial equity and be evaluated for different demographics. Not only race and ethnicity, but age, sexuality, gender, and disabilities are all characteristics that are important to recognize and drill into. Racial disparity measures indicate there is an opportunity to address racial biases through initiatives like reflective consultation.









Belmont County

Are child welfare reforms having an impact? Read the full report to learn more about performance measures and hear perspectives from youth with lived experience in foster care.

https://cdfohio.org/policy/resources/kids-count/kids-count-databooks/

Child Population: 12,569 Children in Care: 88 Maltreatment Recurrence Rate: 13.2%

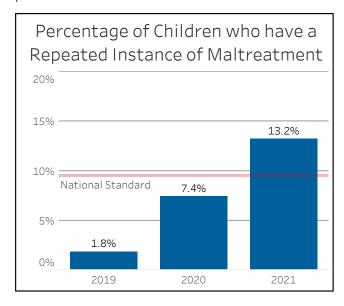
Black: 3%

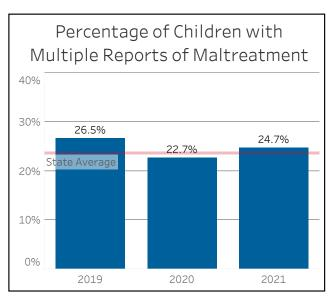
Hispanic: 2% Rate of Maltreatment: 9.2 Re-entry Rate: 0.0%

White: 92% Placement Rate: 7.0 Report Recurrence Rate: 24.7%

First and foremost, keep children safe.

This profile includes key indicators that measure how well communities are doing in ensuring the safety, permanency, stability and equity of children and youth who experience maltreatment. The measures are important but they don't tell the whole story. Youth with lived experience have spoken: Ohio must systematically capture youth experiences from their own perspective to measure performance.

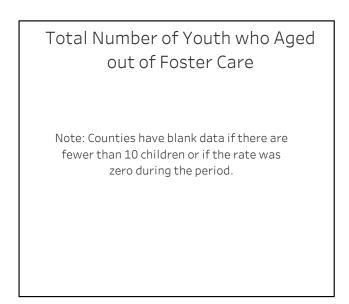


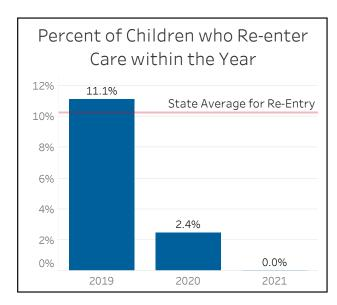


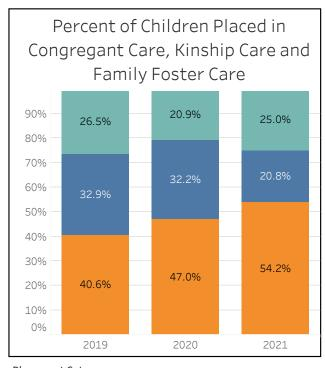
Belmont County

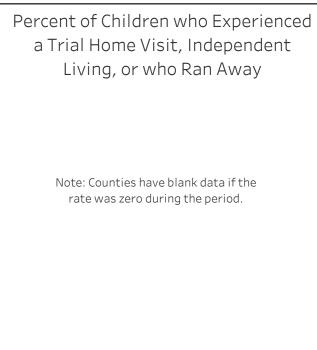
Every child deserves to be listened to.

Youth who have been in foster care said the most effective performance measures should be captured from youth themselves. Ask them: Do you feel safe in your placement? How would you rate your relationship with your caseworker? Are you aware of the Foster Youth Bill of Rights? Responses to these questions should be measured at the county-level and included alongside other measures when evaluating the impact of reforms.









Placement Category

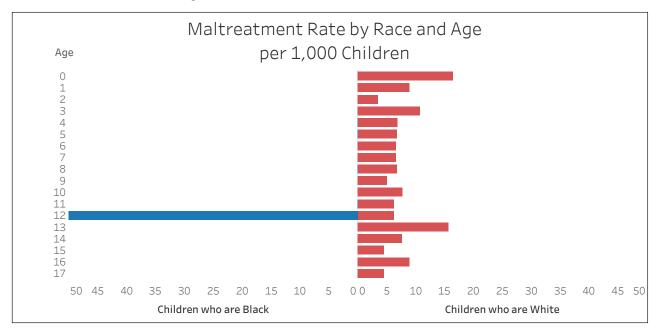
Kinship Care
Congregate Care
Family Foster Care

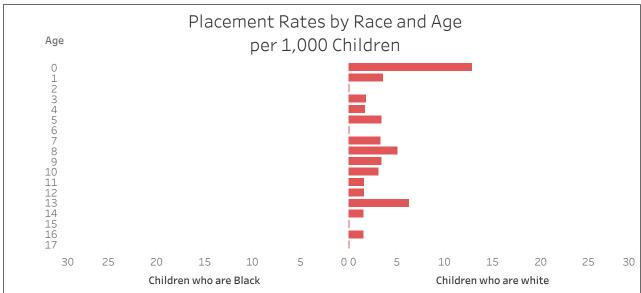
Placement Type

Belmont County

Racial equity must remain central.

Rates of maltreatment and placement by age and race show disparities among children who are Black and white. Reforms must address racial equity and be evaluated for different demographics. Not only race and ethnicity, but age, sexuality, gender, and disabilities are all characteristics that are important to recognize and drill into. Racial disparity measures indicate there is an opportunity to address racial biases through initiatives like reflective consultation.







IN CHILD WELFARE

Brown County

Are child welfare reforms having an impact? Read the full report to learn more about performance measures and hear perspectives from youth with lived experience in foster care.

https://cdfohio.org/policy/resources/kids-count/kids-count-databooks/

Child Population: 9,939

Children in Care: 155

Maltreatment Recurrence Rate: 6.7%

Black: 1%

Hispanic: 2%

Rate of Maltreatment: 11.5

Re-entry Rate: **7.9**%

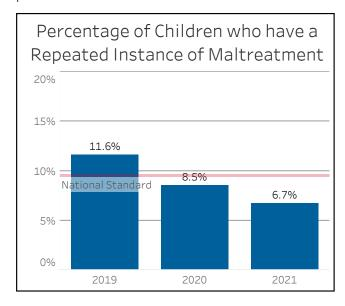
White: 96%

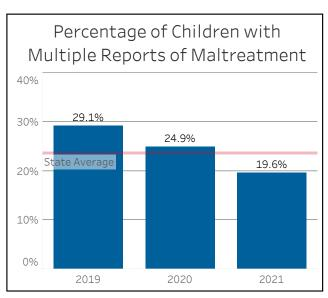
Placement Rate: 15.6

Report Recurrence Rate: 19.6%

First and foremost, keep children safe.

This profile includes key indicators that measure how well communities are doing in ensuring the safety, permanency, stability and equity of children and youth who experience maltreatment. The measures are important but they don't tell the whole story. Youth with lived experience have spoken: Ohio must systematically capture youth experiences from their own perspective to measure performance.

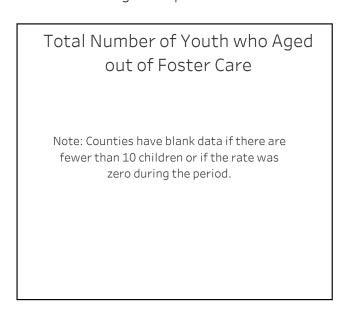


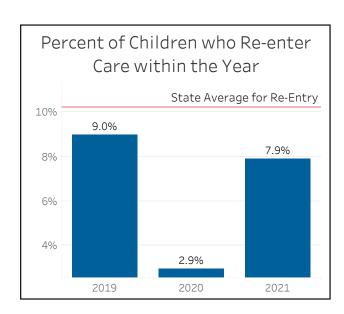


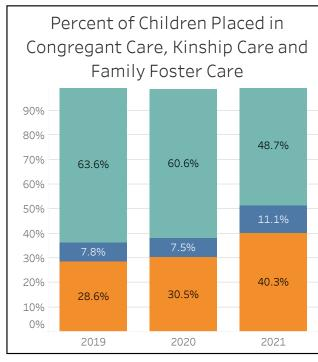
Brown County

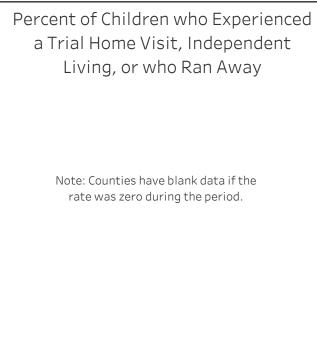
Every child deserves to be listened to.

Youth who have been in foster care said the most effective performance measures should be captured from youth themselves. Ask them: Do you feel safe in your placement? How would you rate your relationship with your caseworker? Are you aware of the Foster Youth Bill of Rights? Responses to these questions should be measured at the county-level and included alongside other measures when evaluating the impact of reforms.









Placement Category

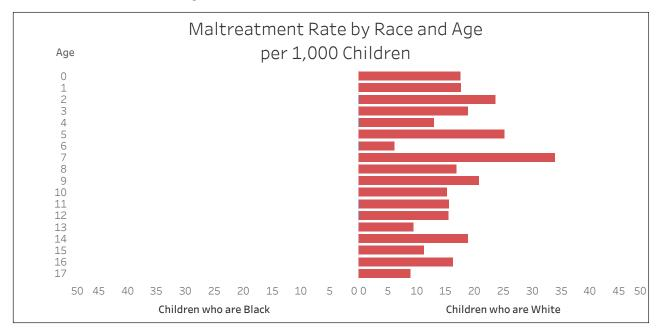
Kinship Care
Congregate Care
Family Foster Care

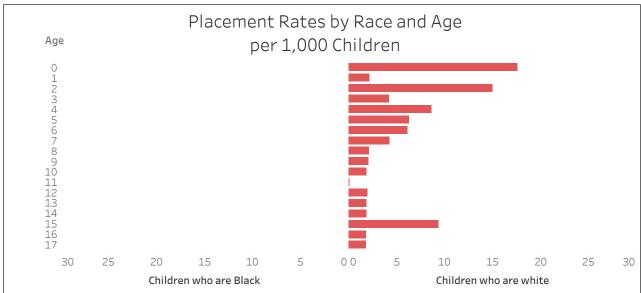
Placement Type

Brown County

Racial equity must remain central.

Rates of maltreatment and placement by age and race show disparities among children who are Black and white. Reforms must address racial equity and be evaluated for different demographics. Not only race and ethnicity, but age, sexuality, gender, and disabilities are all characteristics that are important to recognize and drill into. Racial disparity measures indicate there is an opportunity to address racial biases through initiatives like reflective consultation.







IN CHILD WELFARE

Butler County

Are child welfare reforms having an impact? Read the full report to learn more about performance measures and hear perspectives from youth with lived experience in foster care.

https://cdfohio.org/policy/resources/kids-count/kids-count-databooks/

Child Population: 89,141 Children in Care: 552 Maltreatment Recurrence Rate: 5.7%

Black:11%

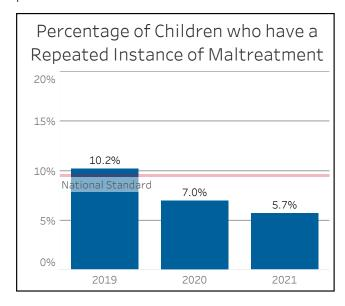
Hispanic: 8% Rate of Maltreatment: 4.4

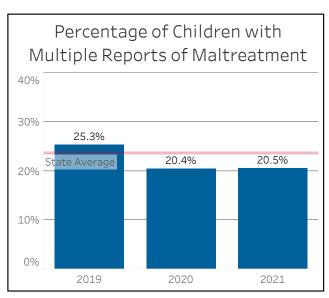
ate of Maltreatment: 4.4 Re-entry Rate: 20.8%

White: 79% Placement Rate: 6.2 Report Recurrence Rate: 20.5%

First and foremost, keep children safe.

This profile includes key indicators that measure how well communities are doing in ensuring the safety, permanency, stability and equity of children and youth who experience maltreatment. The measures are important but they don't tell the whole story. Youth with lived experience have spoken: Ohio must systematically capture youth experiences from their own perspective to measure performance.

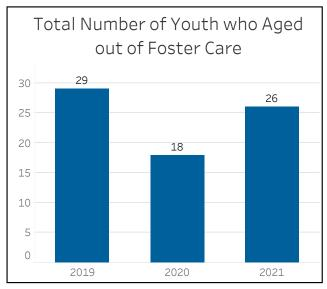


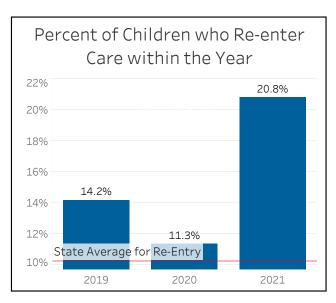


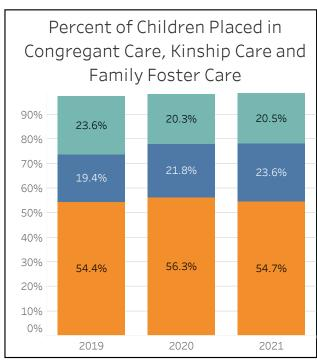
Butler County

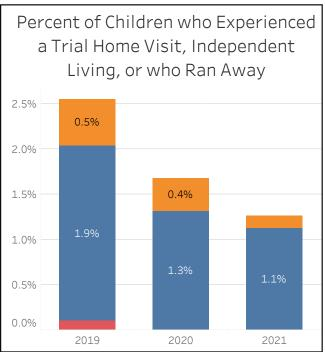
Every child deserves to be listened to.

Youth who have been in foster care said the most effective performance measures should be captured from youth themselves. Ask them: Do you feel safe in your placement? How would you rate your relationship with your caseworker? Are you aware of the Foster Youth Bill of Rights? Responses to these questions should be measured at the county-level and included alongside other measures when evaluating the impact of reforms.









Placement Category

■ Kinship Care

■ Congregate Care

■ Family Foster Care

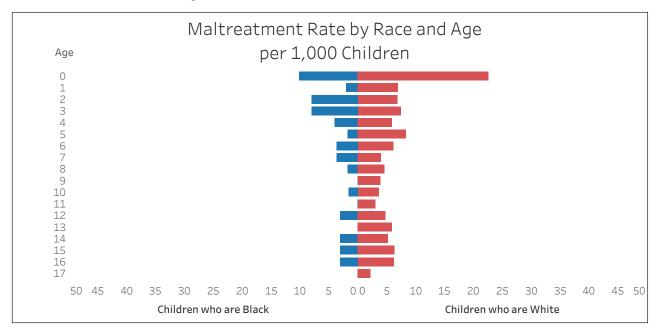
Placement Type
Children who run away
Independent Living
Trial Home Visit

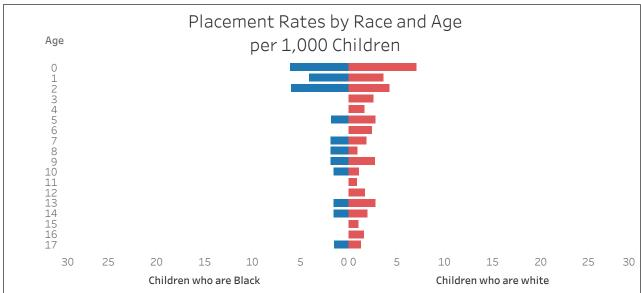
Page 2 of 3

Butler County

Racial equity must remain central.

Rates of maltreatment and placement by age and race show disparities among children who are Black and white. Reforms must address racial equity and be evaluated for different demographics. Not only race and ethnicity, but age, sexuality, gender, and disabilities are all characteristics that are important to recognize and drill into. Racial disparity measures indicate there is an opportunity to address racial biases through initiatives like reflective consultation.







IN CHILD WELFARE

Carroll County

Are child welfare reforms having an impact? Read the full report to learn more about performance measures and hear perspectives from youth with lived experience in foster care.

https://cdfohio.org/policy/resources/kids-count/kids-count-databooks/

Child Population: 5,621

Children in Care: 27

Maltreatment Recurrence Rate: 8.7%

Black: 1%

Hispanic: 2%

Rate of Maltreatment: 3.6 R

Re-entry Rate: 12.5%

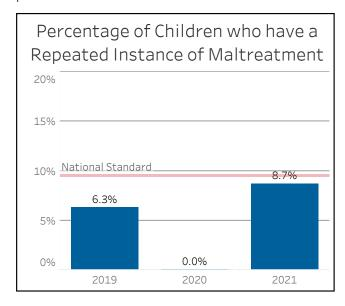
White: 96%

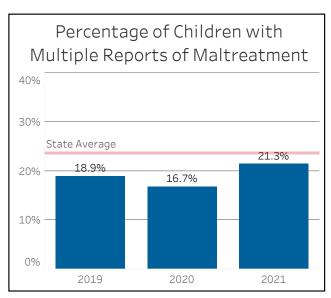
Placement Rate: 4.8

Report Recurrence Rate: 21.3%

First and foremost, keep children safe.

This profile includes key indicators that measure how well communities are doing in ensuring the safety, permanency, stability and equity of children and youth who experience maltreatment. The measures are important but they don't tell the whole story. Youth with lived experience have spoken: Ohio must systematically capture youth experiences from their own perspective to measure performance.

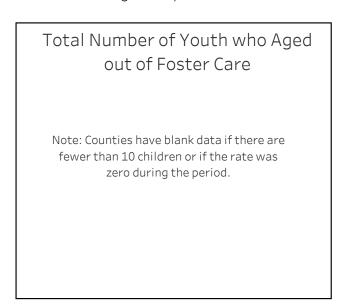


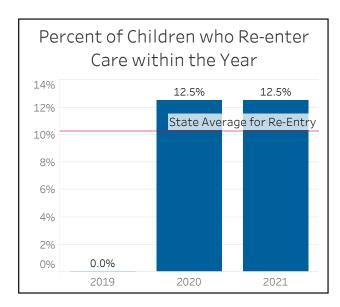


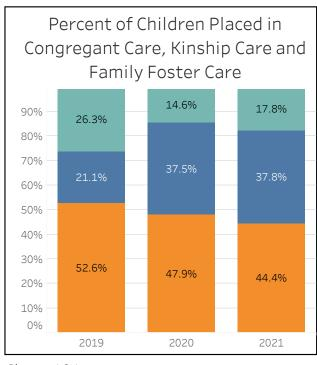


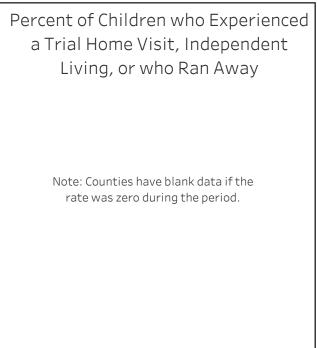
Every child deserves to be listened to.

Youth who have been in foster care said the most effective performance measures should be captured from youth themselves. Ask them: Do you feel safe in your placement? How would you rate your relationship with your caseworker? Are you aware of the Foster Youth Bill of Rights? Responses to these questions should be measured at the county-level and included alongside other measures when evaluating the impact of reforms.









Placement Category

■ Kinship Care

■ Congregate Care

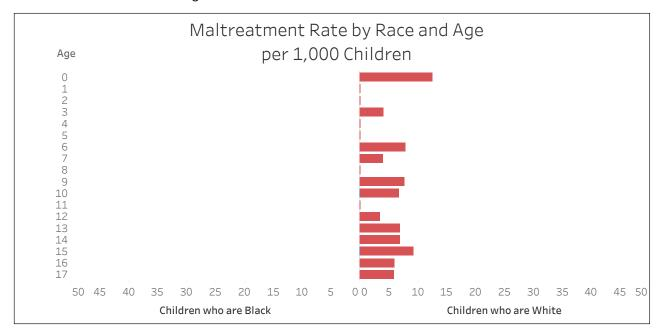
■ Family Foster Care

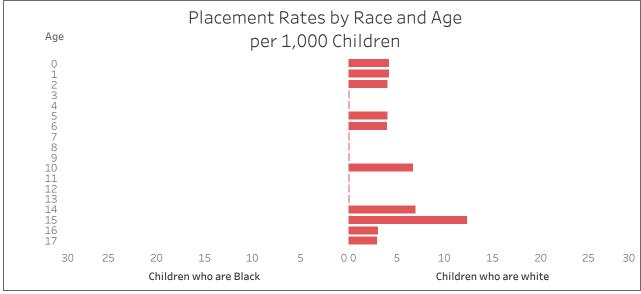
Placement Type

Carroll County

Racial equity must remain central.

Rates of maltreatment and placement by age and race show disparities among children who are Black and white. Reforms must address racial equity and be evaluated for different demographics. Not only race and ethnicity, but age, sexuality, gender, and disabilities are all characteristics that are important to recognize and drill into. Racial disparity measures indicate there is an opportunity to address racial biases through initiatives like reflective consultation.









Champaign County

Are child welfare reforms having an impact? Read the full report to learn more about performance measures and hear perspectives from youth with lived experience in foster care.

https://cdfohio.org/policy/resources/kids-count/kids-count-databooks/

Child Population: 8,665

Children in Care: 33

Maltreatment Recurrence Rate: 2.1%

Black: 2%

White: 92%

Hispanic: 3%

Rate of Maltreatment: 4.6

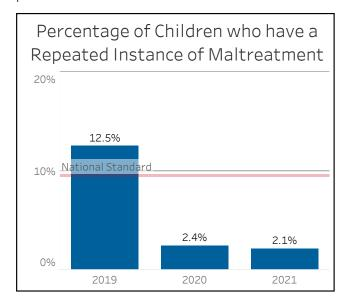
Re-entry Rate: 0.0%

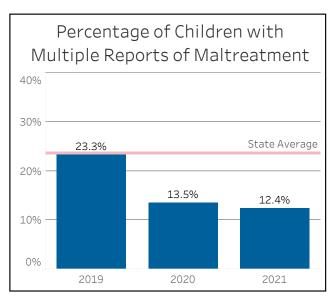
Placement Rate: 3.8

Report Recurrence Rate: 12.4%

First and foremost, keep children safe.

This profile includes key indicators that measure how well communities are doing in ensuring the safety, permanency, stability and equity of children and youth who experience maltreatment. The measures are important but they don't tell the whole story. Youth with lived experience have spoken: Ohio must systematically capture youth experiences from their own perspective to measure performance.

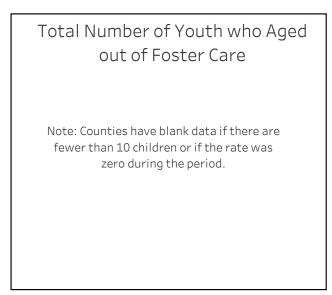


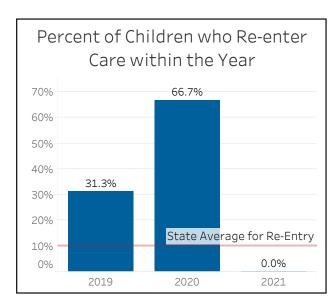


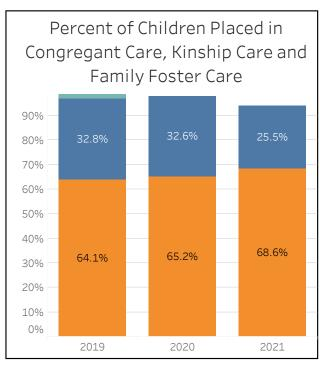
Champaign County

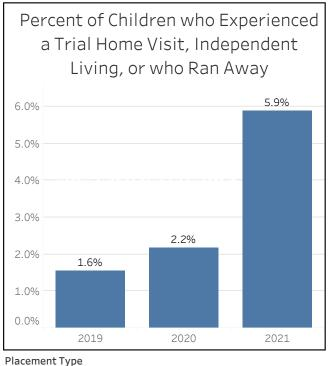
Every child deserves to be listened to.

Youth who have been in foster care said the most effective performance measures should be captured from youth themselves. Ask them: Do you feel safe in your placement? How would you rate your relationship with your caseworker? Are you aware of the Foster Youth Bill of Rights? Responses to these questions should be measured at the county-level and included alongside other measures when evaluating the impact of reforms.







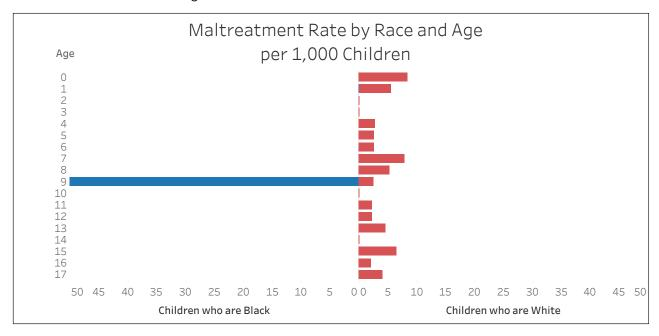


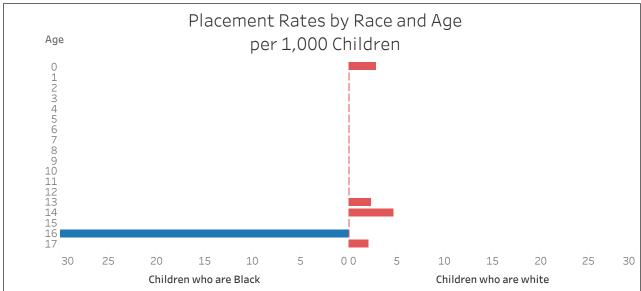
Independent Living

Champaign County

Racial equity must remain central.

Rates of maltreatment and placement by age and race show disparities among children who are Black and white. Reforms must address racial equity and be evaluated for different demographics. Not only race and ethnicity, but age, sexuality, gender, and disabilities are all characteristics that are important to recognize and drill into. Racial disparity measures indicate there is an opportunity to address racial biases through initiatives like reflective consultation.







IN CHILD WELFARE

Clark County

Are child welfare reforms having an impact? Read the full report to learn more about performance measures and hear perspectives from youth with lived experience in foster care.

https://cdfohio.org/policy/resources/kids-count/kids-count-databooks/

Child Population: 29,900 Children in Care: 147 Maltreatment Recurrence Rate: 8.5%

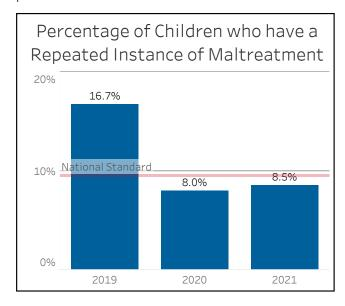
Black:11%

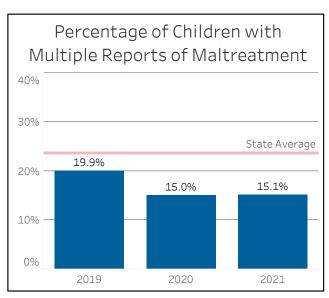
Hispanic: 6% Rate of Maltreatment: 7.6 Re-entry Rate: 17.9%

White: 81% Placement Rate: 4.9 Report Recurrence Rate: 15.1%

First and foremost, keep children safe.

This profile includes key indicators that measure how well communities are doing in ensuring the safety, permanency, stability and equity of children and youth who experience maltreatment. The measures are important but they don't tell the whole story. Youth with lived experience have spoken: Ohio must systematically capture youth experiences from their own perspective to measure performance.

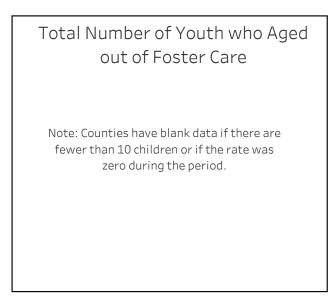


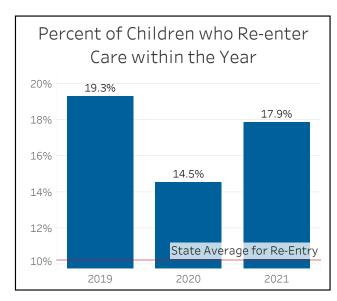


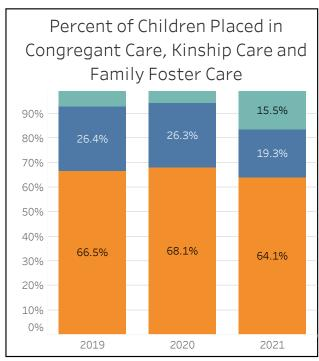
Clark County

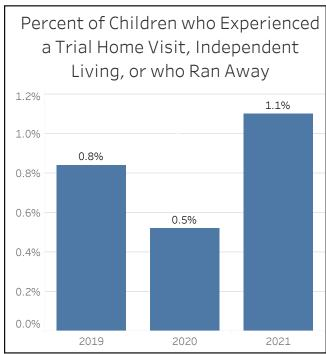
Every child deserves to be listened to.

Youth who have been in foster care said the most effective performance measures should be captured from youth themselves. Ask them: Do you feel safe in your placement? How would you rate your relationship with your caseworker? Are you aware of the Foster Youth Bill of Rights? Responses to these questions should be measured at the county-level and included alongside other measures when evaluating the impact of reforms.









Placement Category

■ Kinship Care

■ Congregate Care

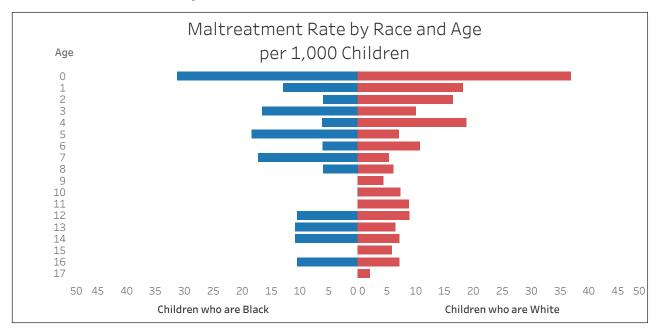
■ Family Foster Care

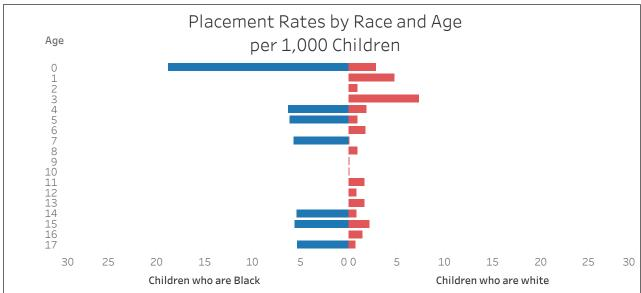
Placement Type
■ Independent Living

Clark County

Racial equity must remain central.

Rates of maltreatment and placement by age and race show disparities among children who are Black and white. Reforms must address racial equity and be evaluated for different demographics. Not only race and ethnicity, but age, sexuality, gender, and disabilities are all characteristics that are important to recognize and drill into. Racial disparity measures indicate there is an opportunity to address racial biases through initiatives like reflective consultation.









Clermont County

Are child welfare reforms having an impact? Read the full report to learn more about performance measures and hear perspectives from youth with lived experience in foster care.

https://cdfohio.org/policy/resources/kids-count/kids-count-databooks/

Child Population: 46,887 Children in Care: 267 Maltreatment Recurrence Rate: 10.9%

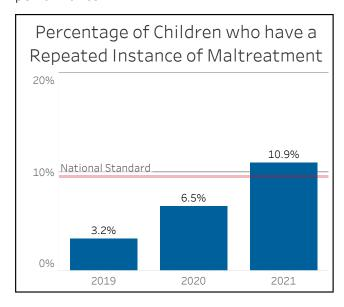
Black: 2%

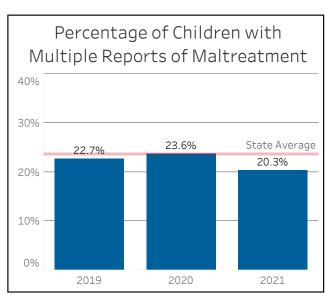
Hispanic: 3% Rate of Maltreatment: 2.2 Re-entry Rate: 16.7%

White: 93% Placement Rate: 5.7 Report Recurrence Rate: 20.3%

First and foremost, keep children safe.

This profile includes key indicators that measure how well communities are doing in ensuring the safety, permanency, stability and equity of children and youth who experience maltreatment. The measures are important but they don't tell the whole story. Youth with lived experience have spoken: Ohio must systematically capture youth experiences from their own perspective to measure performance.

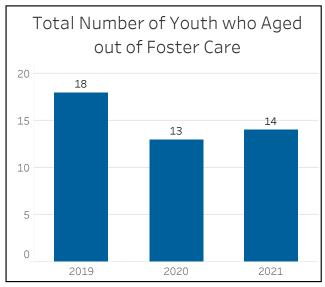


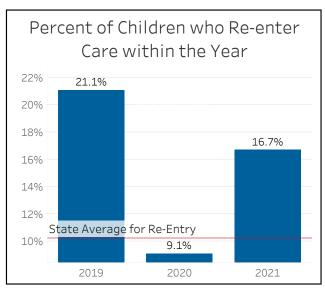


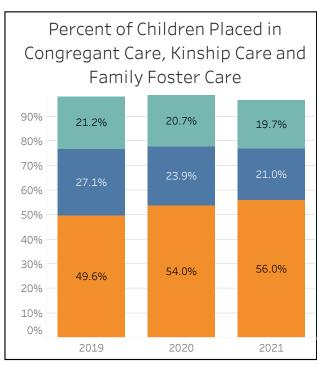
Clermont County

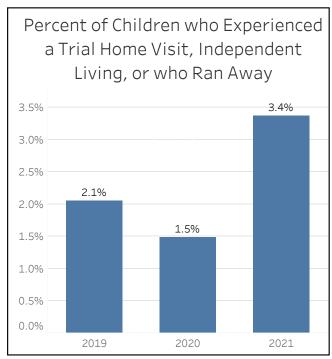
Every child deserves to be listened to.

Youth who have been in foster care said the most effective performance measures should be captured from youth themselves. Ask them: Do you feel safe in your placement? How would you rate your relationship with your caseworker? Are you aware of the Foster Youth Bill of Rights? Responses to these questions should be measured at the county-level and included alongside other measures when evaluating the impact of reforms.









Placement Category

■ Kinship Care

■ Congregate Care

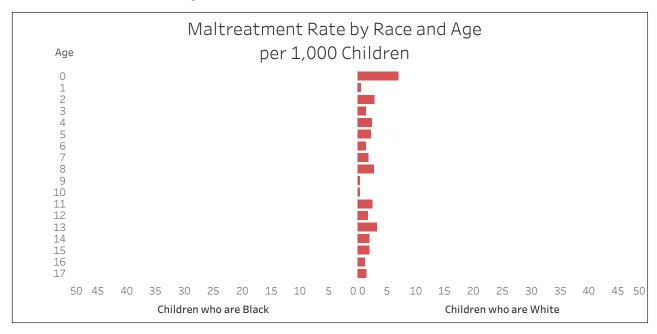
■ Family Foster Care

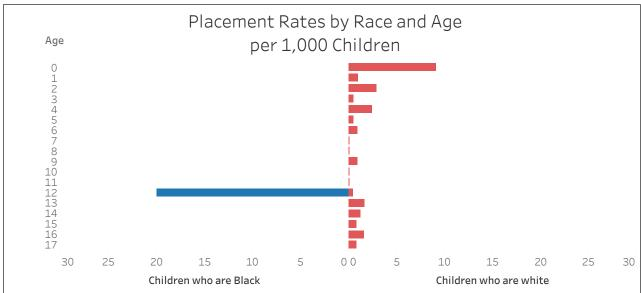
Placement Type
■ Independent Living

Clermont County

Racial equity must remain central.

Rates of maltreatment and placement by age and race show disparities among children who are Black and white. Reforms must address racial equity and be evaluated for different demographics. Not only race and ethnicity, but age, sexuality, gender, and disabilities are all characteristics that are important to recognize and drill into. Racial disparity measures indicate there is an opportunity to address racial biases through initiatives like reflective consultation.







IN CHILD WELFARE

Clinton County

Are child welfare reforms having an impact? Read the full report to learn more about performance measures and hear perspectives from youth with lived experience in foster care.

https://cdfohio.org/policy/resources/kids-count/kids-count-databooks/

Child Population: 9,554

Children in Care: 134

Maltreatment Recurrence Rate: 12.6%

Black: 3%

Re-entry Rate: 4.7%

Hispanic: 3% White: 92%

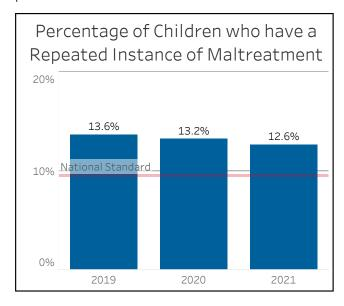
Placement Rate: 14.0

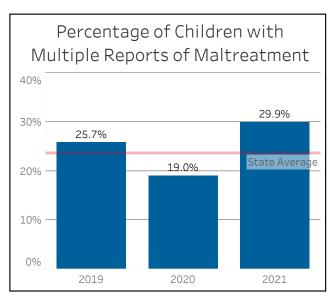
Rate of Maltreatment: 9.8

Report Recurrence Rate: 29.9%

First and foremost, keep children safe.

This profile includes key indicators that measure how well communities are doing in ensuring the safety, permanency, stability and equity of children and youth who experience maltreatment. The measures are important but they don't tell the whole story. Youth with lived experience have spoken: Ohio must systematically capture youth experiences from their own perspective to measure performance.

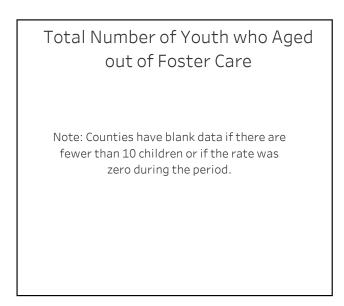


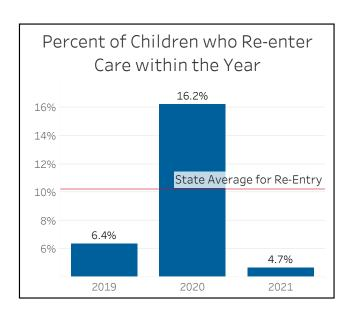


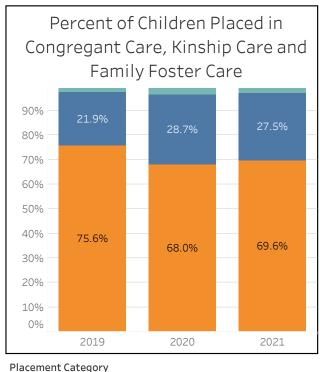
Clinton County

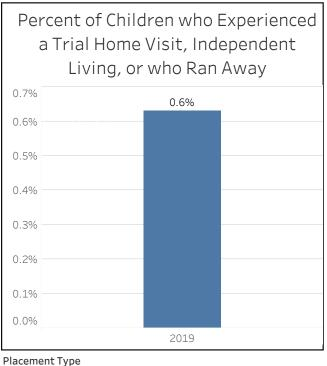
Every child deserves to be listened to.

Youth who have been in foster care said the most effective performance measures should be captured from youth themselves. Ask them: Do you feel safe in your placement? How would you rate your relationship with your caseworker? Are you aware of the Foster Youth Bill of Rights? Responses to these questions should be measured at the county-level and included alongside other measures when evaluating the impact of reforms.









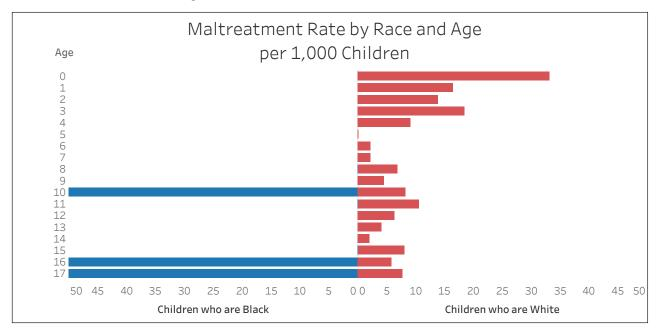
Kinship Care

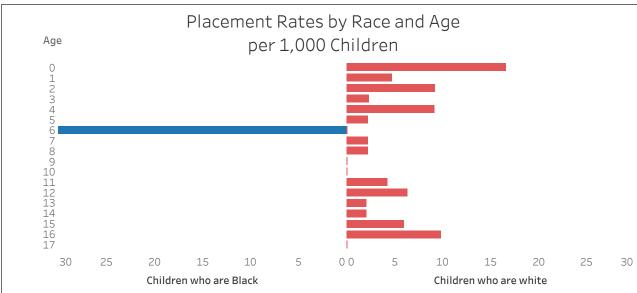
Independent Living

Clinton County

Racial equity must remain central.

Rates of maltreatment and placement by age and race show disparities among children who are Black and white. Reforms must address racial equity and be evaluated for different demographics. Not only race and ethnicity, but age, sexuality, gender, and disabilities are all characteristics that are important to recognize and drill into. Racial disparity measures indicate there is an opportunity to address racial biases through initiatives like reflective consultation.









Columbiana County

Are child welfare reforms having an impact? Read the full report to learn more about performance measures and hear perspectives from youth with lived experience in foster care.

https://cdfohio.org/policy/resources/kids-count/kids-count-databooks/

Child Population: 20,592 Children in Care: 82 Maltreatment Recurrence Rate: 4.6%

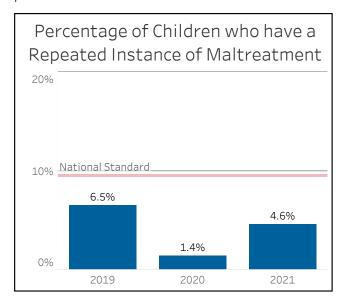
Black: 2%

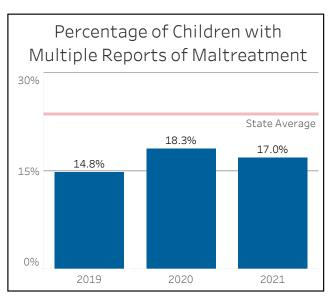
Hispanic: 3% Rate of Maltreatment: 4.1 Re-entry Rate: 0.0%

White: 94% Placement Rate: 4.0 Report Recurrence Rate: 17.0%

First and foremost, keep children safe.

This profile includes key indicators that measure how well communities are doing in ensuring the safety, permanency, stability and equity of children and youth who experience maltreatment. The measures are important but they don't tell the whole story. Youth with lived experience have spoken: Ohio must systematically capture youth experiences from their own perspective to measure performance.

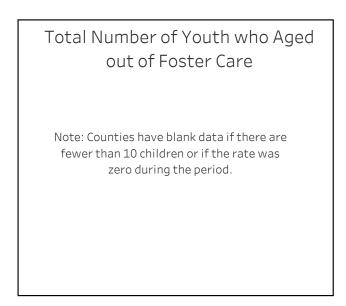


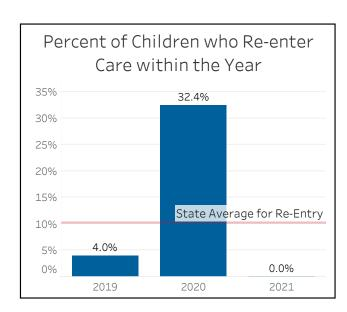


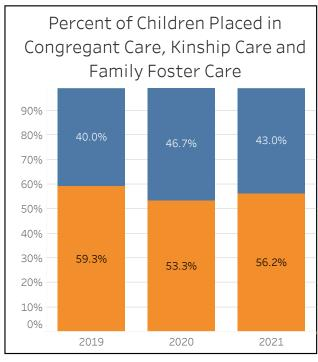
Columbiana County

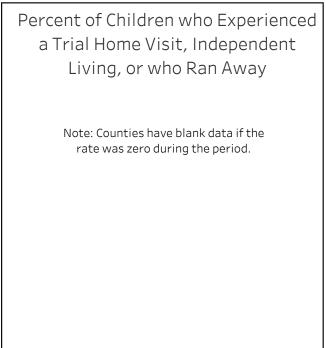
Every child deserves to be listened to.

Youth who have been in foster care said the most effective performance measures should be captured from youth themselves. Ask them: Do you feel safe in your placement? How would you rate your relationship with your caseworker? Are you aware of the Foster Youth Bill of Rights? Responses to these questions should be measured at the county-level and included alongside other measures when evaluating the impact of reforms.









Placement Category

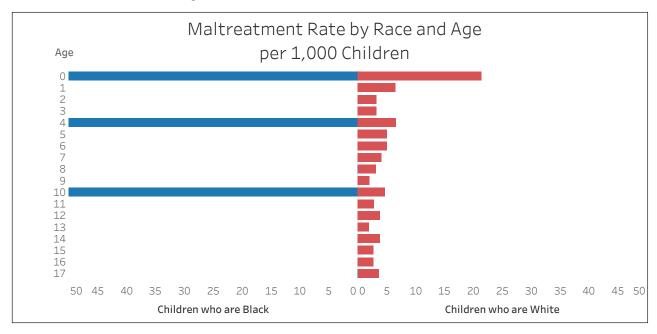
Kinship Care
Congregate Care
Family Foster Care

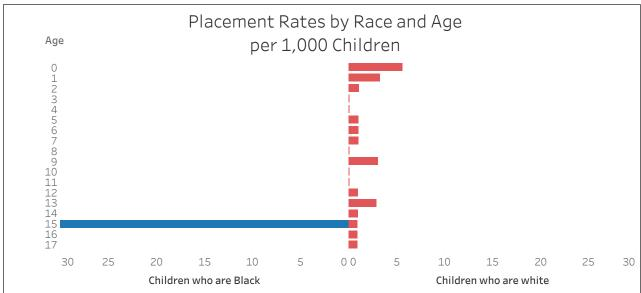
Placement Type

Columbiana County

Racial equity must remain central.

Rates of maltreatment and placement by age and race show disparities among children who are Black and white. Reforms must address racial equity and be evaluated for different demographics. Not only race and ethnicity, but age, sexuality, gender, and disabilities are all characteristics that are important to recognize and drill into. Racial disparity measures indicate there is an opportunity to address racial biases through initiatives like reflective consultation.









Coshocton County

Are child welfare reforms having an impact? Read the full report to learn more about performance measures and hear perspectives from youth with lived experience in foster care.

https://cdfohio.org/policy/resources/kids-count/kids-count-databooks/

Child Population: 8,735

Children in Care: 88

Maltreatment Recurrence Rate: 5.5%

Black: 1%

Hispanic: 2%

Rate of Maltreatment: 7.3

Re-entry Rate: 9.5%

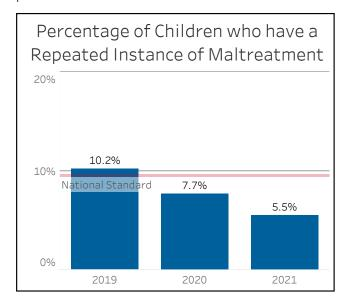
White: 95%

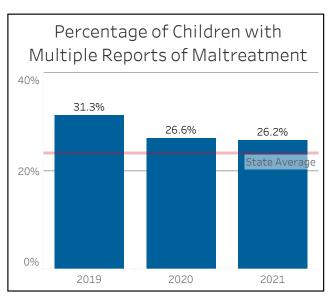
Placement Rate: 10.1

Report Recurrence Rate: 26.2%

First and foremost, keep children safe.

This profile includes key indicators that measure how well communities are doing in ensuring the safety, permanency, stability and equity of children and youth who experience maltreatment. The measures are important but they don't tell the whole story. Youth with lived experience have spoken: Ohio must systematically capture youth experiences from their own perspective to measure performance.

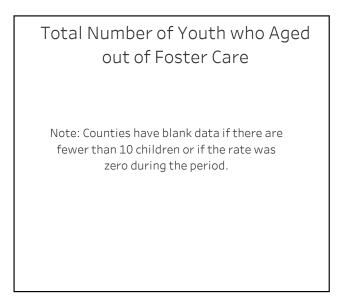


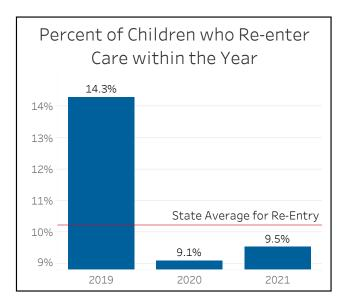


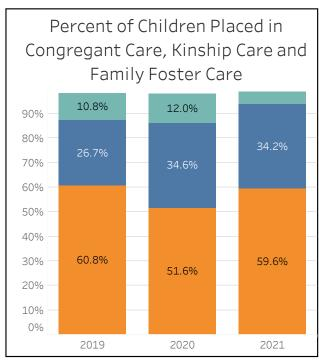
Coshocton County

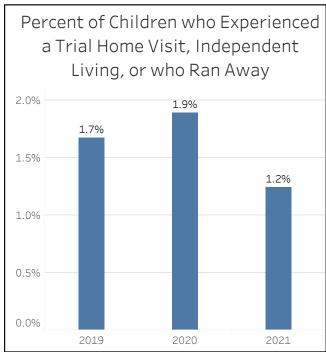
Every child deserves to be listened to.

Youth who have been in foster care said the most effective performance measures should be captured from youth themselves. Ask them: Do you feel safe in your placement? How would you rate your relationship with your caseworker? Are you aware of the Foster Youth Bill of Rights? Responses to these questions should be measured at the county-level and included alongside other measures when evaluating the impact of reforms.









Placement Category

■ Kinship Care

■ Congregate Care

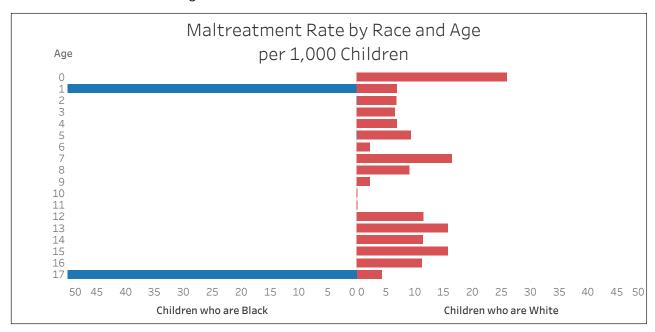
■ Family Foster Care

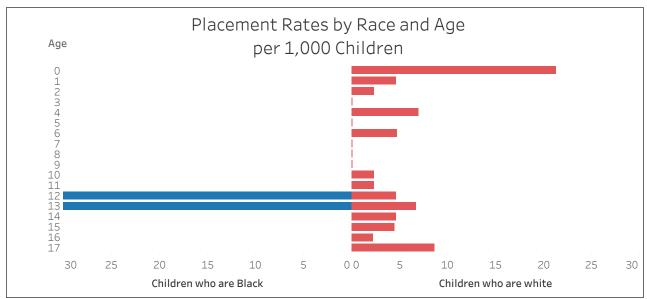
Placement Type
■ Independent Living

Coshocton County

Racial equity must remain central.

Rates of maltreatment and placement by age and race show disparities among children who are Black and white. Reforms must address racial equity and be evaluated for different demographics. Not only race and ethnicity, but age, sexuality, gender, and disabilities are all characteristics that are important to recognize and drill into. Racial disparity measures indicate there is an opportunity to address racial biases through initiatives like reflective consultation.









Crawford County

Are child welfare reforms having an impact? Read the full report to learn more about performance measures and hear perspectives from youth with lived experience in foster care.

https://cdfohio.org/policy/resources/kids-count/kids-count-databooks/

Child Population: 8,974

Children in Care: 104

Maltreatment Recurrence Rate: 0.0%

Black: 1%

Hispanic: 3% Rate of Maltreatment: 8.4

Re-entry Rate: 17.1%

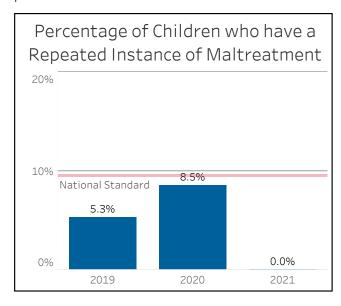
White: 94%

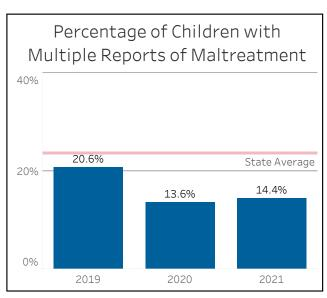
Placement Rate: 11.6

Report Recurrence Rate: 14.4%

First and foremost, keep children safe.

This profile includes key indicators that measure how well communities are doing in ensuring the safety, permanency, stability and equity of children and youth who experience maltreatment. The measures are important but they don't tell the whole story. Youth with lived experience have spoken: Ohio must systematically capture youth experiences from their own perspective to measure performance.

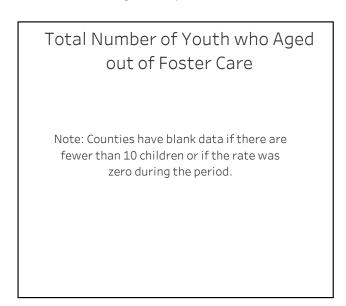


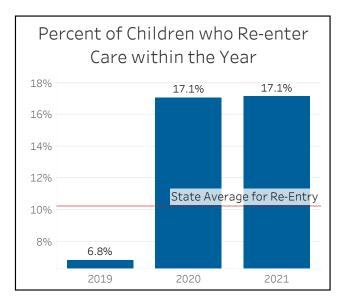


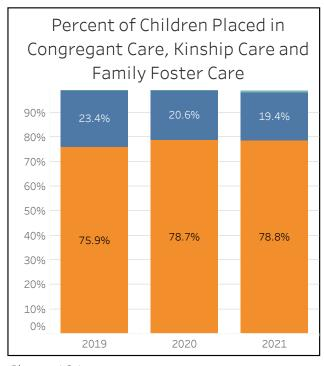
Crawford County

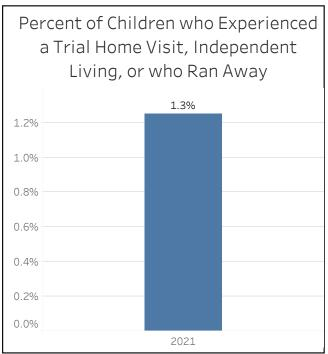
Every child deserves to be listened to.

Youth who have been in foster care said the most effective performance measures should be captured from youth themselves. Ask them: Do you feel safe in your placement? How would you rate your relationship with your caseworker? Are you aware of the Foster Youth Bill of Rights? Responses to these questions should be measured at the county-level and included alongside other measures when evaluating the impact of reforms.







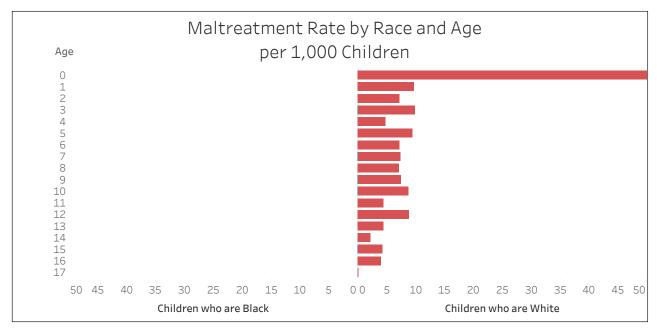


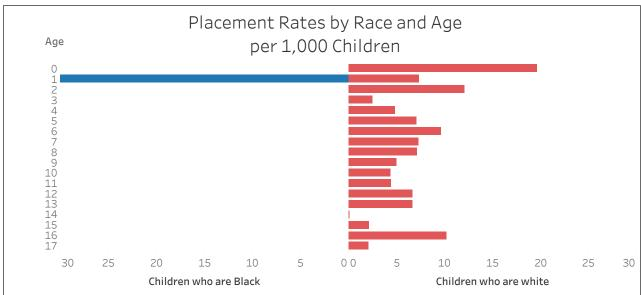
Placement Type
■ Independent Living

Crawford County

Racial equity must remain central.

Rates of maltreatment and placement by age and race show disparities among children who are Black and white. Reforms must address racial equity and be evaluated for different demographics. Not only race and ethnicity, but age, sexuality, gender, and disabilities are all characteristics that are important to recognize and drill into. Racial disparity measures indicate there is an opportunity to address racial biases through initiatives like reflective consultation.









Cuyahoga County

Are child welfare reforms having an impact? Read the full report to learn more about performance measures and hear perspectives from youth with lived experience in foster care.

https://cdfohio.org/policy/resources/kids-count/kids-count-databooks/

Child Population: 254,117 Children in Care: 4,162 Maltreatment Recurrence Rate: 9.7%

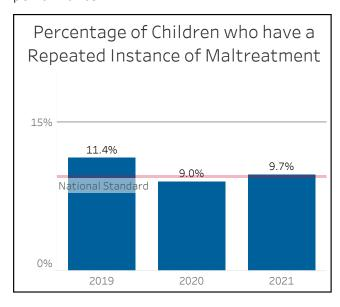
Black:37%

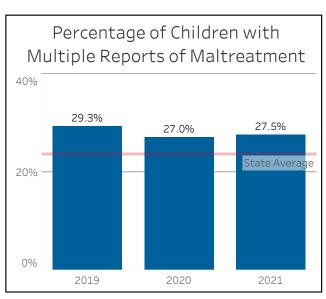
Hispanic: 9% Rate of Maltreatment: 10.0 Re-entry Rate: 10.1%

White: 54% Placement Rate: 16.4 Report Recurrence Rate: 27.5%

First and foremost, keep children safe.

This profile includes key indicators that measure how well communities are doing in ensuring the safety, permanency, stability and equity of children and youth who experience maltreatment. The measures are important but they don't tell the whole story. Youth with lived experience have spoken: Ohio must systematically capture youth experiences from their own perspective to measure performance.

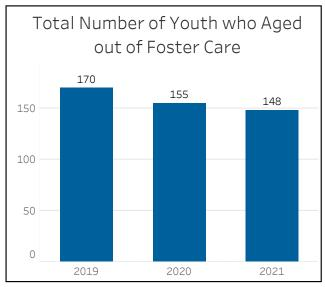


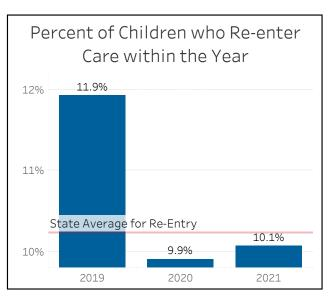


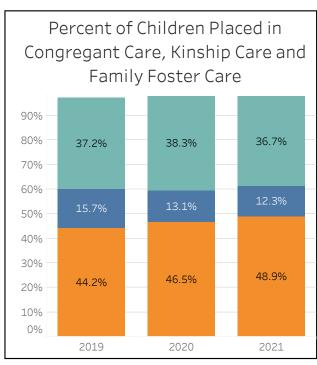
Cuyahoga County

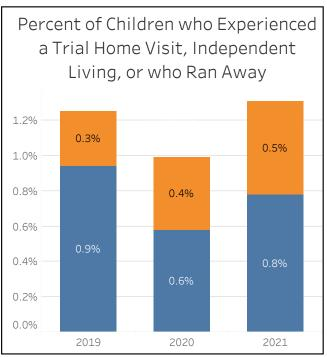
Every child deserves to be listened to.

Youth who have been in foster care said the most effective performance measures should be captured from youth themselves. Ask them: Do you feel safe in your placement? How would you rate your relationship with your caseworker? Are you aware of the Foster Youth Bill of Rights? Responses to these questions should be measured at the county-level and included alongside other measures when evaluating the impact of reforms.









Placement Category

■ Kinship Care

■ Congregate Care

■ Family Foster Care

Page 2 of 3

Placement Type

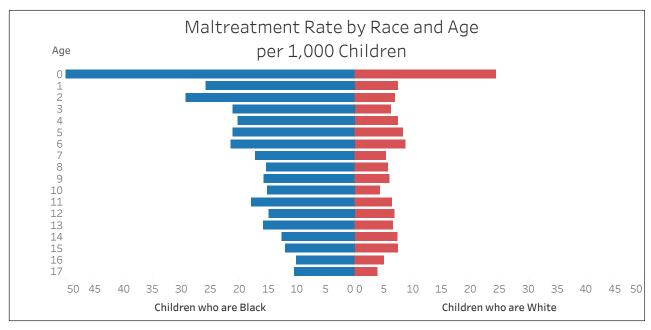
Children who run away

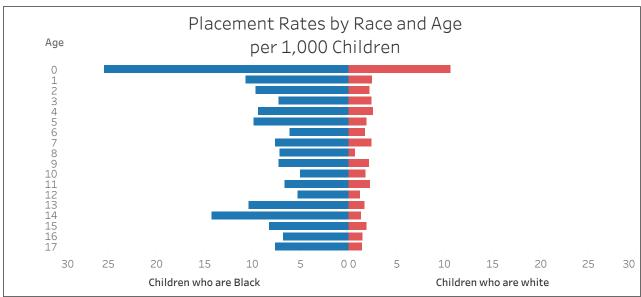
Independent Living

Cuyahoga County

Racial equity must remain central.

Rates of maltreatment and placement by age and race show disparities among children who are Black and white. Reforms must address racial equity and be evaluated for different demographics. Not only race and ethnicity, but age, sexuality, gender, and disabilities are all characteristics that are important to recognize and drill into. Racial disparity measures indicate there is an opportunity to address racial biases through initiatives like reflective consultation.







IN CHILD WELFARE

Darke County

Are child welfare reforms having an impact? Read the full report to learn more about performance measures and hear perspectives from youth with lived experience in foster care.

https://cdfohio.org/policy/resources/kids-count/kids-count-databooks/

Child Population: 12,079 Children in Care: 46 Maltreatment Recurrence Rate: 5.3%

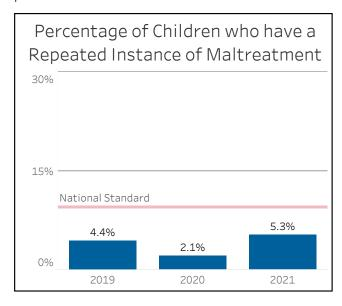
Black: 1%

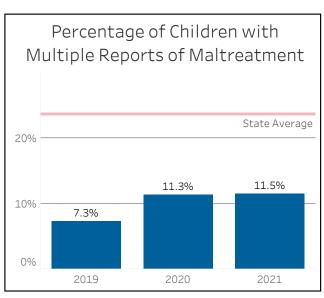
Hispanic: 3% Rate of Maltreatment: 2.7 Re-entry Rate: 0.0%

White: 96% Placement Rate: 3.8 Report Recurrence Rate: 11.5%

First and foremost, keep children safe.

This profile includes key indicators that measure how well communities are doing in ensuring the safety, permanency, stability and equity of children and youth who experience maltreatment. The measures are important but they don't tell the whole story. Youth with lived experience have spoken: Ohio must systematically capture youth experiences from their own perspective to measure performance.

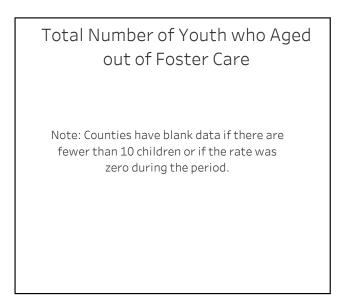


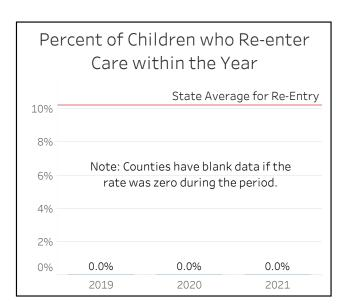


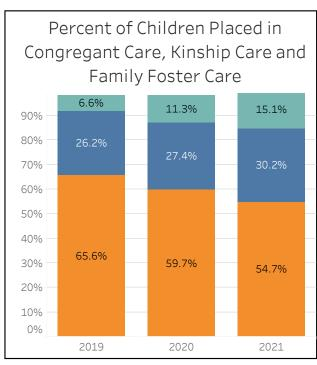
Darke County

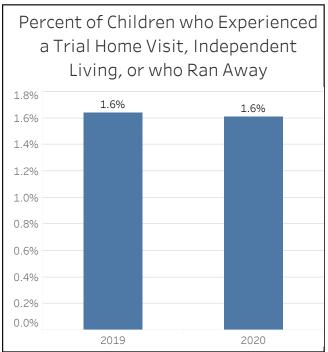
Every child deserves to be listened to.

Youth who have been in foster care said the most effective performance measures should be captured from youth themselves. Ask them: Do you feel safe in your placement? How would you rate your relationship with your caseworker? Are you aware of the Foster Youth Bill of Rights? Responses to these questions should be measured at the county-level and included alongside other measures when evaluating the impact of reforms.









Placement Category

■ Kinship Care

■ Congregate Care

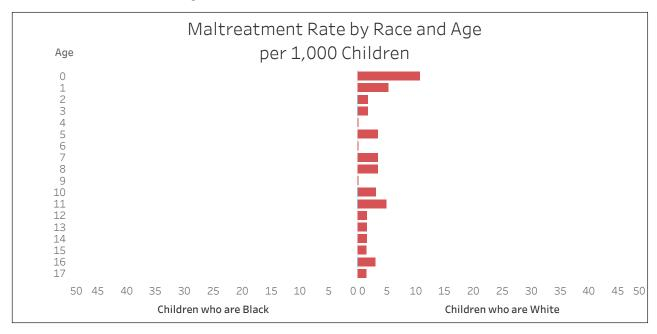
■ Family Foster Care

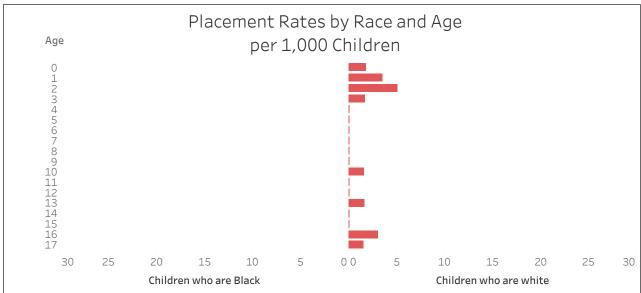
Placement Type
■ Independent Living

Darke County

Racial equity must remain central.

Rates of maltreatment and placement by age and race show disparities among children who are Black and white. Reforms must address racial equity and be evaluated for different demographics. Not only race and ethnicity, but age, sexuality, gender, and disabilities are all characteristics that are important to recognize and drill into. Racial disparity measures indicate there is an opportunity to address racial biases through initiatives like reflective consultation.







IN CHILD WELFARE

Defiance County

Are child welfare reforms having an impact? Read the full report to learn more about performance measures and hear perspectives from youth with lived experience in foster care.

https://cdfohio.org/policy/resources/kids-count/kids-count-databooks/

Child Population: 8,640

Children in Care: 35

Maltreatment Recurrence Rate: 6.0%

Black: 3%

Re-entry Rate: 0.0%

Hispanic: 15%

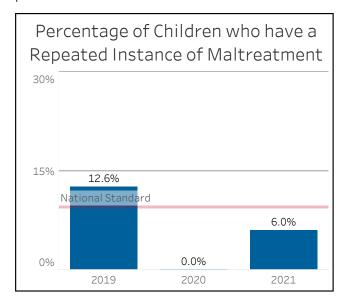
White: 93%

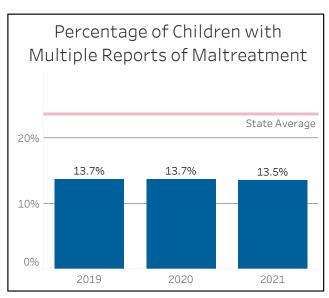
Rate of Maltreatment: 6.1

Placement Rate: 4.1 Report Recurrence Rate: 13.5%

First and foremost, keep children safe.

This profile includes key indicators that measure how well communities are doing in ensuring the safety, permanency, stability and equity of children and youth who experience maltreatment. The measures are important but they don't tell the whole story. Youth with lived experience have spoken: Ohio must systematically capture youth experiences from their own perspective to measure performance.

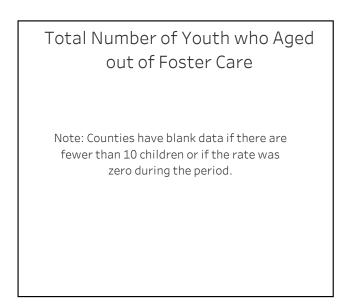


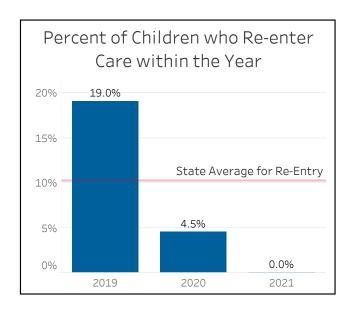


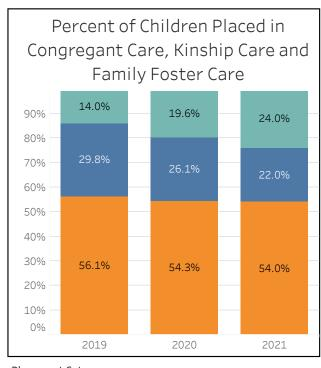
Defiance County

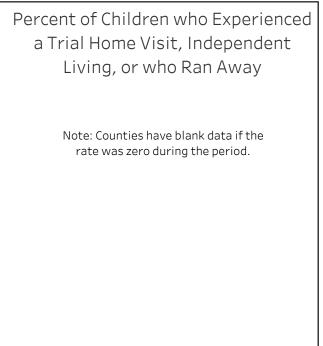
Every child deserves to be listened to.

Youth who have been in foster care said the most effective performance measures should be captured from youth themselves. Ask them: Do you feel safe in your placement? How would you rate your relationship with your caseworker? Are you aware of the Foster Youth Bill of Rights? Responses to these questions should be measured at the county-level and included alongside other measures when evaluating the impact of reforms.









Placement Category

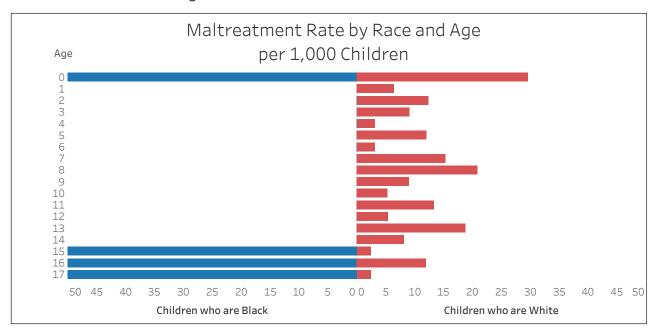
Kinship Care
Congregate Care
Family Foster Care

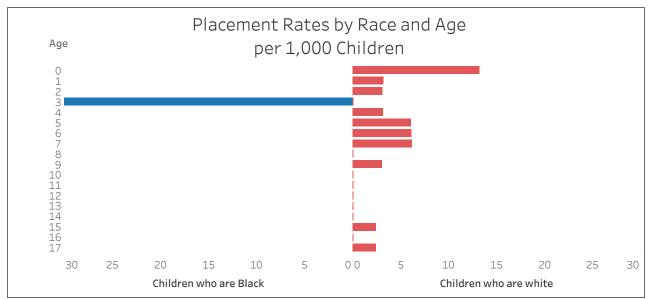
Placement Type

Defiance County

Racial equity must remain central.

Rates of maltreatment and placement by age and race show disparities among children who are Black and white. Reforms must address racial equity and be evaluated for different demographics. Not only race and ethnicity, but age, sexuality, gender, and disabilities are all characteristics that are important to recognize and drill into. Racial disparity measures indicate there is an opportunity to address racial biases through initiatives like reflective consultation.









Delaware County

Are child welfare reforms having an impact? Read the full report to learn more about performance measures and hear perspectives from youth with lived experience in foster care.

https://cdfohio.org/policy/resources/kids-count/kids-count-databooks/

Child Population: **54,156** Children in Care: 69 Maltreatment Recurrence Rate: 9.3%

Black: 4%

White: 83%

Hispanic: 4%

Rate of Maltreatment: 1.4

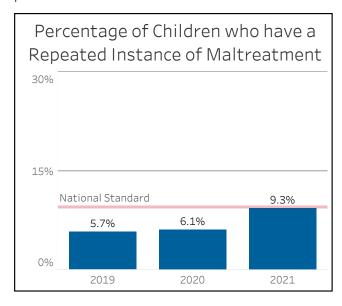
Placement Rate: 1.3

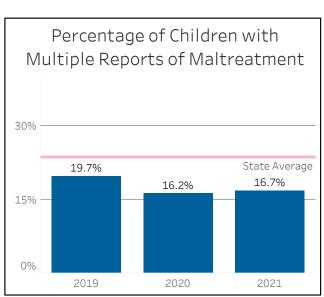
Re-entry Rate: 12.0%

Report Recurrence Rate: 16.7%

First and foremost, keep children safe.

This profile includes key indicators that measure how well communities are doing in ensuring the safety, permanency, stability and equity of children and youth who experience maltreatment. The measures are important but they don't tell the whole story. Youth with lived experience have spoken: Ohio must systematically capture youth experiences from their own perspective to measure performance.

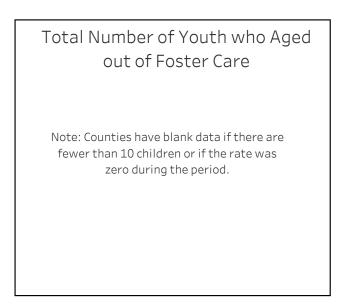


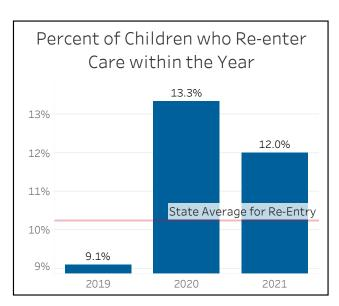


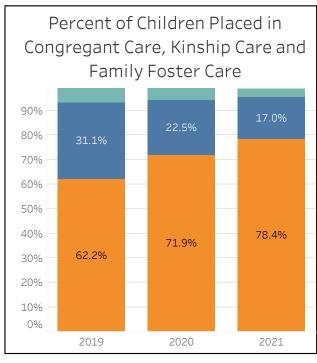
Delaware County

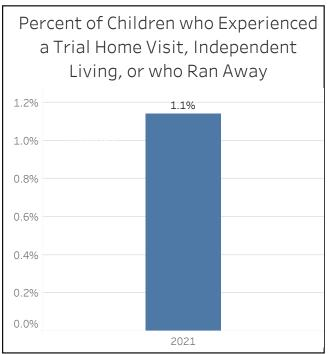
Every child deserves to be listened to.

Youth who have been in foster care said the most effective performance measures should be captured from youth themselves. Ask them: Do you feel safe in your placement? How would you rate your relationship with your caseworker? Are you aware of the Foster Youth Bill of Rights? Responses to these questions should be measured at the county-level and included alongside other measures when evaluating the impact of reforms.







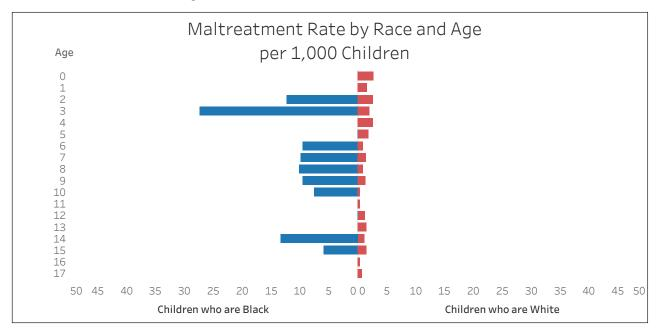


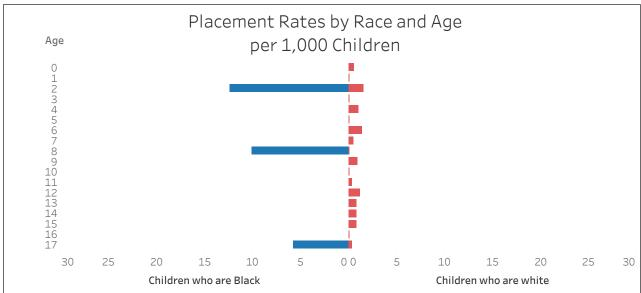
Placement Type
■ Independent Living

Delaware County

Racial equity must remain central.

Rates of maltreatment and placement by age and race show disparities among children who are Black and white. Reforms must address racial equity and be evaluated for different demographics. Not only race and ethnicity, but age, sexuality, gender, and disabilities are all characteristics that are important to recognize and drill into. Racial disparity measures indicate there is an opportunity to address racial biases through initiatives like reflective consultation.







IN CHILD WELFARE

Erie County

Are child welfare reforms having an impact? Read the full report to learn more about performance measures and hear perspectives from youth with lived experience in foster care.

https://cdfohio.org/policy/resources/kids-count/kids-count-databooks/

Child Population: 14,984 Children in Care: 109 Maltreatment Recurrence Rate: 3.4%

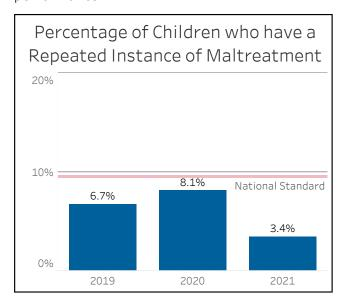
Black:12%

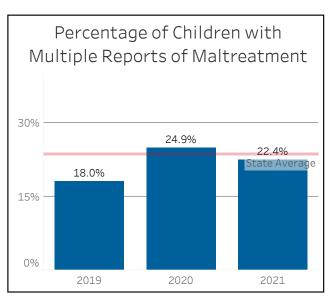
Hispanic: 7% Rate of Maltreatment: 7.1 Re-entry Rate: 10.8%

White: 78% Placement Rate: 7.3 Report Recurrence Rate: 22.4%

First and foremost, keep children safe.

This profile includes key indicators that measure how well communities are doing in ensuring the safety, permanency, stability and equity of children and youth who experience maltreatment. The measures are important but they don't tell the whole story. Youth with lived experience have spoken: Ohio must systematically capture youth experiences from their own perspective to measure performance.

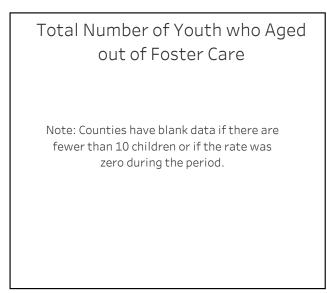


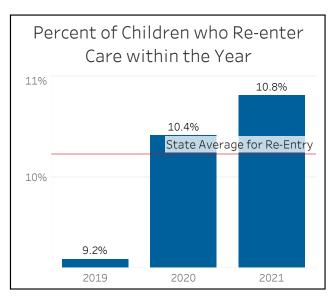


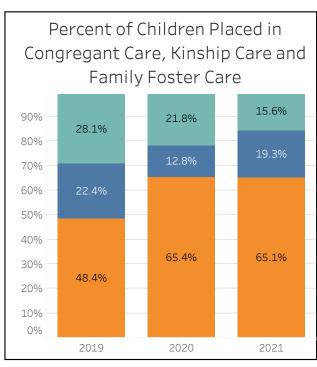
Erie County

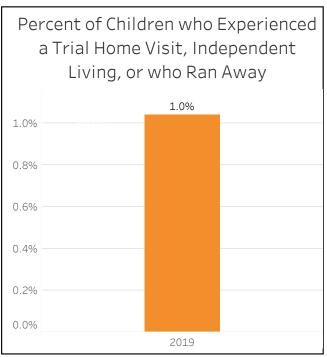
Every child deserves to be listened to.

Youth who have been in foster care said the most effective performance measures should be captured from youth themselves. Ask them: Do you feel safe in your placement? How would you rate your relationship with your caseworker? Are you aware of the Foster Youth Bill of Rights? Responses to these questions should be measured at the county-level and included alongside other measures when evaluating the impact of reforms.









Placement Category

■ Kinship Care

■ Congregate Care

■ Family Foster Care

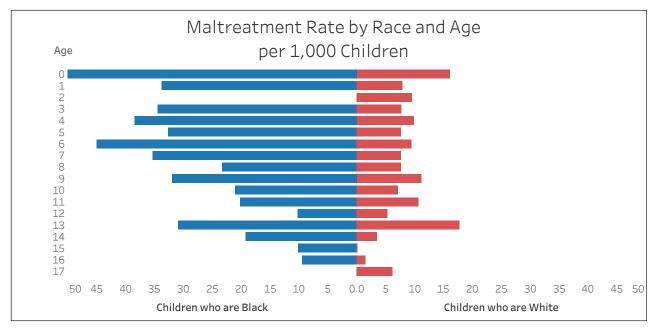
Placement Type

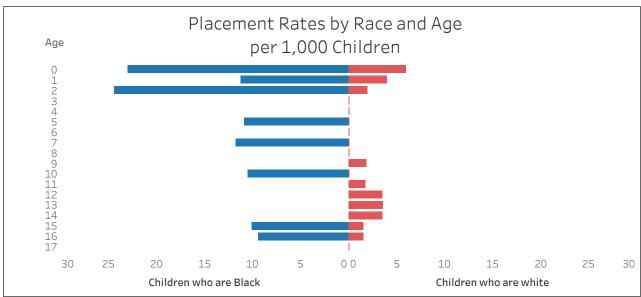
Children who run away

Erie County

Racial equity must remain central.

Rates of maltreatment and placement by age and race show disparities among children who are Black and white. Reforms must address racial equity and be evaluated for different demographics. Not only race and ethnicity, but age, sexuality, gender, and disabilities are all characteristics that are important to recognize and drill into. Racial disparity measures indicate there is an opportunity to address racial biases through initiatives like reflective consultation.







IN CHILD WELFARE

Fairfield County

Are child welfare reforms having an impact? Read the full report to learn more about performance measures and hear perspectives from youth with lived experience in foster care.

https://cdfohio.org/policy/resources/kids-count/kids-count-databooks/

Child Population: 37,649 Children in Care: 237 Maltreatment Recurrence Rate: 9.6%

Black:11%

White: 82%

Rate of Maltreatment: 1.8

Re-entry Rate: 7.0%

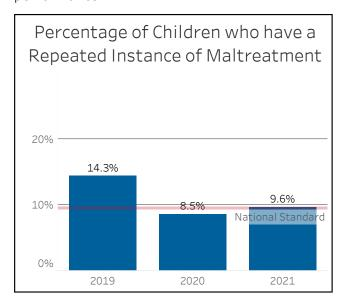
Hispanic: 4%

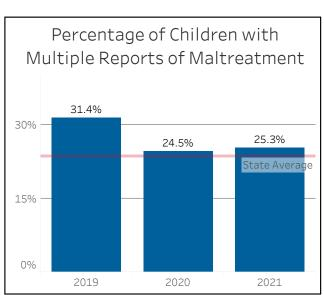
Placement Rate: 6.3

Report Recurrence Rate: 25.3%

First and foremost, keep children safe.

This profile includes key indicators that measure how well communities are doing in ensuring the safety, permanency, stability and equity of children and youth who experience maltreatment. The measures are important but they don't tell the whole story. Youth with lived experience have spoken: Ohio must systematically capture youth experiences from their own perspective to measure performance.

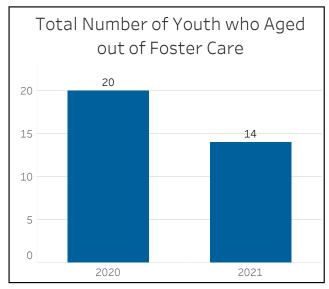


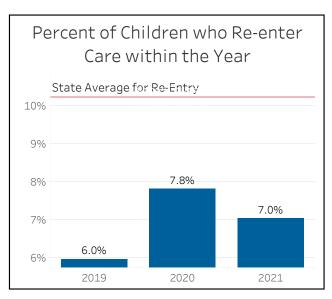


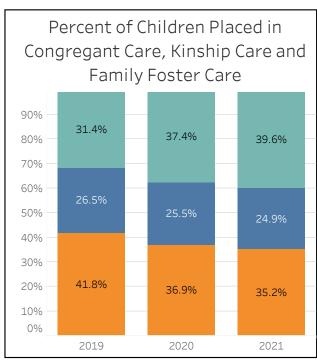
Fairfield County

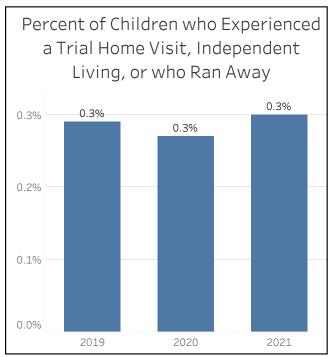
Every child deserves to be listened to.

Youth who have been in foster care said the most effective performance measures should be captured from youth themselves. Ask them: Do you feel safe in your placement? How would you rate your relationship with your caseworker? Are you aware of the Foster Youth Bill of Rights? Responses to these questions should be measured at the county-level and included alongside other measures when evaluating the impact of reforms.









Placement Category

■ Kinship Care

■ Congregate Care

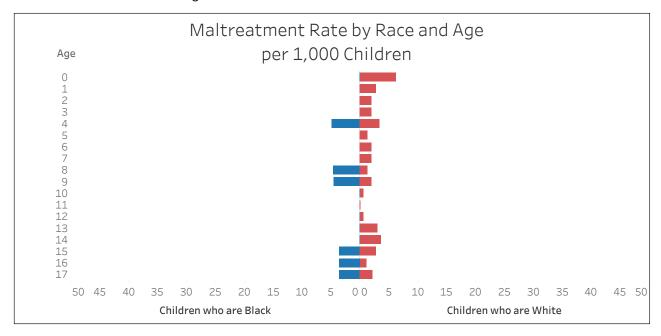
■ Family Foster Care

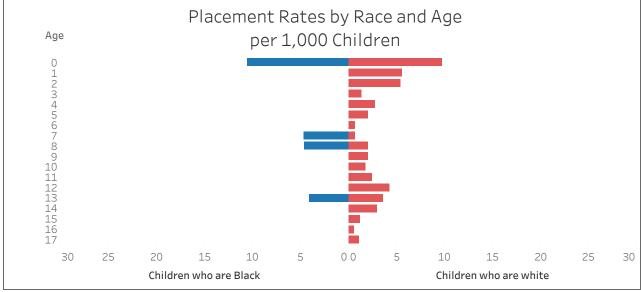
Placement Type
■ Independent Living

Fairfield County

Racial equity must remain central.

Rates of maltreatment and placement by age and race show disparities among children who are Black and white. Reforms must address racial equity and be evaluated for different demographics. Not only race and ethnicity, but age, sexuality, gender, and disabilities are all characteristics that are important to recognize and drill into. Racial disparity measures indicate there is an opportunity to address racial biases through initiatives like reflective consultation.









Fayette County

Are child welfare reforms having an impact? Read the full report to learn more about performance measures and hear perspectives from youth with lived experience in foster care.

https://cdfohio.org/policy/resources/kids-count/kids-count-databooks/

Child Population: 6,664

Children in Care: 133

Maltreatment Recurrence Rate: 20,2%

Black: 2%

Hispanic: 4%

Rate of Maltreatment: 9.0

Re-entry Rate: 16.7%

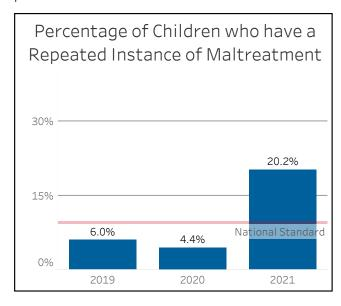
White: **91%**

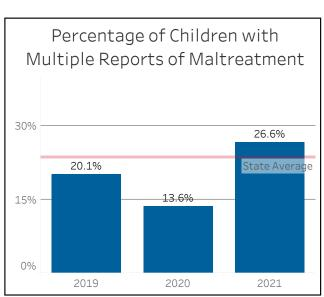
Placement Rate: 20.0

Report Recurrence Rate: 26.6%

First and foremost, keep children safe.

This profile includes key indicators that measure how well communities are doing in ensuring the safety, permanency, stability and equity of children and youth who experience maltreatment. The measures are important but they don't tell the whole story. Youth with lived experience have spoken: Ohio must systematically capture youth experiences from their own perspective to measure performance.

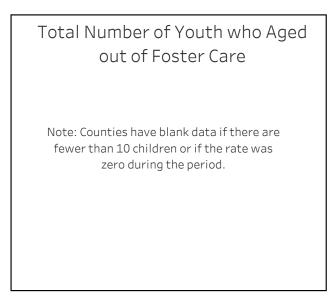


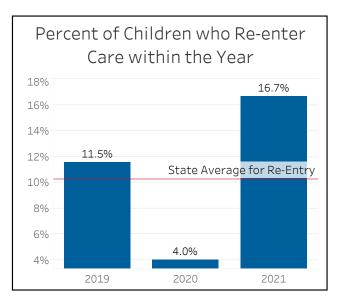


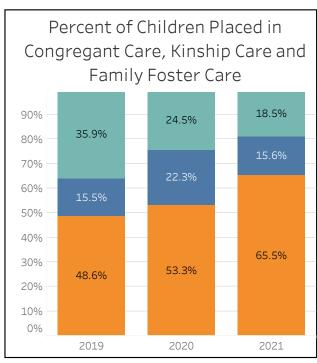
Fayette County

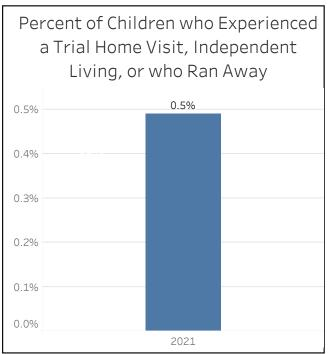
Every child deserves to be listened to.

Youth who have been in foster care said the most effective performance measures should be captured from youth themselves. Ask them: Do you feel safe in your placement? How would you rate your relationship with your caseworker? Are you aware of the Foster Youth Bill of Rights? Responses to these questions should be measured at the county-level and included alongside other measures when evaluating the impact of reforms.







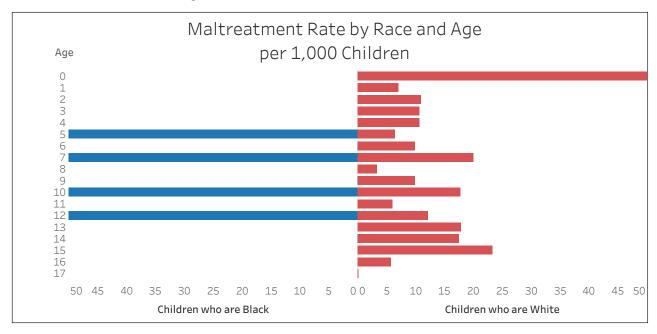


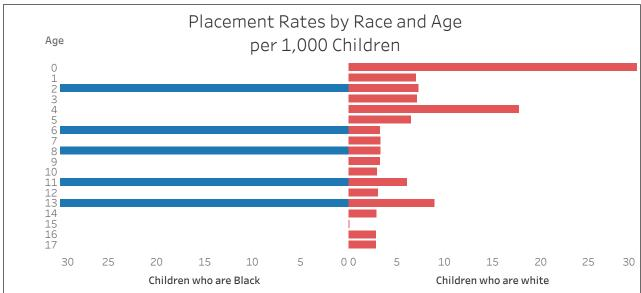
Placement Type
■ Independent Living

Fayette County

Racial equity must remain central.

Rates of maltreatment and placement by age and race show disparities among children who are Black and white. Reforms must address racial equity and be evaluated for different demographics. Not only race and ethnicity, but age, sexuality, gender, and disabilities are all characteristics that are important to recognize and drill into. Racial disparity measures indicate there is an opportunity to address racial biases through initiatives like reflective consultation.









Franklin County

Are child welfare reforms having an impact? Read the full report to learn more about performance measures and hear perspectives from youth with lived experience in foster care.

https://cdfohio.org/policy/resources/kids-count/kids-count-databooks/

Child Population: 305,407 Children in Care: 3,617 Maltreatment Recurrence Rate: 9.3%

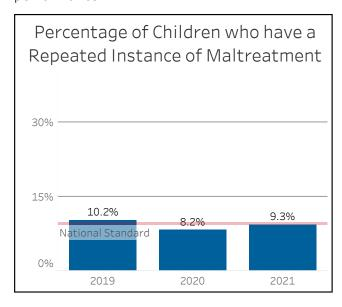
Black:29%

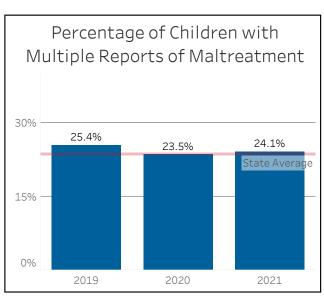
Hispanic: 9% Rate of Maltreatment: 4.9 Re-entry Rate: 10.5%

White: 58% Placement Rate: 11.8 Report Recurrence Rate: 24.1%

First and foremost, keep children safe.

This profile includes key indicators that measure how well communities are doing in ensuring the safety, permanency, stability and equity of children and youth who experience maltreatment. The measures are important but they don't tell the whole story. Youth with lived experience have spoken: Ohio must systematically capture youth experiences from their own perspective to measure performance.

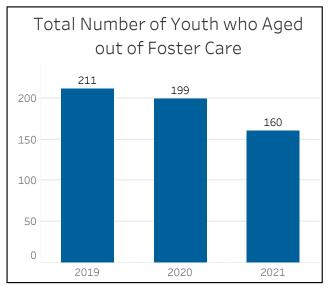


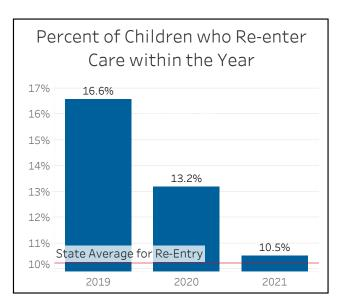


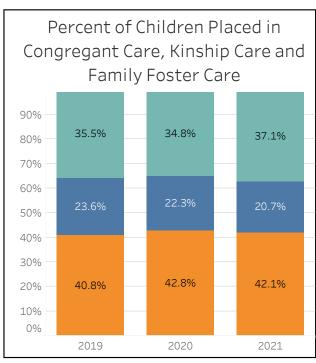
Franklin County

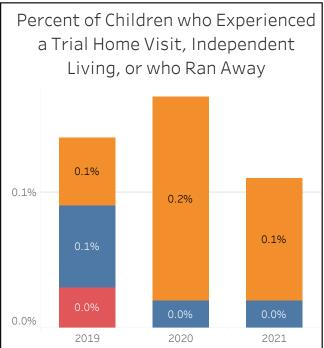
Every child deserves to be listened to.

Youth who have been in foster care said the most effective performance measures should be captured from youth themselves. Ask them: Do you feel safe in your placement? How would you rate your relationship with your caseworker? Are you aware of the Foster Youth Bill of Rights? Responses to these questions should be measured at the county-level and included alongside other measures when evaluating the impact of reforms.









Placement Category

■ Kinship Care

■ Congregate Care

■ Family Foster Care

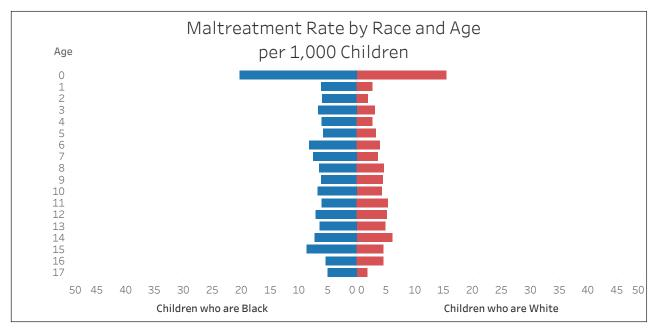
Placement Type
Children who run away
Independent Living
Trial Home Visit

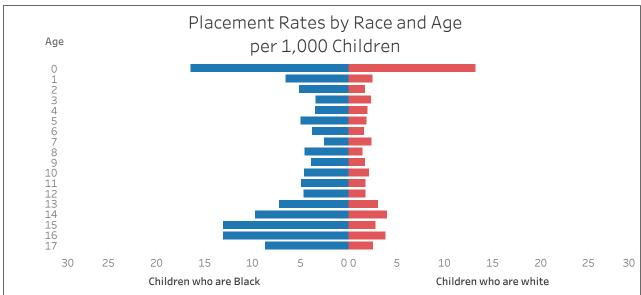
Page 2 of 3

Franklin County

Racial equity must remain central.

Rates of maltreatment and placement by age and race show disparities among children who are Black and white. Reforms must address racial equity and be evaluated for different demographics. Not only race and ethnicity, but age, sexuality, gender, and disabilities are all characteristics that are important to recognize and drill into. Racial disparity measures indicate there is an opportunity to address racial biases through initiatives like reflective consultation.









Fulton County

Are child welfare reforms having an impact? Read the full report to learn more about performance measures and hear perspectives from youth with lived experience in foster care.

https://cdfohio.org/policy/resources/kids-count/kids-count-databooks/

Child Population: 9,841

Children in Care: 24

Maltreatment Recurrence Rate: 19.0%

Black: 1%

Hispanic: 13%

Rate of Maltreatment: 5.0 Re-e

Re-entry Rate: 0.0%

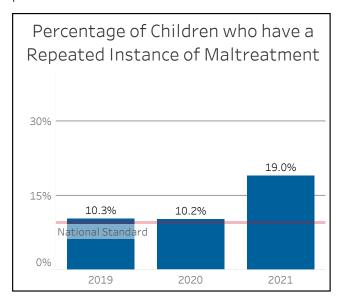
White: 95%

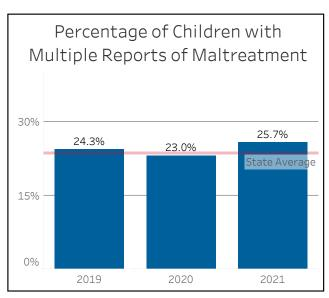
Placement Rate: 2.4

Report Recurrence Rate: 25.7%

First and foremost, keep children safe.

This profile includes key indicators that measure how well communities are doing in ensuring the safety, permanency, stability and equity of children and youth who experience maltreatment. The measures are important but they don't tell the whole story. Youth with lived experience have spoken: Ohio must systematically capture youth experiences from their own perspective to measure performance.




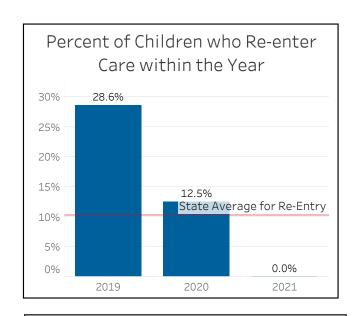


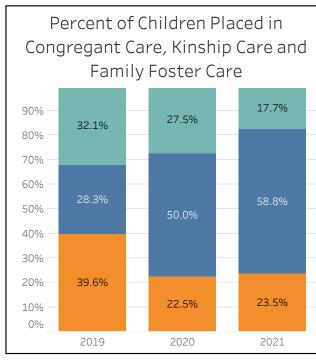
Fulton County

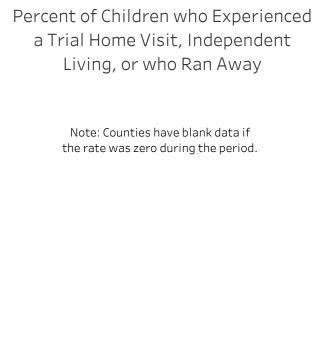
Every child deserves to be listened to.

Youth who have been in foster care said the most effective performance measures should be captured from youth themselves. Ask them: Do you feel safe in your placement? How would you rate your relationship with your caseworker? Are you aware of the Foster Youth Bill of Rights? Responses to these questions should be measured at the county-level and included alongside other measures when evaluating the impact of reforms.









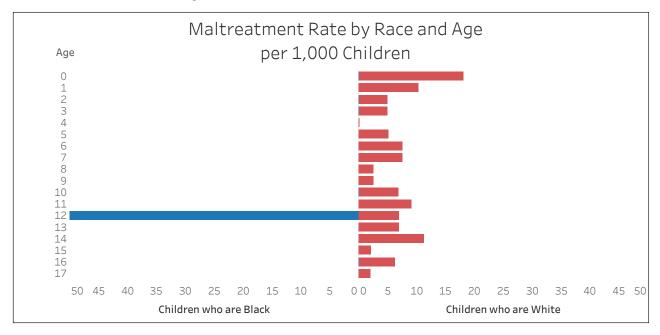
Placement Category

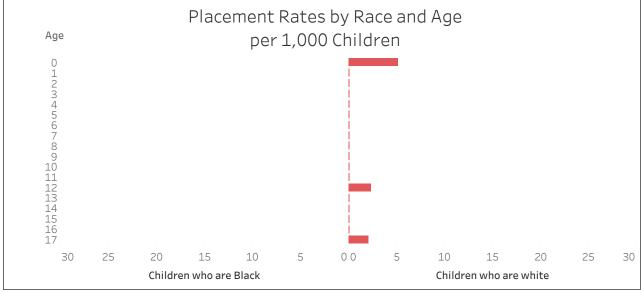
Kinship Care
Congregate Care
Family Foster Care

Fulton County

Racial equity must remain central.

Rates of maltreatment and placement by age and race show disparities among children who are Black and white. Reforms must address racial equity and be evaluated for different demographics. Not only race and ethnicity, but age, sexuality, gender, and disabilities are all characteristics that are important to recognize and drill into. Racial disparity measures indicate there is an opportunity to address racial biases through initiatives like reflective consultation.







IN CHILD WELFARE

Gallia County

Are child welfare reforms having an impact? Read the full report to learn more about performance measures and hear perspectives from youth with lived experience in foster care.

https://cdfohio.org/policy/resources/kids-count/kids-count-databooks/

Child Population: 6,810

Children in Care: 87

Maltreatment Recurrence Rate: 11.7%

Black: 3%

Hispanic: 2%

Rate of Maltreatment: 12.3 R

Re-entry Rate: 15.7%

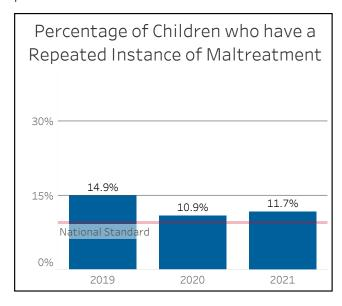
White: 92%

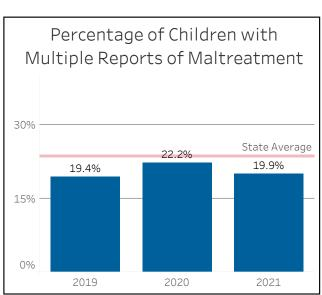
Placement Rate: 12.8

Report Recurrence Rate: 19.9%

First and foremost, keep children safe.

This profile includes key indicators that measure how well communities are doing in ensuring the safety, permanency, stability and equity of children and youth who experience maltreatment. The measures are important but they don't tell the whole story. Youth with lived experience have spoken: Ohio must systematically capture youth experiences from their own perspective to measure performance.

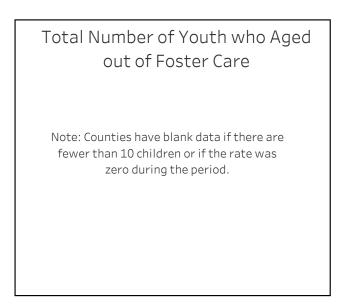


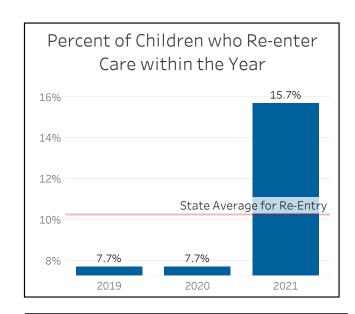


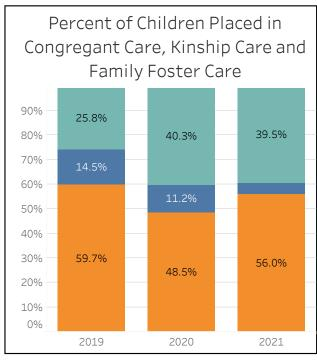


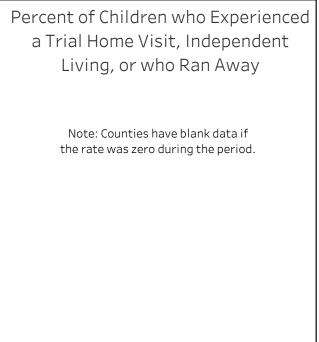
Every child deserves to be listened to.

Youth who have been in foster care said the most effective performance measures should be captured from youth themselves. Ask them: Do you feel safe in your placement? How would you rate your relationship with your caseworker? Are you aware of the Foster Youth Bill of Rights? Responses to these questions should be measured at the county-level and included alongside other measures when evaluating the impact of reforms.









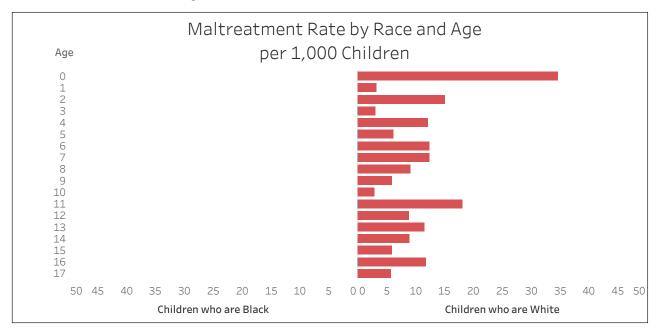
Placement Category

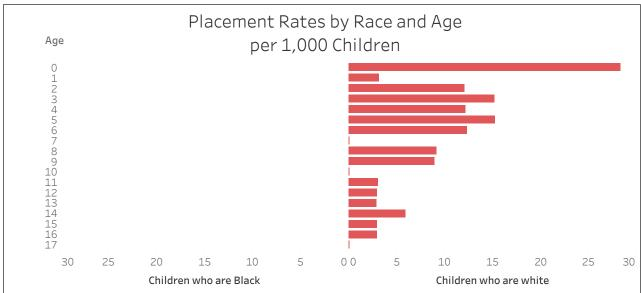
Kinship Care
Congregate Care
Family Foster Care

Gallia County

Racial equity must remain central.

Rates of maltreatment and placement by age and race show disparities among children who are Black and white. Reforms must address racial equity and be evaluated for different demographics. Not only race and ethnicity, but age, sexuality, gender, and disabilities are all characteristics that are important to recognize and drill into. Racial disparity measures indicate there is an opportunity to address racial biases through initiatives like reflective consultation.







IN CHILD WELFARE

Geauga County

Are child welfare reforms having an impact? Read the full report to learn more about performance measures and hear perspectives from youth with lived experience in foster care.

https://cdfohio.org/policy/resources/kids-count/kids-count-databooks/

Child Population: 21,107 Children in Care: 71 Maltreatment Recurrence Rate: 4.3%

Black: 1%

White: 96%

Hispanic: 2% Rate of Maltreatment: 2.2

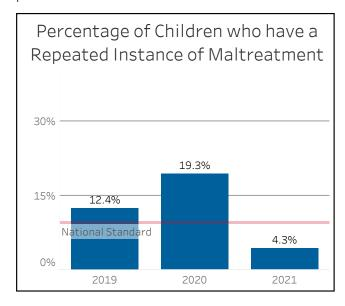
Placement Rate: 3.4

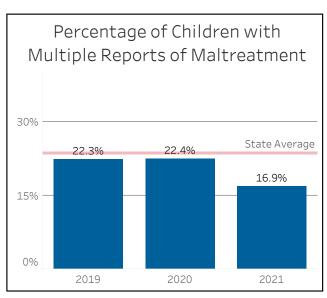
Re-entry Rate: 8.7%

Report Recurrence Rate: 16.9%

First and foremost, keep children safe.

This profile includes key indicators that measure how well communities are doing in ensuring the safety, permanency, stability and equity of children and youth who experience maltreatment. The measures are important but they don't tell the whole story. Youth with lived experience have spoken: Ohio must systematically capture youth experiences from their own perspective to measure performance.

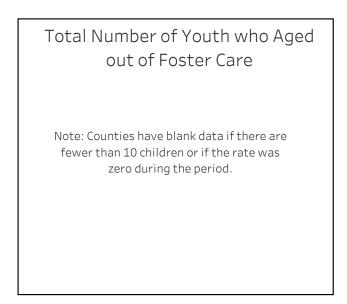


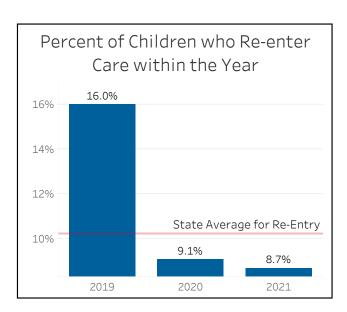


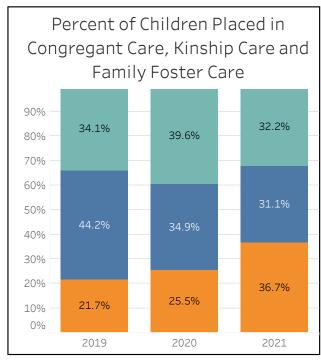
Geauga County

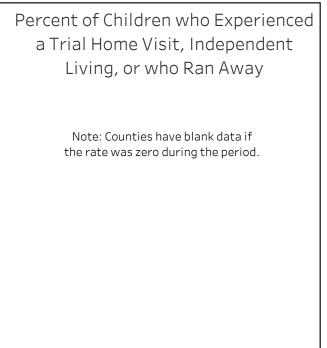
Every child deserves to be listened to.

Youth who have been in foster care said the most effective performance measures should be captured from youth themselves. Ask them: Do you feel safe in your placement? How would you rate your relationship with your caseworker? Are you aware of the Foster Youth Bill of Rights? Responses to these questions should be measured at the county-level and included alongside other measures when evaluating the impact of reforms.









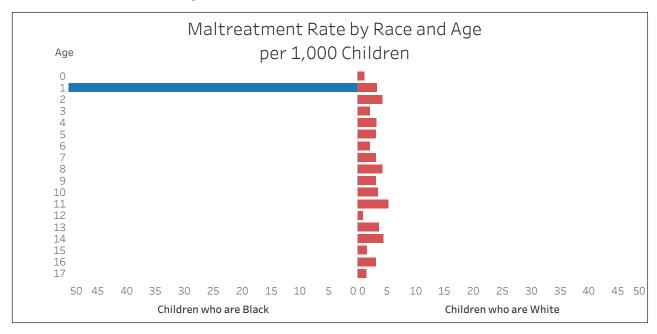
Placement Category

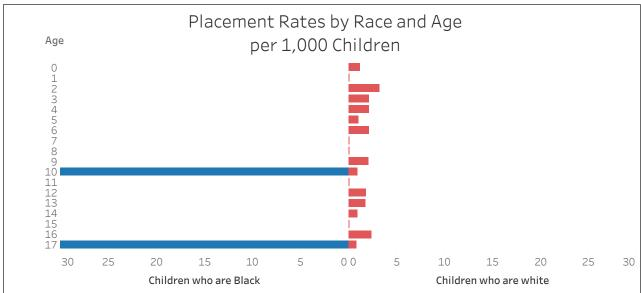
Kinship Care
Congregate Care
Family Foster Care

Geauga County

Racial equity must remain central.

Rates of maltreatment and placement by age and race show disparities among children who are Black and white. Reforms must address racial equity and be evaluated for different demographics. Not only race and ethnicity, but age, sexuality, gender, and disabilities are all characteristics that are important to recognize and drill into. Racial disparity measures indicate there is an opportunity to address racial biases through initiatives like reflective consultation.







IN CHILD WELFARE

Greene County

Are child welfare reforms having an impact? Read the full report to learn more about performance measures and hear perspectives from youth with lived experience in foster care.

https://cdfohio.org/policy/resources/kids-count/kids-count-databooks/

Child Population: 34,754 Children in Care: 176 Maltreatment Recurrence Rate: 10.8%

Black: 9%

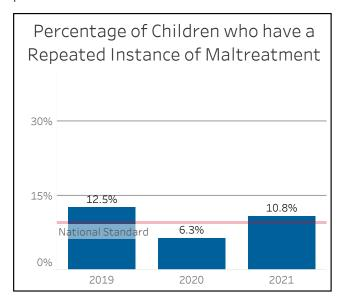
Hispanic: 4%

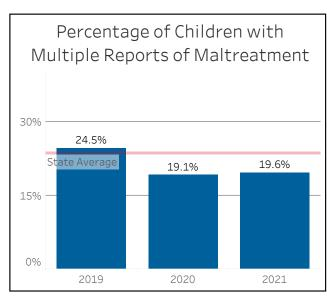
Rate of Maltreatment: 6.5 Re-entry Rate: 5.1%

White: **81%** Placement Rate: 5.1 Report Recurrence Rate: 19.6%

First and foremost, keep children safe.

This profile includes key indicators that measure how well communities are doing in ensuring the safety, permanency, stability and equity of children and youth who experience maltreatment. The measures are important but they don't tell the whole story. Youth with lived experience have spoken: Ohio must systematically capture youth experiences from their own perspective to measure performance.

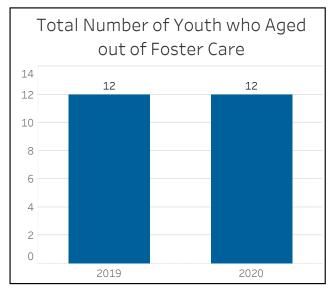


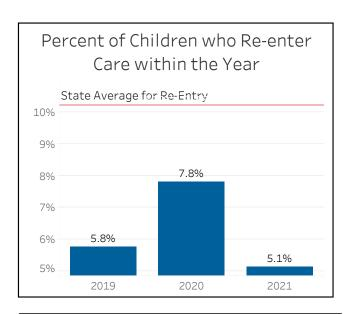


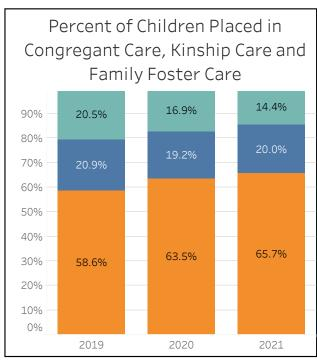
Greene County

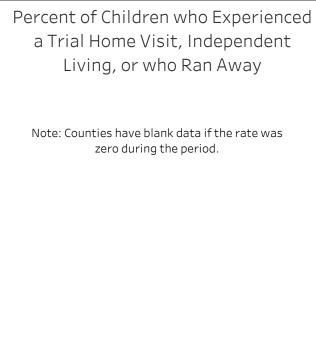
Every child deserves to be listened to.

Youth who have been in foster care said the most effective performance measures should be captured from youth themselves. Ask them: Do you feel safe in your placement? How would you rate your relationship with your caseworker? Are you aware of the Foster Youth Bill of Rights? Responses to these questions should be measured at the county-level and included alongside other measures when evaluating the impact of reforms.









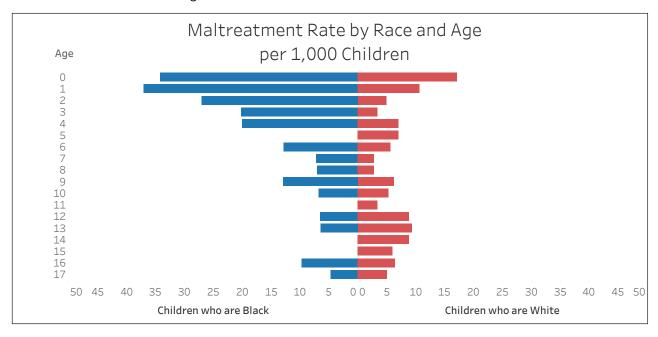
Placement Category

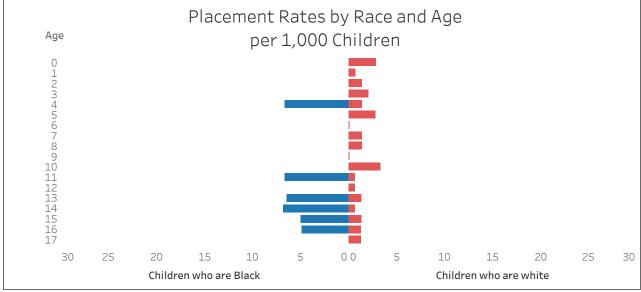
Kinship Care
Congregate Care
Family Foster Care

Greene County

Racial equity must remain central.

Rates of maltreatment and placement by age and race show disparities among children who are Black and white. Reforms must address racial equity and be evaluated for different demographics. Not only race and ethnicity, but age, sexuality, gender, and disabilities are all characteristics that are important to recognize and drill into. Racial disparity measures indicate there is an opportunity to address racial biases through initiatives like reflective consultation.









Guernsey County

Are child welfare reforms having an impact? Read the full report to learn more about performance measures and hear perspectives from youth with lived experience in foster care.

https://cdfohio.org/policy/resources/kids-count/kids-count-databooks/

Child Population: 8,565

Children in Care: 155

Maltreatment Recurrence Rate: 7.5%

Black: 2%

Hispanic: 2%

Rate of Maltreatment: 16.0

Re-entry Rate: 2.1%

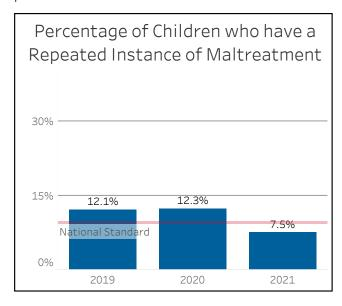
White: 93%

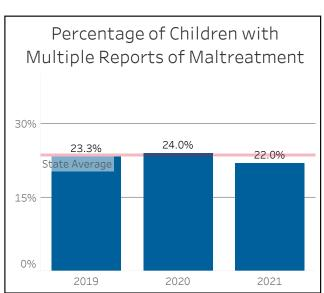
Placement Rate: 18.1

Report Recurrence Rate: 22.0%

First and foremost, keep children safe.

This profile includes key indicators that measure how well communities are doing in ensuring the safety, permanency, stability and equity of children and youth who experience maltreatment. The measures are important but they don't tell the whole story. Youth with lived experience have spoken: Ohio must systematically capture youth experiences from their own perspective to measure performance.

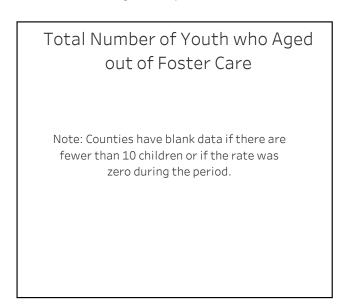


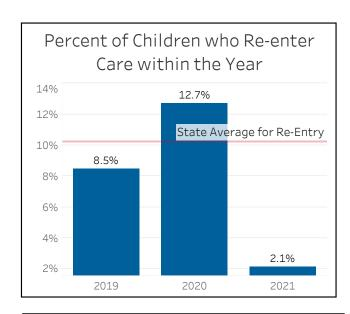


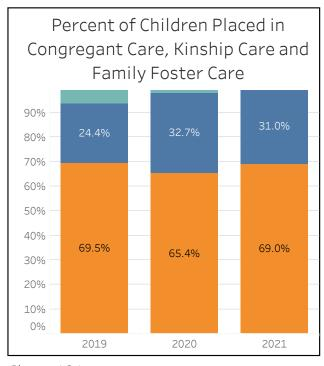
Guernsey County

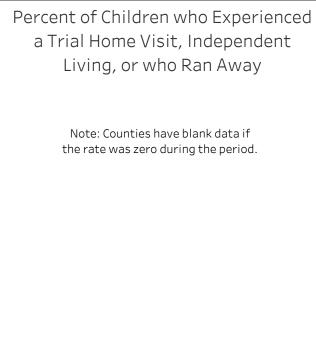
Every child deserves to be listened to.

Youth who have been in foster care said the most effective performance measures should be captured from youth themselves. Ask them: Do you feel safe in your placement? How would you rate your relationship with your caseworker? Are you aware of the Foster Youth Bill of Rights? Responses to these questions should be measured at the county-level and included alongside other measures when evaluating the impact of reforms.









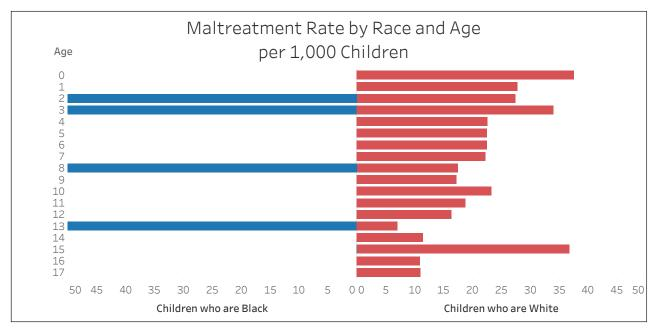
Placement Category

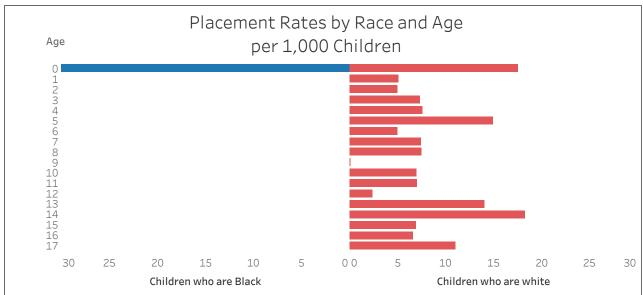
Kinship Care
Congregate Care
Family Foster Care

Guernsey County

Racial equity must remain central.

Rates of maltreatment and placement by age and race show disparities among children who are Black and white. Reforms must address racial equity and be evaluated for different demographics. Not only race and ethnicity, but age, sexuality, gender, and disabilities are all characteristics that are important to recognize and drill into. Racial disparity measures indicate there is an opportunity to address racial biases through initiatives like reflective consultation.









Hamilton County

Are child welfare reforms having an impact? Read the full report to learn more about performance measures and hear perspectives from youth with lived experience in foster care.

https://cdfohio.org/policy/resources/kids-count/kids-count-databooks/

Child Population: 187,063 Children in Care: 2,514 Maltreatment Recurrence Rate: 9.3%

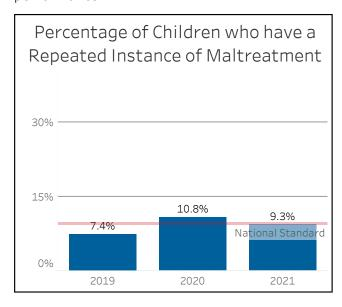
Black:32%

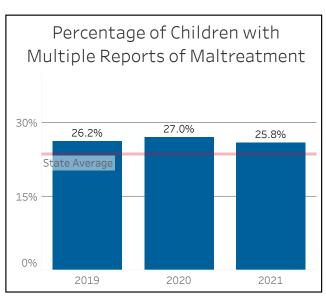
Hispanic: 6% Rate of Maltreatment: 6.4 Re-entry Rate: 4.7%

White: 60% Placement Rate: 13.4 Report Recurrence Rate: 25.8%

First and foremost, keep children safe.

This profile includes key indicators that measure how well communities are doing in ensuring the safety, permanency, stability and equity of children and youth who experience maltreatment. The measures are important but they don't tell the whole story. Youth with lived experience have spoken: Ohio must systematically capture youth experiences from their own perspective to measure performance.

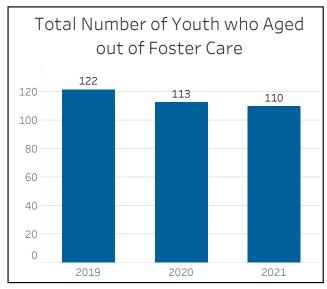


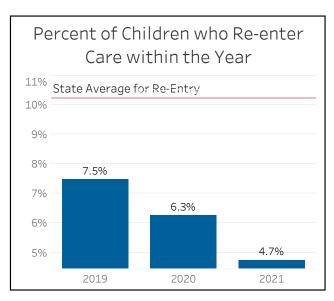


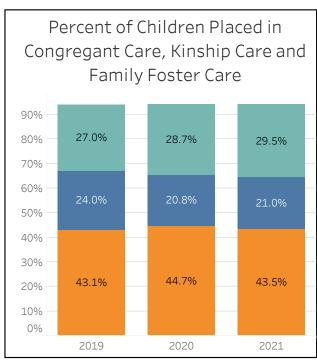
Hamilton County

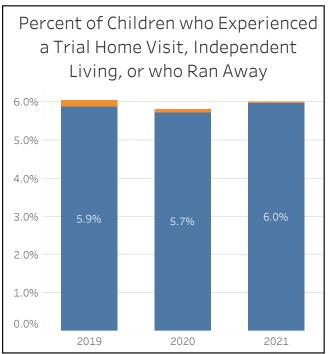
Every child deserves to be listened to.

Youth who have been in foster care said the most effective performance measures should be captured from youth themselves. Ask them: Do you feel safe in your placement? How would you rate your relationship with your caseworker? Are you aware of the Foster Youth Bill of Rights? Responses to these questions should be measured at the county-level and included alongside other measures when evaluating the impact of reforms.









Placement Category

■ Kinship Care

■ Congregate Care

■ Family Foster Care

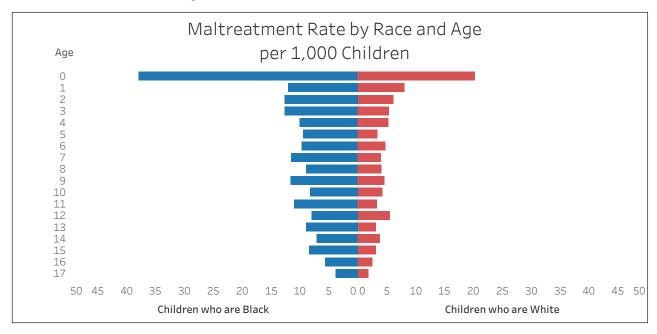
Placement Type

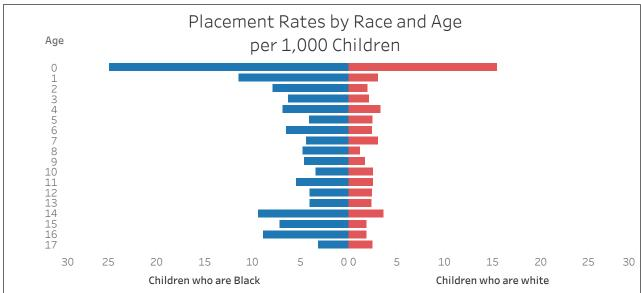
☐ Children who run away
☐ Independent Living

Hamilton County

Racial equity must remain central.

Rates of maltreatment and placement by age and race show disparities among children who are Black and white. Reforms must address racial equity and be evaluated for different demographics. Not only race and ethnicity, but age, sexuality, gender, and disabilities are all characteristics that are important to recognize and drill into. Racial disparity measures indicate there is an opportunity to address racial biases through initiatives like reflective consultation.









Hancock County

Are child welfare reforms having an impact? Read the full report to learn more about performance measures and hear perspectives from youth with lived experience in foster care.

https://cdfohio.org/policy/resources/kids-count/kids-count-databooks/

Child Population: 16,729 Children in Care: 192 Maltreatment Recurrence Rate: 10.7%

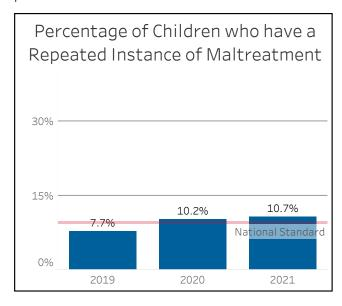
Black: 3%

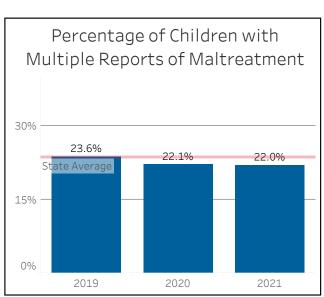
Hispanic: 9% Rate of Maltreatment: 9.8 Re-entry Rate: 1.4%

White: 90% Placement Rate: 11.5 Report Recurrence Rate: 22.0%

First and foremost, keep children safe.

This profile includes key indicators that measure how well communities are doing in ensuring the safety, permanency, stability and equity of children and youth who experience maltreatment. The measures are important but they don't tell the whole story. Youth with lived experience have spoken: Ohio must systematically capture youth experiences from their own perspective to measure performance.

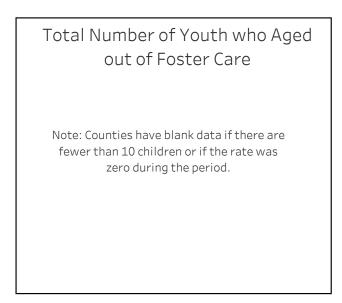


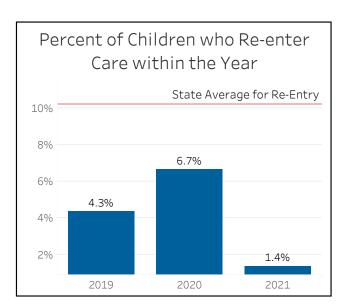


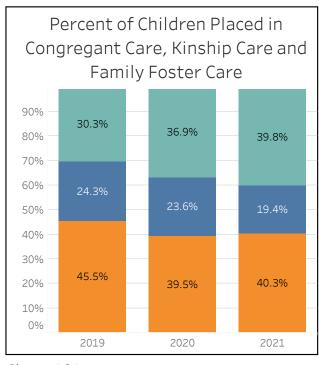
Hancock County

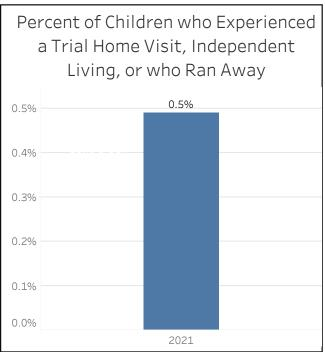
Every child deserves to be listened to.

Youth who have been in foster care said the most effective performance measures should be captured from youth themselves. Ask them: Do you feel safe in your placement? How would you rate your relationship with your caseworker? Are you aware of the Foster Youth Bill of Rights? Responses to these questions should be measured at the county-level and included alongside other measures when evaluating the impact of reforms.







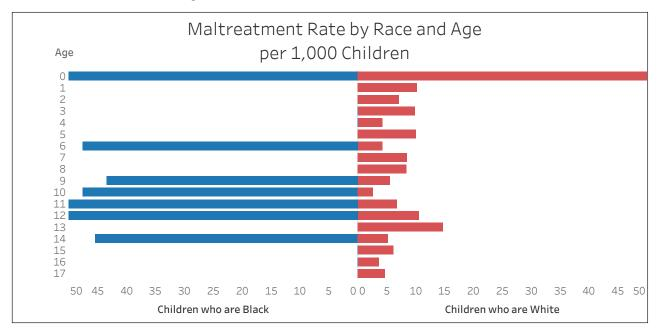


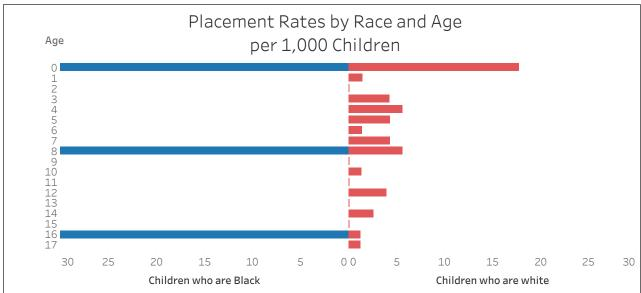
Placement Type
■ Independent Living

Hancock County

Racial equity must remain central.

Rates of maltreatment and placement by age and race show disparities among children who are Black and white. Reforms must address racial equity and be evaluated for different demographics. Not only race and ethnicity, but age, sexuality, gender, and disabilities are all characteristics that are important to recognize and drill into. Racial disparity measures indicate there is an opportunity to address racial biases through initiatives like reflective consultation.









Hardin County

Are child welfare reforms having an impact? Read the full report to learn more about performance measures and hear perspectives from youth with lived experience in foster care.

https://cdfohio.org/policy/resources/kids-count/kids-count-databooks/

Child Population: 7,276

Children in Care: 64

Maltreatment Recurrence Rate: 10.8%

Black: 1%

Hispanic: 3%

Rate of Maltreatment: 13.7

Re-entry Rate: 2.9%

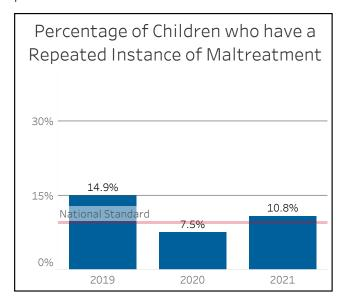
White: 95%

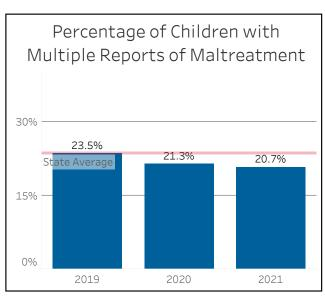
Placement Rate: 8.8

Report Recurrence Rate: 20.7%

First and foremost, keep children safe.

This profile includes key indicators that measure how well communities are doing in ensuring the safety, permanency, stability and equity of children and youth who experience maltreatment. The measures are important but they don't tell the whole story. Youth with lived experience have spoken: Ohio must systematically capture youth experiences from their own perspective to measure performance.




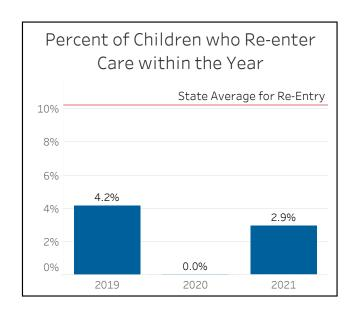


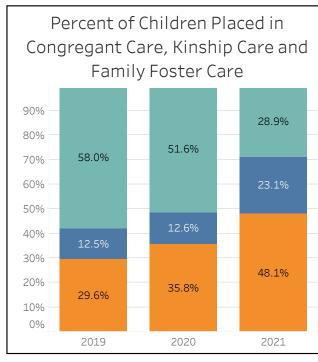
Hardin County

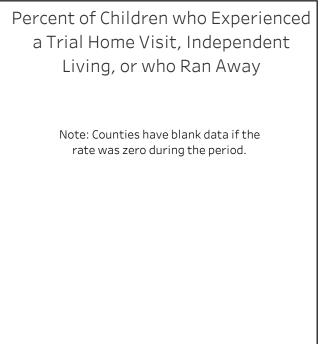
Every child deserves to be listened to.

Youth who have been in foster care said the most effective performance measures should be captured from youth themselves. Ask them: Do you feel safe in your placement? How would you rate your relationship with your caseworker? Are you aware of the Foster Youth Bill of Rights? Responses to these questions should be measured at the county-level and included alongside other measures when evaluating the impact of reforms.









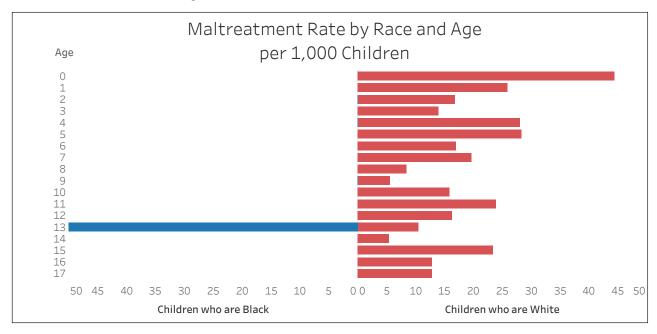
Placement Category

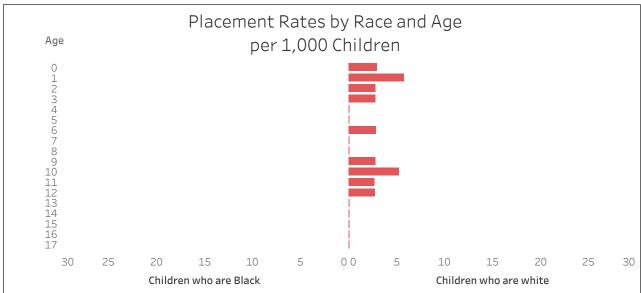
Kinship Care
Congregate Care
Family Foster Care

Hardin County

Racial equity must remain central.

Rates of maltreatment and placement by age and race show disparities among children who are Black and white. Reforms must address racial equity and be evaluated for different demographics. Not only race and ethnicity, but age, sexuality, gender, and disabilities are all characteristics that are important to recognize and drill into. Racial disparity measures indicate there is an opportunity to address racial biases through initiatives like reflective consultation.









Harrison County

Are child welfare reforms having an impact? Read the full report to learn more about performance measures and hear perspectives from youth with lived experience in foster care.

https://cdfohio.org/policy/resources/kids-count/kids-count-databooks/

Child Population: 3,108

Children in Care: 49

Maltreatment Recurrence Rate: 2.7%

Black: 2%

Hispanic: 2%

Rate of Maltreatment: 8.0

Re-entry Rate: 0.0%

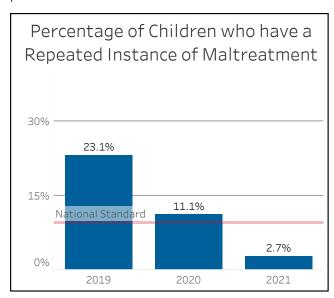
White: 95%

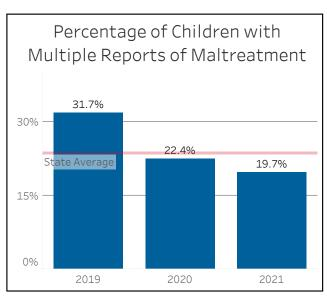
Placement Rate: 15.8

Report Recurrence Rate: 19.7%

First and foremost, keep children safe.

This profile includes key indicators that measure how well communities are doing in ensuring the safety, permanency, stability and equity of children and youth who experience maltreatment. The measures are important but they don't tell the whole story. Youth with lived experience have spoken: Ohio must systematically capture youth experiences from their own perspective to measure performance.




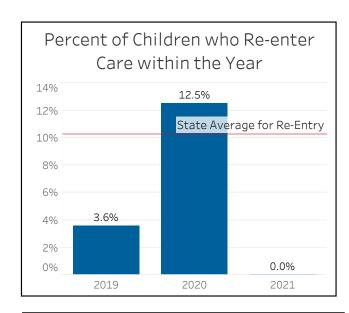


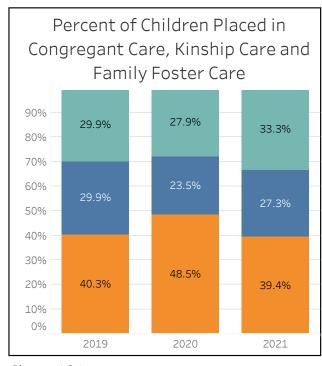
Harrison County

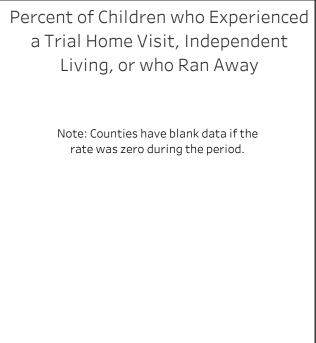
Every child deserves to be listened to.

Youth who have been in foster care said the most effective performance measures should be captured from youth themselves. Ask them: Do you feel safe in your placement? How would you rate your relationship with your caseworker? Are you aware of the Foster Youth Bill of Rights? Responses to these questions should be measured at the county-level and included alongside other measures when evaluating the impact of reforms.









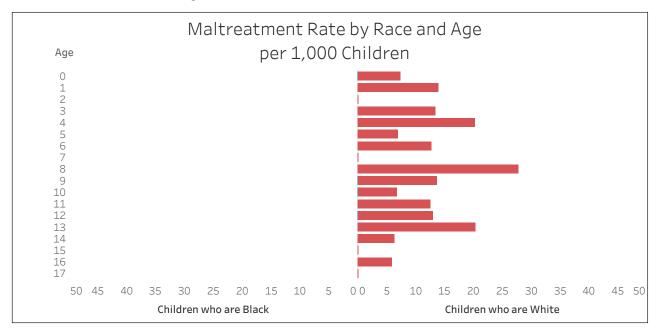
Placement Category

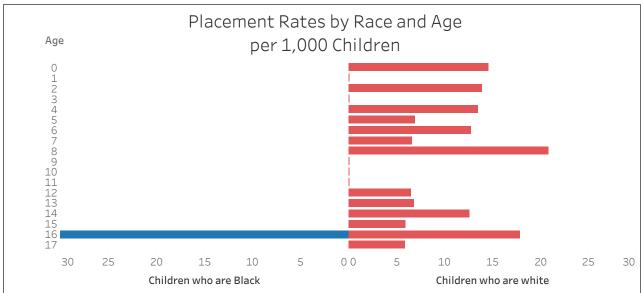
Kinship Care
Congregate Care
Family Foster Care

Harrison County

Racial equity must remain central.

Rates of maltreatment and placement by age and race show disparities among children who are Black and white. Reforms must address racial equity and be evaluated for different demographics. Not only race and ethnicity, but age, sexuality, gender, and disabilities are all characteristics that are important to recognize and drill into. Racial disparity measures indicate there is an opportunity to address racial biases through initiatives like reflective consultation.









Henry County

Are child welfare reforms having an impact? Read the full report to learn more about performance measures and hear perspectives from youth with lived experience in foster care.

https://cdfohio.org/policy/resources/kids-count/kids-count-databooks/

Child Population: 6,248

Children in Care: 41

Maltreatment Recurrence Rate: 11.3%

Black: 1%

Hispanic: 12%

Rate of Maltreatment: 7.4

Re-entry Rate: 0.0%

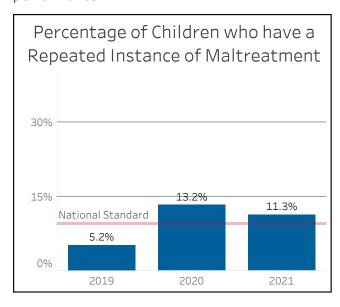
White: **96%**

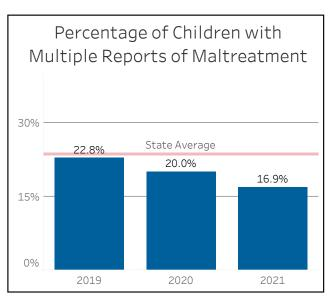
Placement Rate: 6.6

Report Recurrence Rate: 16.9%

First and foremost, keep children safe.

This profile includes key indicators that measure how well communities are doing in ensuring the safety, permanency, stability and equity of children and youth who experience maltreatment. The measures are important but they don't tell the whole story. Youth with lived experience have spoken: Ohio must systematically capture youth experiences from their own perspective to measure performance.

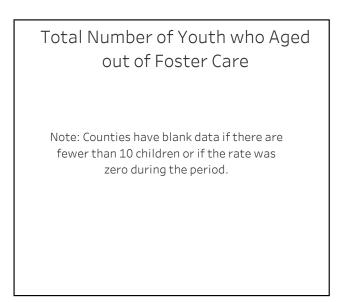


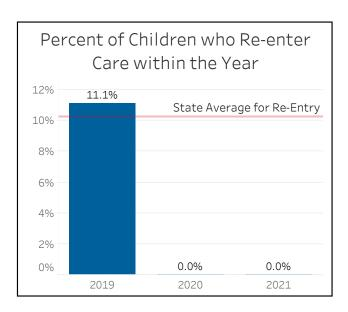


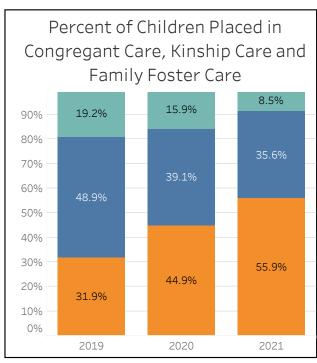


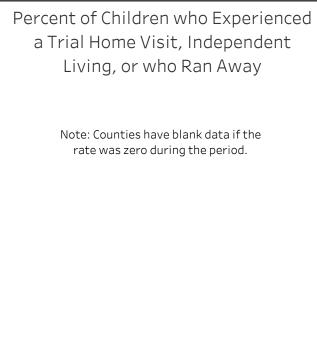
Every child deserves to be listened to.

Youth who have been in foster care said the most effective performance measures should be captured from youth themselves. Ask them: Do you feel safe in your placement? How would you rate your relationship with your caseworker? Are you aware of the Foster Youth Bill of Rights? Responses to these questions should be measured at the county-level and included alongside other measures when evaluating the impact of reforms.









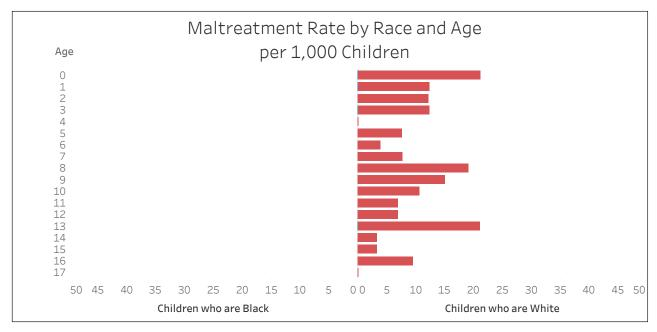
Placement Category

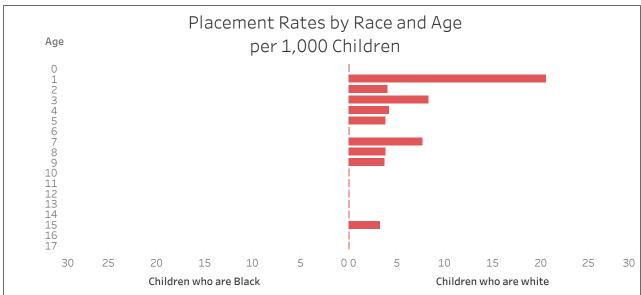
Kinship Care
Congregate Care
Family Foster Care

Henry County

Racial equity must remain central.

Rates of maltreatment and placement by age and race show disparities among children who are Black and white. Reforms must address racial equity and be evaluated for different demographics. Not only race and ethnicity, but age, sexuality, gender, and disabilities are all characteristics that are important to recognize and drill into. Racial disparity measures indicate there is an opportunity to address racial biases through initiatives like reflective consultation.









Highland County

Are child welfare reforms having an impact? Read the full report to learn more about performance measures and hear perspectives from youth with lived experience in foster care.

https://cdfohio.org/policy/resources/kids-count/kids-count-databooks/

Child Population: 10,187 Children in Care: 311 Maltreatment Recurrence Rate: 11.9%

Black: 1%

White: 94%

Hispanic: 2%

Rate of Maltreatment: 12.4

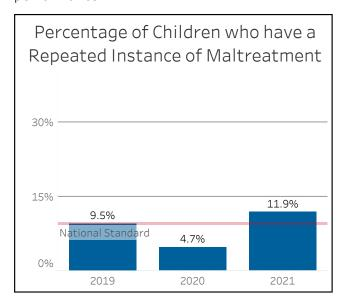
Placement Rate: 30.5

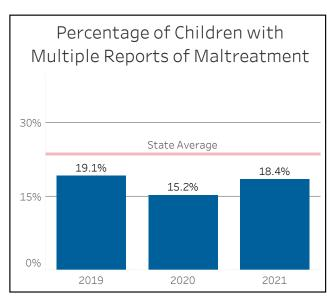
Re-entry Rate: 17.0%

Report Recurrence Rate: 18.4%

First and foremost, keep children safe.

This profile includes key indicators that measure how well communities are doing in ensuring the safety, permanency, stability and equity of children and youth who experience maltreatment. The measures are important but they don't tell the whole story. Youth with lived experience have spoken: Ohio must systematically capture youth experiences from their own perspective to measure performance.

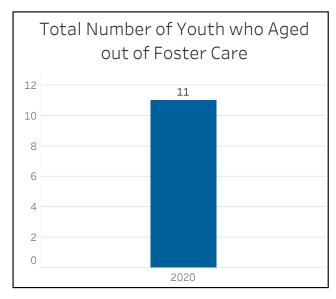


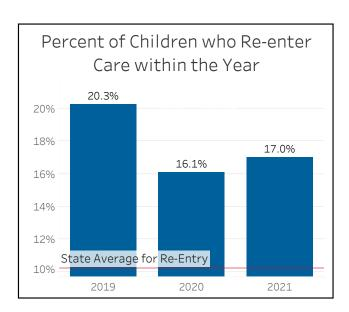


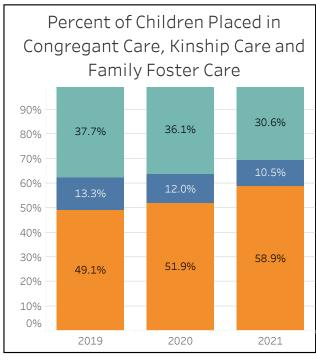


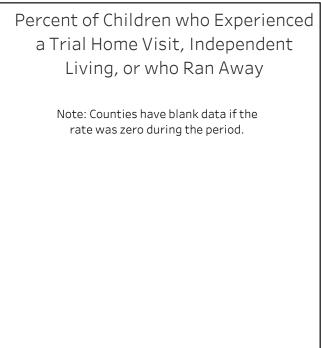
Every child deserves to be listened to.

Youth who have been in foster care said the most effective performance measures should be captured from youth themselves. Ask them: Do you feel safe in your placement? How would you rate your relationship with your caseworker? Are you aware of the Foster Youth Bill of Rights? Responses to these questions should be measured at the county-level and included alongside other measures when evaluating the impact of reforms.









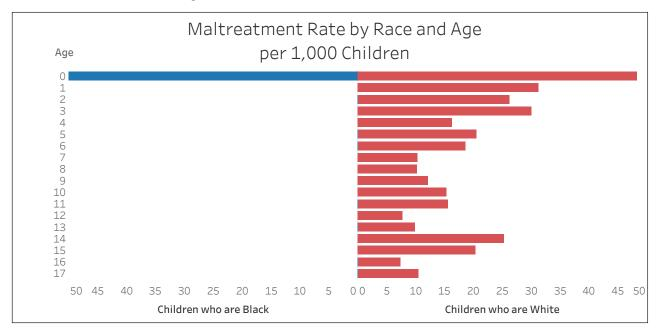
Placement Category

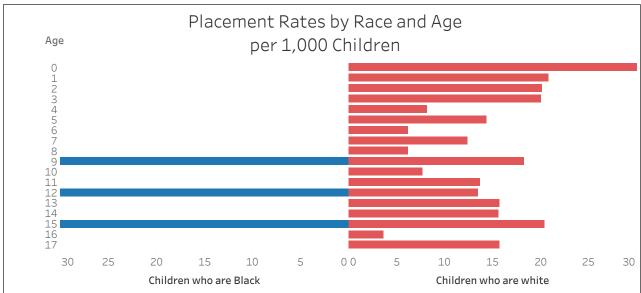
Kinship Care
Congregate Care
Family Foster Care

Highland County

Racial equity must remain central.

Rates of maltreatment and placement by age and race show disparities among children who are Black and white. Reforms must address racial equity and be evaluated for different demographics. Not only race and ethnicity, but age, sexuality, gender, and disabilities are all characteristics that are important to recognize and drill into. Racial disparity measures indicate there is an opportunity to address racial biases through initiatives like reflective consultation.









Hocking County

Are child welfare reforms having an impact? Read the full report to learn more about performance measures and hear perspectives from youth with lived experience in foster care.

https://cdfohio.org/policy/resources/kids-count/kids-count-databooks/

Child Population: 6,141

Children in Care: 52

Maltreatment Recurrence Rate: 15.0%

Black: 1%

Hispanic: 2%

Rate of Maltreatment: 8.1

Re-entry Rate: 0.0%

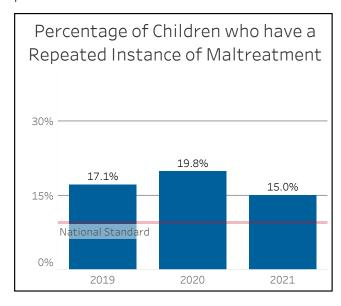
White: 96%

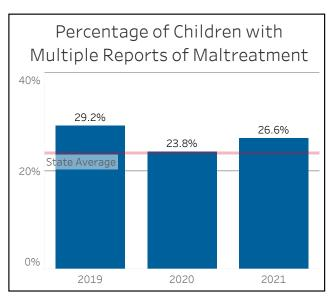
Placement Rate: 8.5

Report Recurrence Rate: 26.6%

First and foremost, keep children safe.

This profile includes key indicators that measure how well communities are doing in ensuring the safety, permanency, stability and equity of children and youth who experience maltreatment. The measures are important but they don't tell the whole story. Youth with lived experience have spoken: Ohio must systematically capture youth experiences from their own perspective to measure performance.

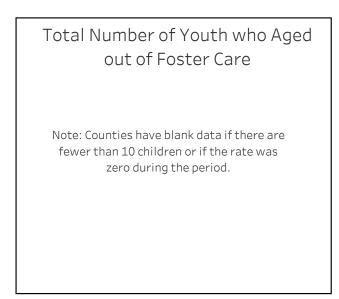


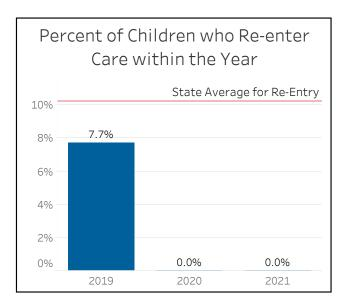


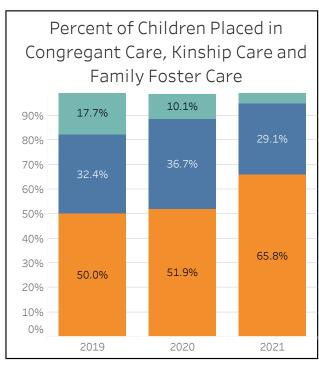
Hocking County

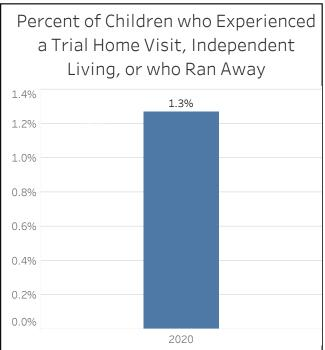
Every child deserves to be listened to.

Youth who have been in foster care said the most effective performance measures should be captured from youth themselves. Ask them: Do you feel safe in your placement? How would you rate your relationship with your caseworker? Are you aware of the Foster Youth Bill of Rights? Responses to these questions should be measured at the county-level and included alongside other measures when evaluating the impact of reforms.









Placement Category

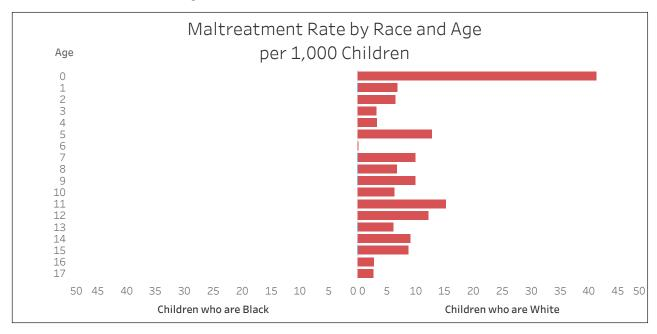
Kinship Care
Congregate Care
Family Foster Care

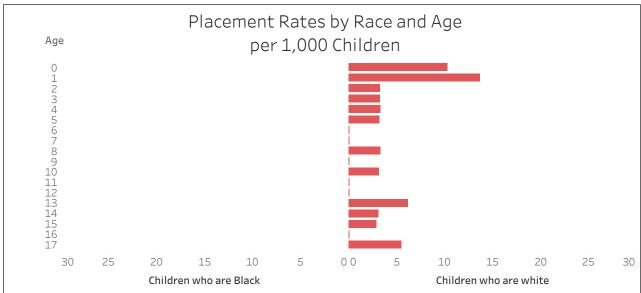
Placement Type
■ Independent Living

Hocking County

Racial equity must remain central.

Rates of maltreatment and placement by age and race show disparities among children who are Black and white. Reforms must address racial equity and be evaluated for different demographics. Not only race and ethnicity, but age, sexuality, gender, and disabilities are all characteristics that are important to recognize and drill into. Racial disparity measures indicate there is an opportunity to address racial biases through initiatives like reflective consultation.









Holmes County

Are child welfare reforms having an impact? Read the full report to learn more about performance measures and hear perspectives from youth with lived experience in foster care.

https://cdfohio.org/policy/resources/kids-count/kids-count-databooks/

Child Population: 13,481 Children in Care: 72 Maltreatment Recurrence Rate: 4.3%

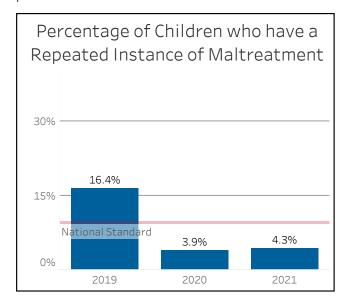
Black: 0%

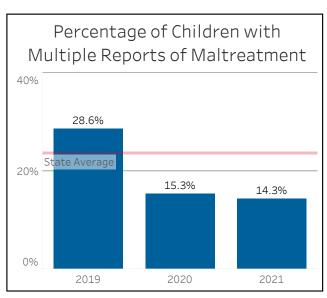
Rate of Maltreatment: 2.5 Re-entry Rate: 2.5%

White: 98% Placement Rate: 5.3 Report Recurrence Rate: 14.3%

First and foremost, keep children safe.

This profile includes key indicators that measure how well communities are doing in ensuring the safety, permanency, stability and equity of children and youth who experience maltreatment. The measures are important but they don't tell the whole story. Youth with lived experience have spoken: Ohio must systematically capture youth experiences from their own perspective to measure performance.




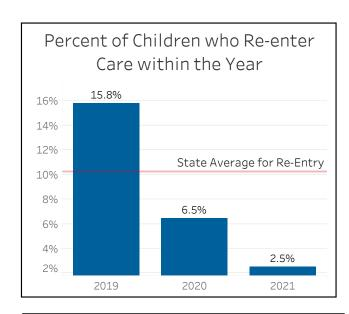


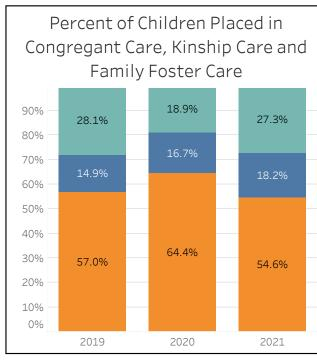
Holmes County

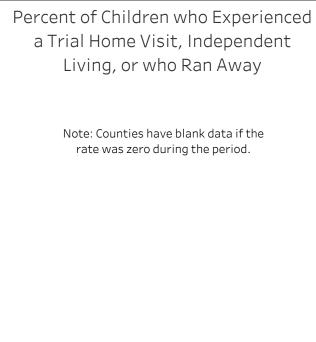
Every child deserves to be listened to.

Youth who have been in foster care said the most effective performance measures should be captured from youth themselves. Ask them: Do you feel safe in your placement? How would you rate your relationship with your caseworker? Are you aware of the Foster Youth Bill of Rights? Responses to these questions should be measured at the county-level and included alongside other measures when evaluating the impact of reforms.









Placement Category

■ Kinship Care

■ Congregate Care

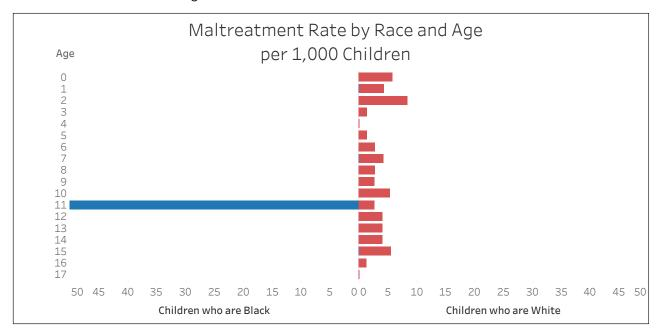
■ Family Foster Care

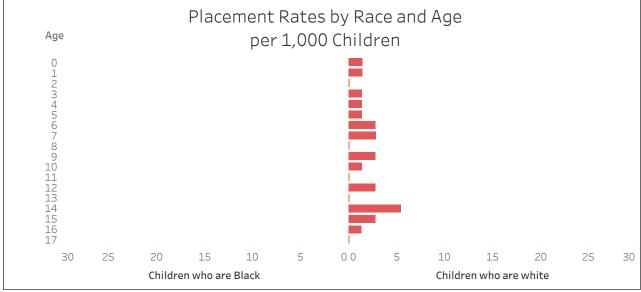
Placement Type

Holmes County

Racial equity must remain central.

Rates of maltreatment and placement by age and race show disparities among children who are Black and white. Reforms must address racial equity and be evaluated for different demographics. Not only race and ethnicity, but age, sexuality, gender, and disabilities are all characteristics that are important to recognize and drill into. Racial disparity measures indicate there is an opportunity to address racial biases through initiatives like reflective consultation.









Huron County

Are child welfare reforms having an impact? Read the full report to learn more about performance measures and hear perspectives from youth with lived experience in foster care.

https://cdfohio.org/policy/resources/kids-count/kids-count-databooks/

Child Population: 13,977 Children in Care: 56 Maltreatment Recurrence Rate: 11.4%

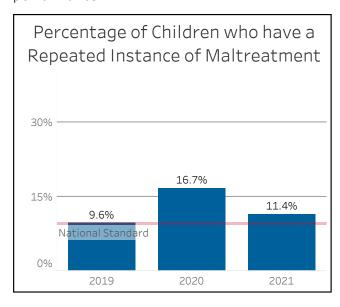
Black: 2%

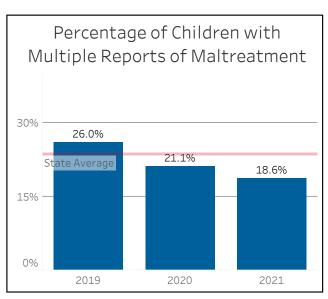
Hispanic: 11% Rate of Maltreatment: 7.4 Re-entry Rate: 7.7%

White: 94% Placement Rate: 4.0 Report Recurrence Rate: 18.6%

First and foremost, keep children safe.

This profile includes key indicators that measure how well communities are doing in ensuring the safety, permanency, stability and equity of children and youth who experience maltreatment. The measures are important but they don't tell the whole story. Youth with lived experience have spoken: Ohio must systematically capture youth experiences from their own perspective to measure performance.




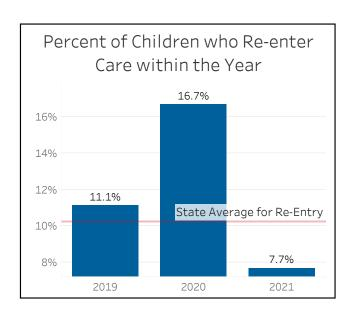


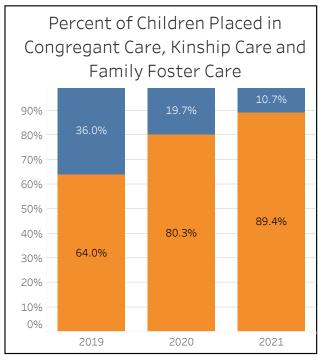


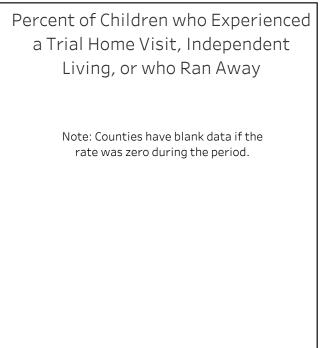
Every child deserves to be listened to.

Youth who have been in foster care said the most effective performance measures should be captured from youth themselves. Ask them: Do you feel safe in your placement? How would you rate your relationship with your caseworker? Are you aware of the Foster Youth Bill of Rights? Responses to these questions should be measured at the county-level and included alongside other measures when evaluating the impact of reforms.









Placement Category

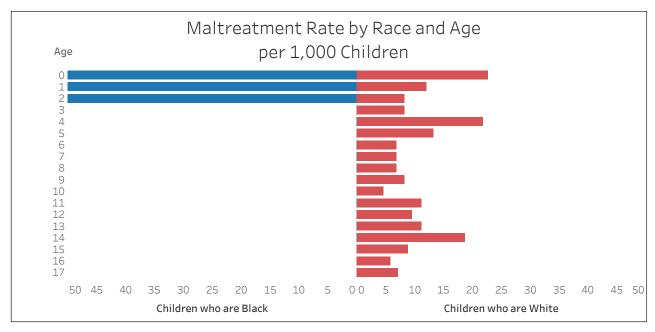
■ Congregate Care
■ Family Foster Care

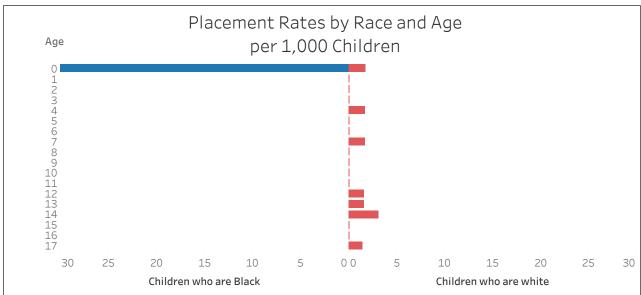
Placement Type

Huron County

Racial equity must remain central.

Rates of maltreatment and placement by age and race show disparities among children who are Black and white. Reforms must address racial equity and be evaluated for different demographics. Not only race and ethnicity, but age, sexuality, gender, and disabilities are all characteristics that are important to recognize and drill into. Racial disparity measures indicate there is an opportunity to address racial biases through initiatives like reflective consultation.









Jackson County

Are child welfare reforms having an impact? Read the full report to learn more about performance measures and hear perspectives from youth with lived experience in foster care.

https://cdfohio.org/policy/resources/kids-count/kids-count-databooks/

Child Population: 7,744

Children in Care: 93

Maltreatment Recurrence Rate: 6.9%

Black: 1%

Hispanic: 2%

Rate of Maltreatment: 7.6

Re-entry Rate: 6.9%

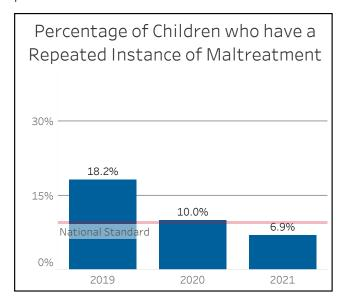
White: 95%

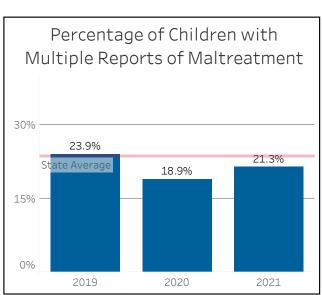
Placement Rate: 12.0

Report Recurrence Rate: 21.3%

First and foremost, keep children safe.

This profile includes key indicators that measure how well communities are doing in ensuring the safety, permanency, stability and equity of children and youth who experience maltreatment. The measures are important but they don't tell the whole story. Youth with lived experience have spoken: Ohio must systematically capture youth experiences from their own perspective to measure performance.

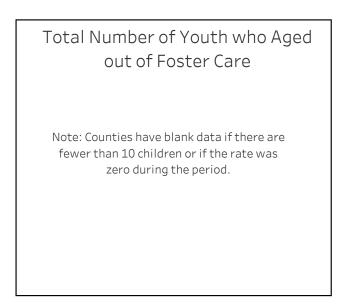


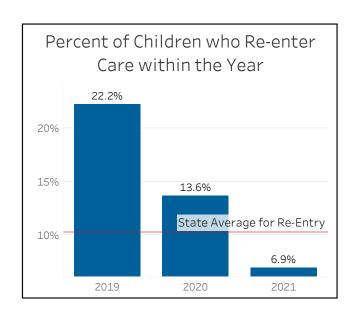


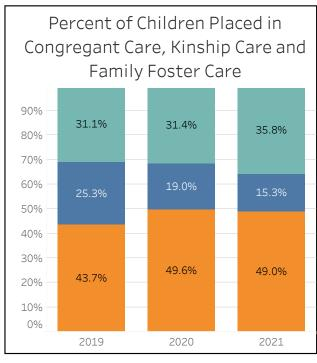
Jackson County

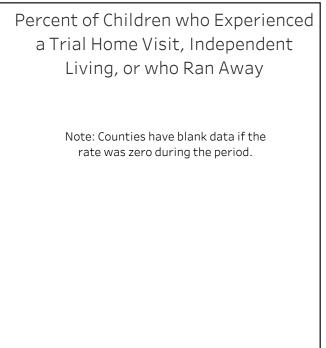
Every child deserves to be listened to.

Youth who have been in foster care said the most effective performance measures should be captured from youth themselves. Ask them: Do you feel safe in your placement? How would you rate your relationship with your caseworker? Are you aware of the Foster Youth Bill of Rights? Responses to these questions should be measured at the county-level and included alongside other measures when evaluating the impact of reforms.









Placement Category

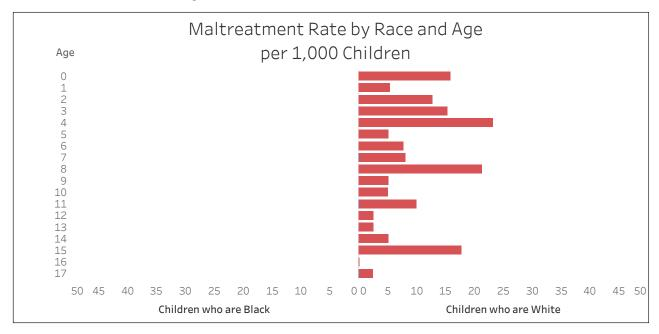
Kinship Care
Congregate Care
Family Foster Care

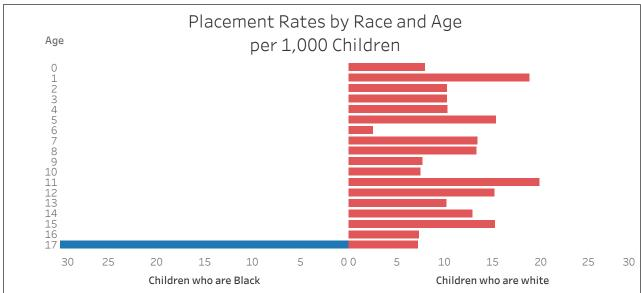
Placement Type

Jackson County

Racial equity must remain central.

Rates of maltreatment and placement by age and race show disparities among children who are Black and white. Reforms must address racial equity and be evaluated for different demographics. Not only race and ethnicity, but age, sexuality, gender, and disabilities are all characteristics that are important to recognize and drill into. Racial disparity measures indicate there is an opportunity to address racial biases through initiatives like reflective consultation.









Jefferson County

Are child welfare reforms having an impact? Read the full report to learn more about performance measures and hear perspectives from youth with lived experience in foster care.

https://cdfohio.org/policy/resources/kids-count/kids-count-databooks/

Child Population: 12,517 Children in Care: 106 Maltreatment Recurrence Rate: 3.0%

Black: 7%

White: 86%

Hispanic: 3%

Rate of Maltreatment: 4.2

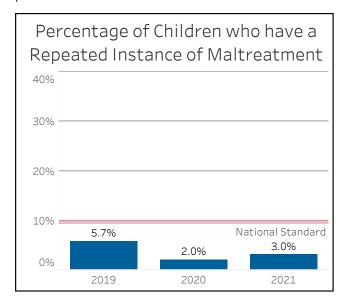
Placement Rate: 8.5

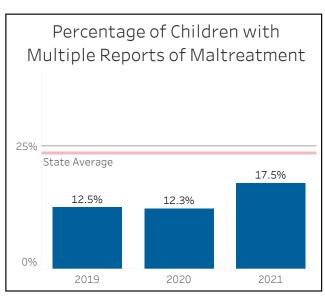
Re-entry Rate: 14.8%

Report Recurrence Rate: 17.5%

First and foremost, keep children safe.

This profile includes key indicators that measure how well communities are doing in ensuring the safety, permanency, stability and equity of children and youth who experience maltreatment. The measures are important but they don't tell the whole story. Youth with lived experience have spoken: Ohio must systematically capture youth experiences from their own perspective to measure performance.

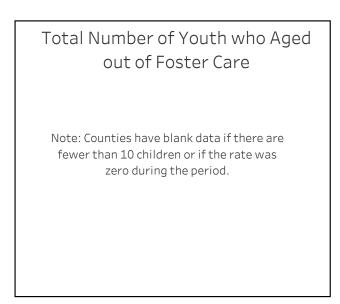


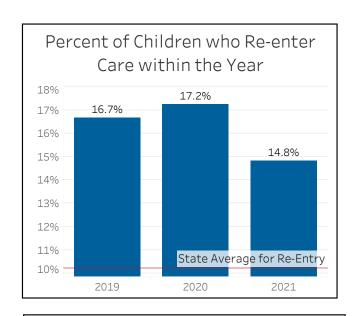


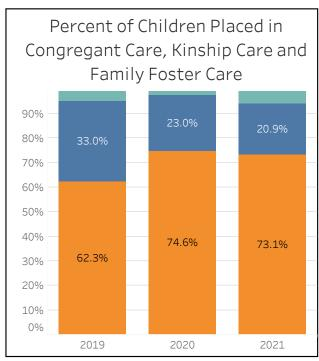
Jefferson County

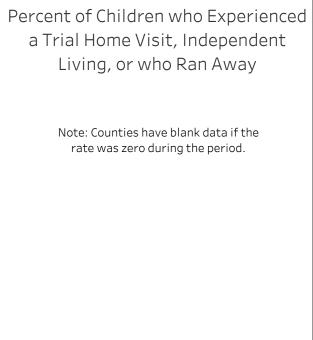
Every child deserves to be listened to.

Youth who have been in foster care said the most effective performance measures should be captured from youth themselves. Ask them: Do you feel safe in your placement? How would you rate your relationship with your caseworker? Are you aware of the Foster Youth Bill of Rights? Responses to these questions should be measured at the county-level and included alongside other measures when evaluating the impact of reforms.









Placement Category

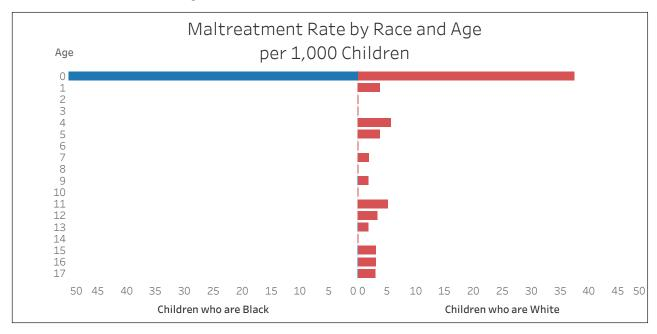
Kinship Care
Congregate Care
Family Foster Care

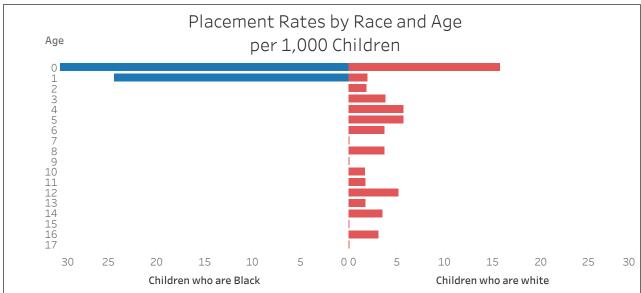
Placement Type

Jefferson County

Racial equity must remain central.

Rates of maltreatment and placement by age and race show disparities among children who are Black and white. Reforms must address racial equity and be evaluated for different demographics. Not only race and ethnicity, but age, sexuality, gender, and disabilities are all characteristics that are important to recognize and drill into. Racial disparity measures indicate there is an opportunity to address racial biases through initiatives like reflective consultation.







IN CHILD WELFARE

Knox County

Are child welfare reforms having an impact? Read the full report to learn more about performance measures and hear perspectives from youth with lived experience in foster care.

https://cdfohio.org/policy/resources/kids-count/kids-count-databooks/

Child Population: 14,105 Children in Care: 201 Maltreatment Recurrence Rate: 11.2%

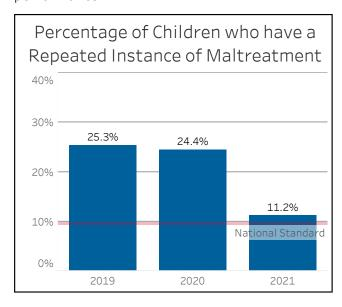
Black: 1%

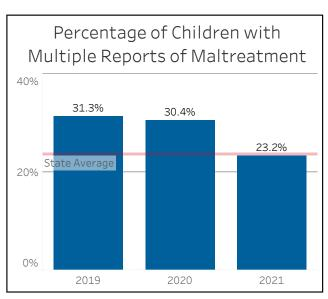
Hispanic: 2% Rate of Maltreatment: 13.8 Re-entry Rate: 12.9%

White: 95% Placement Rate: 14.3 Report Recurrence Rate: 23.2%

First and foremost, keep children safe.

This profile includes key indicators that measure how well communities are doing in ensuring the safety, permanency, stability and equity of children and youth who experience maltreatment. The measures are important but they don't tell the whole story. Youth with lived experience have spoken: Ohio must systematically capture youth experiences from their own perspective to measure performance.




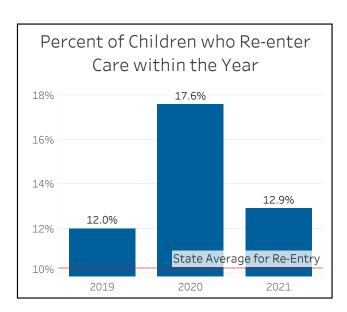


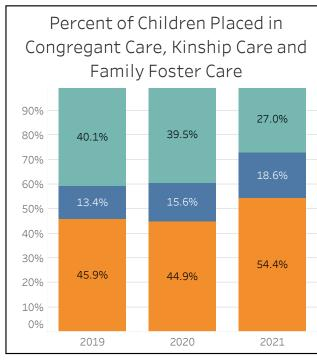


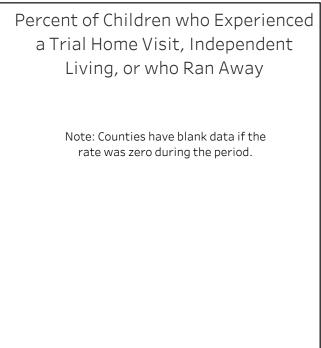
Every child deserves to be listened to.

Youth who have been in foster care said the most effective performance measures should be captured from youth themselves. Ask them: Do you feel safe in your placement? How would you rate your relationship with your caseworker? Are you aware of the Foster Youth Bill of Rights? Responses to these questions should be measured at the county-level and included alongside other measures when evaluating the impact of reforms.









Placement Category

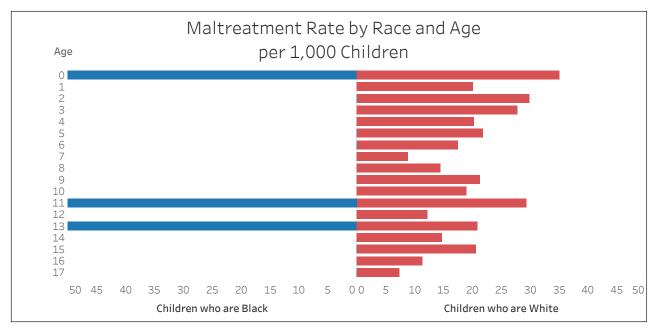
Kinship Care
Congregate Care
Family Foster Care

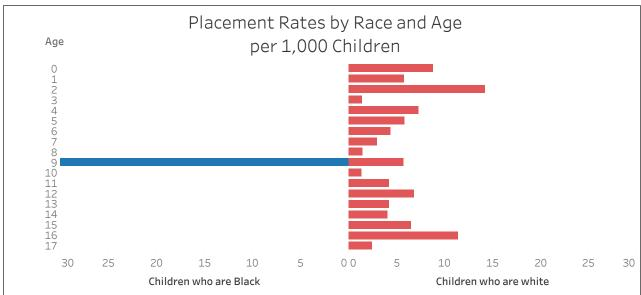
Placement Type

Knox County

Racial equity must remain central.

Rates of maltreatment and placement by age and race show disparities among children who are Black and white. Reforms must address racial equity and be evaluated for different demographics. Not only race and ethnicity, but age, sexuality, gender, and disabilities are all characteristics that are important to recognize and drill into. Racial disparity measures indicate there is an opportunity to address racial biases through initiatives like reflective consultation.







IN CHILD WELFARE

Lake County

Are child welfare reforms having an impact? Read the full report to learn more about performance measures and hear perspectives from youth with lived experience in foster care.

https://cdfohio.org/policy/resources/kids-count/kids-count-databooks/

Child Population: 45,434 Children in Care: 120 Maltreatment Recurrence Rate: 6.4%

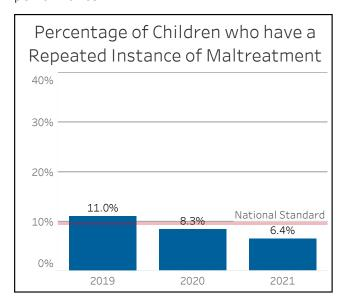
Black: 6%

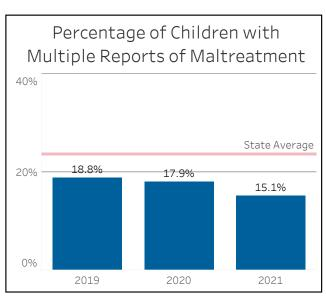
Hispanic: 9% Rate of Maltreatment: 3.9 Re-entry Rate: 32.1%

White: 87% Placement Rate: 2.6 Report Recurrence Rate: 15.1%

First and foremost, keep children safe.

This profile includes key indicators that measure how well communities are doing in ensuring the safety, permanency, stability and equity of children and youth who experience maltreatment. The measures are important but they don't tell the whole story. Youth with lived experience have spoken: Ohio must systematically capture youth experiences from their own perspective to measure performance.

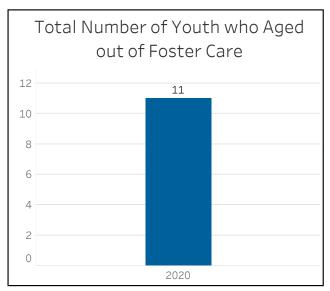


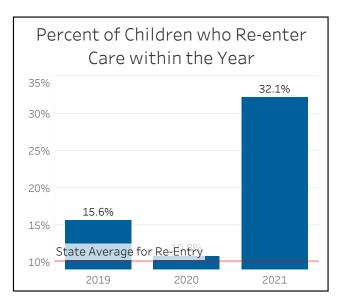


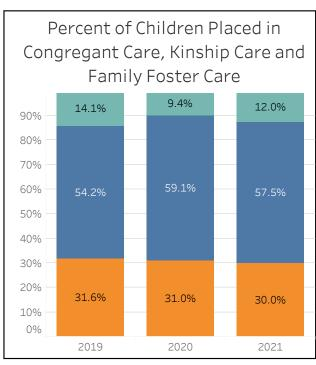
Lake County

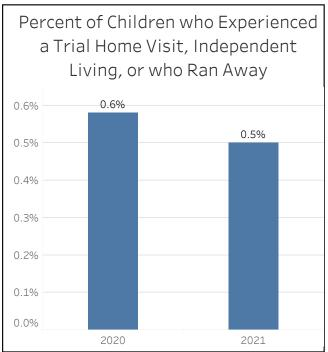
Every child deserves to be listened to.

Youth who have been in foster care said the most effective performance measures should be captured from youth themselves. Ask them: Do you feel safe in your placement? How would you rate your relationship with your caseworker? Are you aware of the Foster Youth Bill of Rights? Responses to these questions should be measured at the county-level and included alongside other measures when evaluating the impact of reforms.









Placement Category

■ Kinship Care

■ Congregate Care

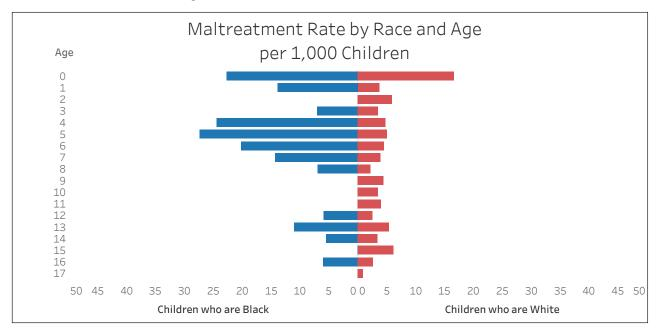
■ Family Foster Care

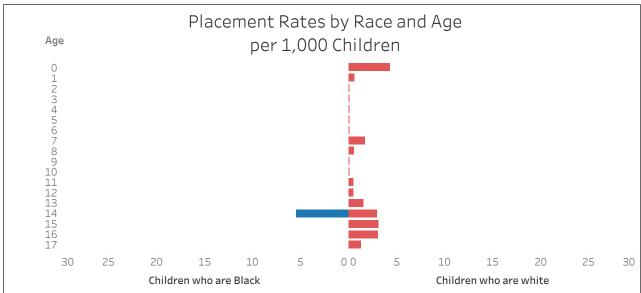
Placement Type
■ Independent Living

Lake County

Racial equity must remain central.

Rates of maltreatment and placement by age and race show disparities among children who are Black and white. Reforms must address racial equity and be evaluated for different demographics. Not only race and ethnicity, but age, sexuality, gender, and disabilities are all characteristics that are important to recognize and drill into. Racial disparity measures indicate there is an opportunity to address racial biases through initiatives like reflective consultation.









Lawrence County

Are child welfare reforms having an impact? Read the full report to learn more about performance measures and hear perspectives from youth with lived experience in foster care.

https://cdfohio.org/policy/resources/kids-count/kids-count-databooks/

Child Population: 12,849 Children in Care: 97 Maltreatment Recurrence Rate: 6.0%

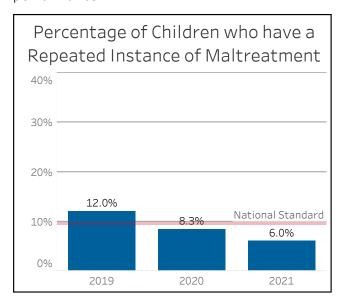
Black: 2%

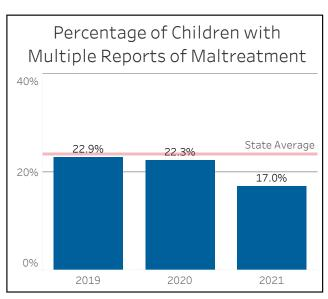
Hispanic: 1% Rate of Maltreatment: 9.5 Re-entry Rate: 0.0%

White: 94% Placement Rate: 7.5 Report Recurrence Rate: 17.0%

First and foremost, keep children safe.

This profile includes key indicators that measure how well communities are doing in ensuring the safety, permanency, stability and equity of children and youth who experience maltreatment. The measures are important but they don't tell the whole story. Youth with lived experience have spoken: Ohio must systematically capture youth experiences from their own perspective to measure performance.



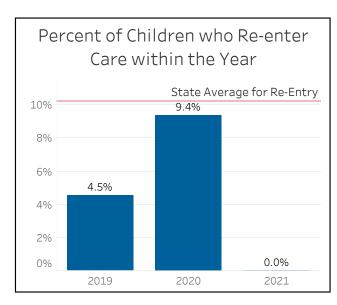


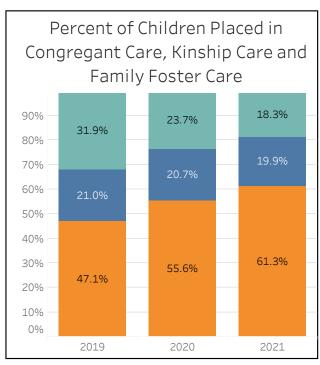
Lawrence County

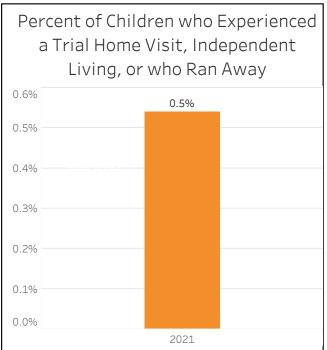
Every child deserves to be listened to.

Youth who have been in foster care said the most effective performance measures should be captured from youth themselves. Ask them: Do you feel safe in your placement? How would you rate your relationship with your caseworker? Are you aware of the Foster Youth Bill of Rights? Responses to these questions should be measured at the county-level and included alongside other measures when evaluating the impact of reforms.









Placement Category

■ Kinship Care

■ Congregate Care

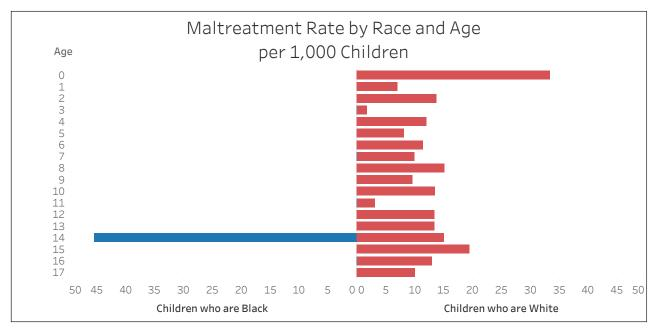
■ Family Foster Care

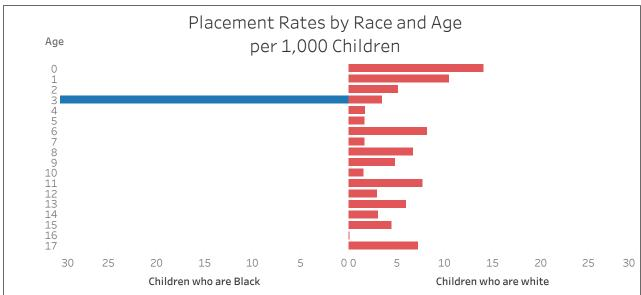
Placement Type
Children who run away

Lawrence County

Racial equity must remain central.

Rates of maltreatment and placement by age and race show disparities among children who are Black and white. Reforms must address racial equity and be evaluated for different demographics. Not only race and ethnicity, but age, sexuality, gender, and disabilities are all characteristics that are important to recognize and drill into. Racial disparity measures indicate there is an opportunity to address racial biases through initiatives like reflective consultation.









Licking County

Are child welfare reforms having an impact? Read the full report to learn more about performance measures and hear perspectives from youth with lived experience in foster care.

https://cdfohio.org/policy/resources/kids-count/kids-count-databooks/

Child Population: 40,638 Children in Care: 605 Maltreatment Recurrence Rate: 6.0%

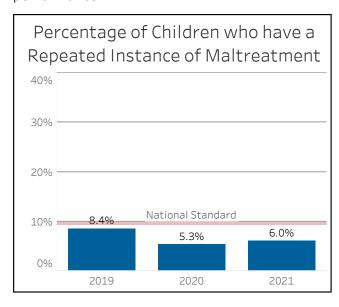
Black: 5%

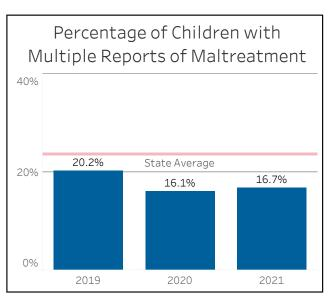
Hispanic: 3% Rate of Maltreatment: 6.2 Re-entry Rate: 9.7%

White: 87% Placement Rate: 14.9 Report Recurrence Rate: 16.7%

First and foremost, keep children safe.

This profile includes key indicators that measure how well communities are doing in ensuring the safety, permanency, stability and equity of children and youth who experience maltreatment. The measures are important but they don't tell the whole story. Youth with lived experience have spoken: Ohio must systematically capture youth experiences from their own perspective to measure performance.

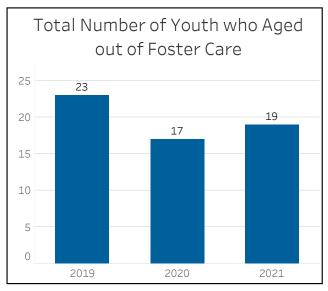


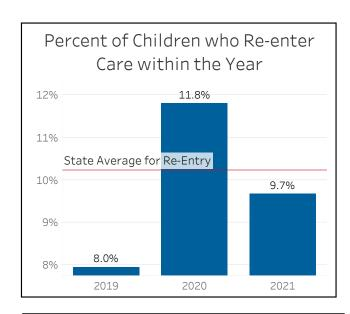


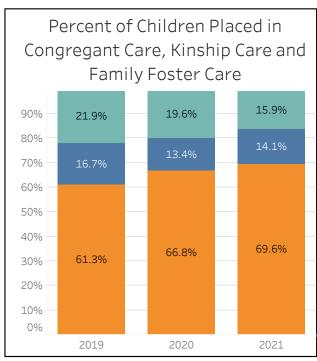
Licking County

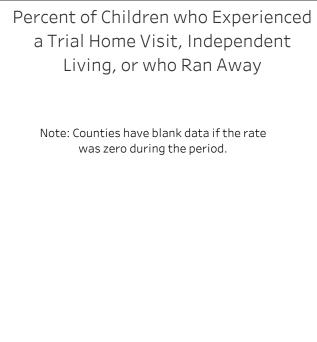
Every child deserves to be listened to.

Youth who have been in foster care said the most effective performance measures should be captured from youth themselves. Ask them: Do you feel safe in your placement? How would you rate your relationship with your caseworker? Are you aware of the Foster Youth Bill of Rights? Responses to these questions should be measured at the county-level and included alongside other measures when evaluating the impact of reforms.









Placement Category

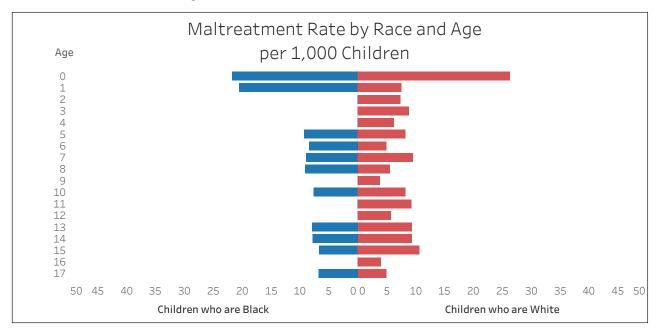
Kinship Care
Congregate Care
Family Foster Care

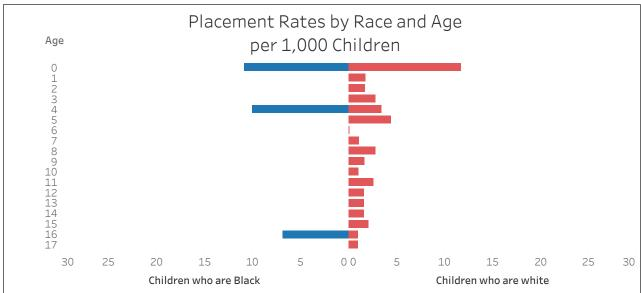
Placement Type

Licking County

Racial equity must remain central.

Rates of maltreatment and placement by age and race show disparities among children who are Black and white. Reforms must address racial equity and be evaluated for different demographics. Not only race and ethnicity, but age, sexuality, gender, and disabilities are all characteristics that are important to recognize and drill into. Racial disparity measures indicate there is an opportunity to address racial biases through initiatives like reflective consultation.







IN CHILD WELFARE

Logan County

Are child welfare reforms having an impact? Read the full report to learn more about performance measures and hear perspectives from youth with lived experience in foster care.

https://cdfohio.org/policy/resources/kids-count/kids-count-databooks/

Child Population: 10,533 Children in Care: 94 Maltreatment Recurrence Rate: 15.5%

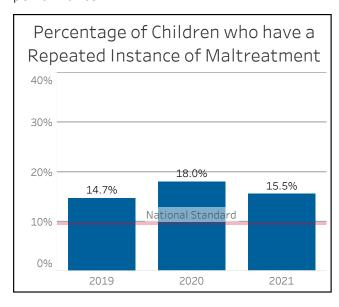
Black: 2%

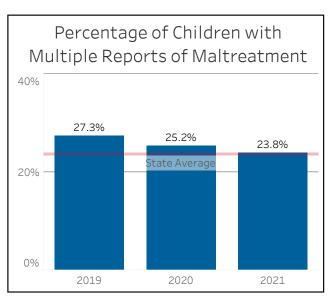
Hispanic: 3% Rate of Maltreatment: 15.9 Re-entry Rate: 0.0%

White: 92% Placement Rate: 8.9 Report Recurrence Rate: 23.8%

First and foremost, keep children safe.

This profile includes key indicators that measure how well communities are doing in ensuring the safety, permanency, stability and equity of children and youth who experience maltreatment. The measures are important but they don't tell the whole story. Youth with lived experience have spoken: Ohio must systematically capture youth experiences from their own perspective to measure performance.

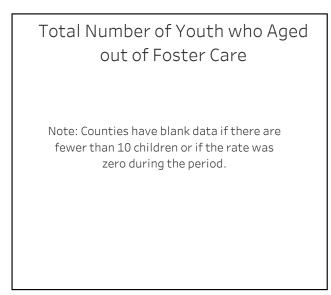


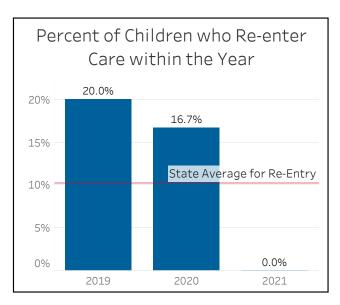


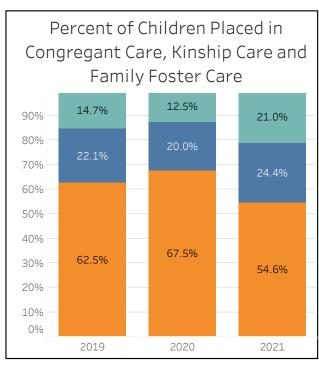
Logan County

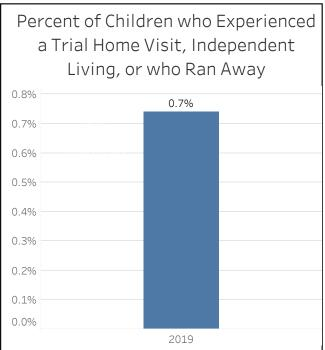
Every child deserves to be listened to.

Youth who have been in foster care said the most effective performance measures should be captured from youth themselves. Ask them: Do you feel safe in your placement? How would you rate your relationship with your caseworker? Are you aware of the Foster Youth Bill of Rights? Responses to these questions should be measured at the county-level and included alongside other measures when evaluating the impact of reforms.









Placement Category

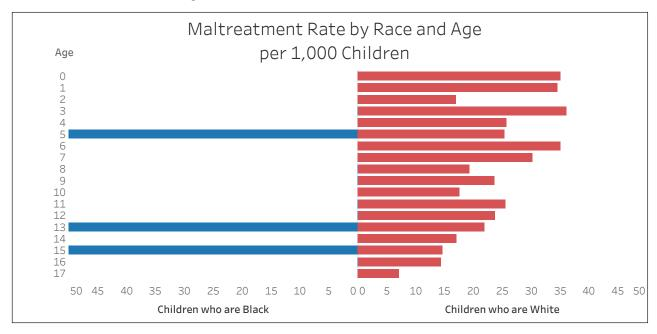
Kinship Care
Congregate Care
Family Foster Care

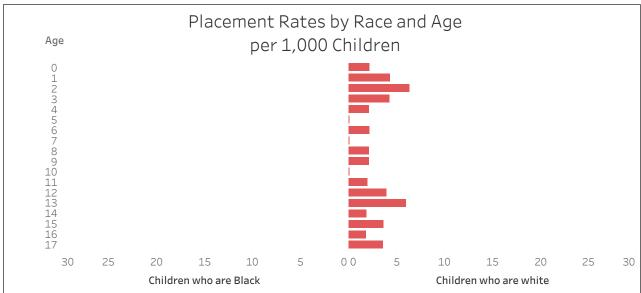
Placement Type
■ Independent Living

Logan County

Racial equity must remain central.

Rates of maltreatment and placement by age and race show disparities among children who are Black and white. Reforms must address racial equity and be evaluated for different demographics. Not only race and ethnicity, but age, sexuality, gender, and disabilities are all characteristics that are important to recognize and drill into. Racial disparity measures indicate there is an opportunity to address racial biases through initiatives like reflective consultation.









Lorain County

Are child welfare reforms having an impact? Read the full report to learn more about performance measures and hear perspectives from youth with lived experience in foster care.

https://cdfohio.org/policy/resources/kids-count/kids-count-databooks/

Child Population: 67,504 Children in Care: 189 Maltreatment Recurrence Rate: 5.4%

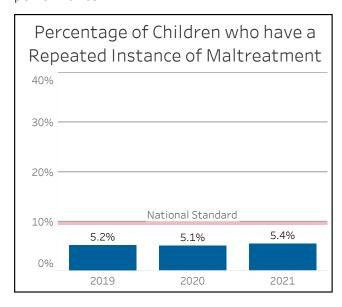
Black:11%

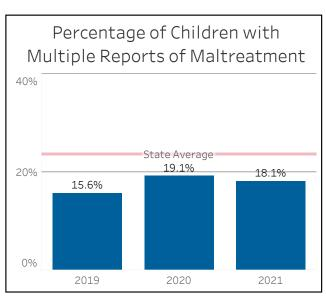
Hispanic: 16% Rate of Maltreatment: 7.1 Re-entry Rate: 22.4%

White: 80% Placement Rate: 2.8 Report Recurrence Rate: 18.1%

First and foremost, keep children safe.

This profile includes key indicators that measure how well communities are doing in ensuring the safety, permanency, stability and equity of children and youth who experience maltreatment. The measures are important but they don't tell the whole story. Youth with lived experience have spoken: Ohio must systematically capture youth experiences from their own perspective to measure performance.

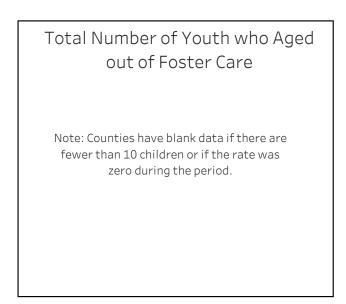


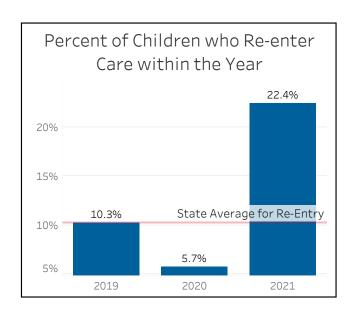


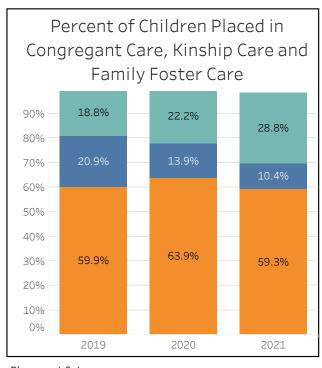
Lorain County

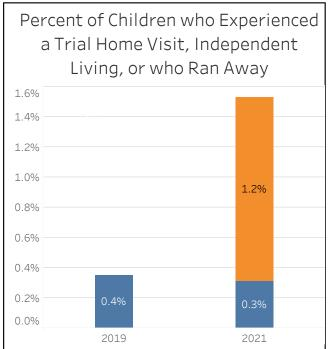
Every child deserves to be listened to.

Youth who have been in foster care said the most effective performance measures should be captured from youth themselves. Ask them: Do you feel safe in your placement? How would you rate your relationship with your caseworker? Are you aware of the Foster Youth Bill of Rights? Responses to these questions should be measured at the county-level and included alongside other measures when evaluating the impact of reforms.









Placement Category

■ Kinship Care

■ Congregate Care

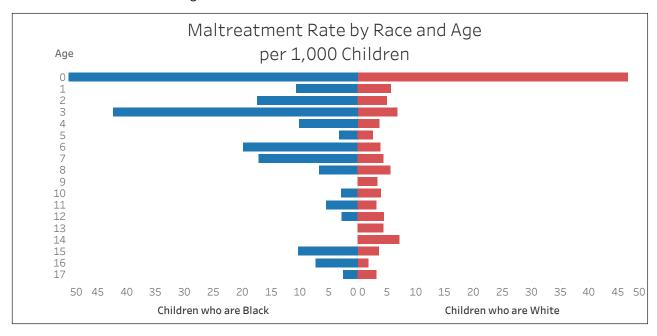
■ Family Foster Care

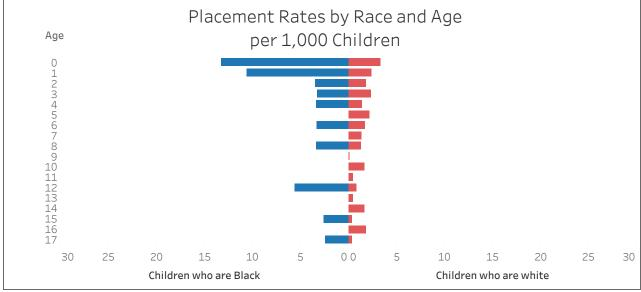
Placement Type
Children who run away
Independent Living

Lorain County

Racial equity must remain central.

Rates of maltreatment and placement by age and race show disparities among children who are Black and white. Reforms must address racial equity and be evaluated for different demographics. Not only race and ethnicity, but age, sexuality, gender, and disabilities are all characteristics that are important to recognize and drill into. Racial disparity measures indicate there is an opportunity to address racial biases through initiatives like reflective consultation.







IN CHILD WELFARE

Lucas County

Are child welfare reforms having an impact? Read the full report to learn more about performance measures and hear perspectives from youth with lived experience in foster care.

https://cdfohio.org/policy/resources/kids-count/kids-count-databooks/

Child Population: 98,307 Children in Care: 1,063 Maltreatment Recurrence Rate: 9.8%

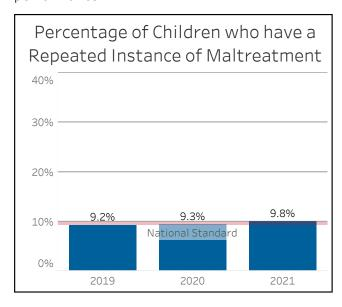
Black:25%

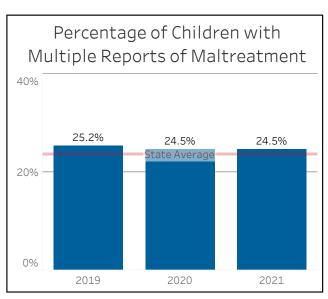
Hispanic: 12% Rate of Maltreatment: 13.7 Re-entry Rate: 11.5%

White: 65% Placement Rate: 10.8 Report Recurrence Rate: 24.5%

First and foremost, keep children safe.

This profile includes key indicators that measure how well communities are doing in ensuring the safety, permanency, stability and equity of children and youth who experience maltreatment. The measures are important but they don't tell the whole story. Youth with lived experience have spoken: Ohio must systematically capture youth experiences from their own perspective to measure performance.

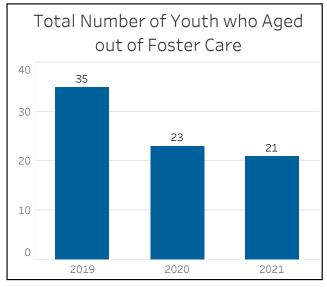


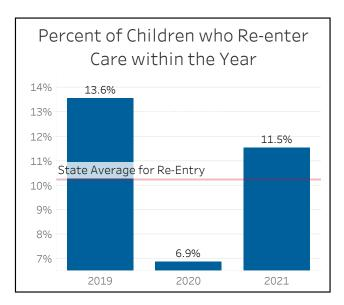


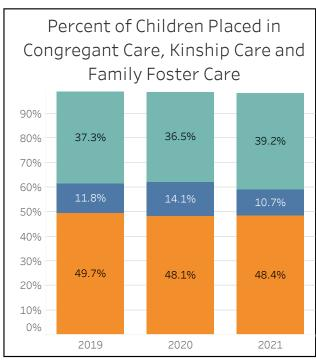
Lucas County

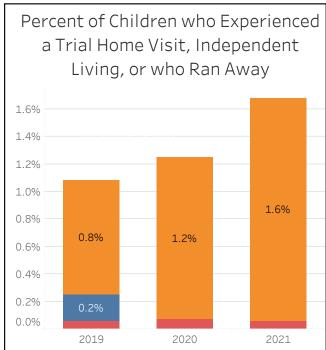
Every child deserves to be listened to.

Youth who have been in foster care said the most effective performance measures should be captured from youth themselves. Ask them: Do you feel safe in your placement? How would you rate your relationship with your caseworker? Are you aware of the Foster Youth Bill of Rights? Responses to these questions should be measured at the county-level and included alongside other measures when evaluating the impact of reforms.









Placement Category

■ Kinship Care

■ Congregate Care

■ Family Foster Care

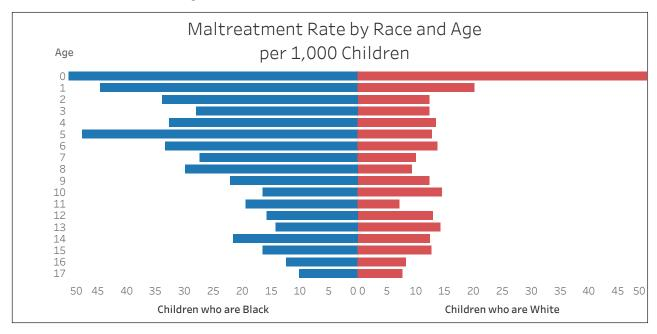
Placement Type
Children who run away
Independent Living
Trial Home Visit

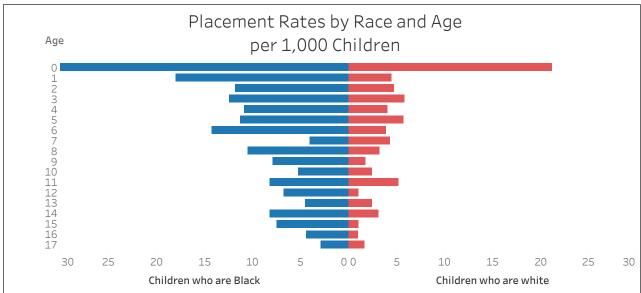
Page 2 of 3

Lucas County

Racial equity must remain central.

Rates of maltreatment and placement by age and race show disparities among children who are Black and white. Reforms must address racial equity and be evaluated for different demographics. Not only race and ethnicity, but age, sexuality, gender, and disabilities are all characteristics that are important to recognize and drill into. Racial disparity measures indicate there is an opportunity to address racial biases through initiatives like reflective consultation.









Madison County

Are child welfare reforms having an impact? Read the full report to learn more about performance measures and hear perspectives from youth with lived experience in foster care.

https://cdfohio.org/policy/resources/kids-count/kids-count-databooks/

Child Population: 9,062

Children in Care: 32

Maltreatment Recurrence Rate: 7.0%

Black: 4%

Hispanic: 4%

Rate of Maltreatment: 4.4

Re-entry Rate: 10.0%

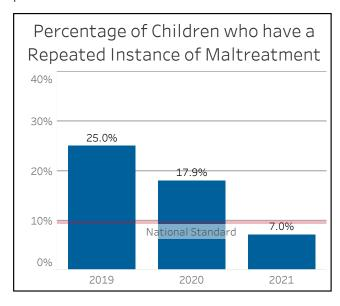
White: **89**%

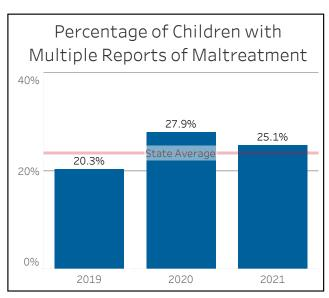
Placement Rate: 3.5

Report Recurrence Rate: 25.1%

First and foremost, keep children safe.

This profile includes key indicators that measure how well communities are doing in ensuring the safety, permanency, stability and equity of children and youth who experience maltreatment. The measures are important but they don't tell the whole story. Youth with lived experience have spoken: Ohio must systematically capture youth experiences from their own perspective to measure performance.



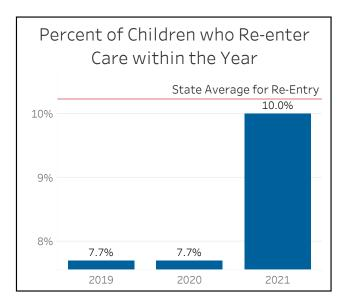


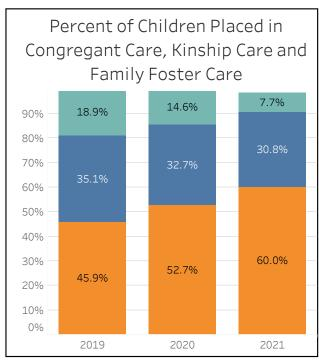
Madison County

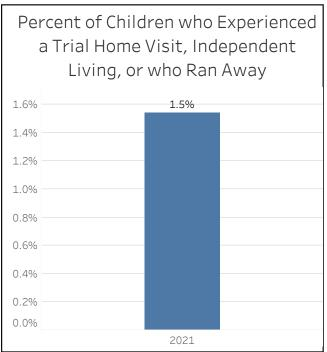
Every child deserves to be listened to.

Youth who have been in foster care said the most effective performance measures should be captured from youth themselves. Ask them: Do you feel safe in your placement? How would you rate your relationship with your caseworker? Are you aware of the Foster Youth Bill of Rights? Responses to these questions should be measured at the county-level and included alongside other measures when evaluating the impact of reforms.









Placement Category

■ Kinship Care

■ Congregate Care

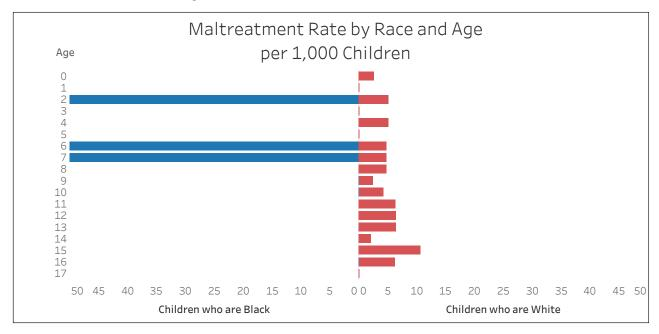
■ Family Foster Care

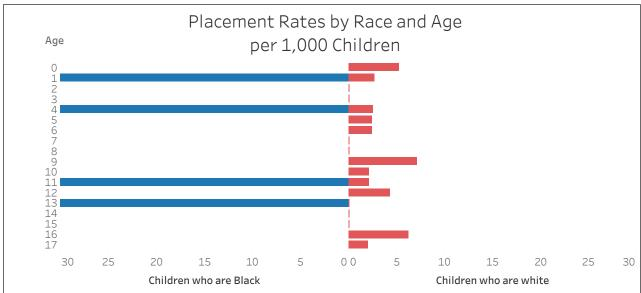
Placement Type
■ Independent Living

Madison County

Racial equity must remain central.

Rates of maltreatment and placement by age and race show disparities among children who are Black and white. Reforms must address racial equity and be evaluated for different demographics. Not only race and ethnicity, but age, sexuality, gender, and disabilities are all characteristics that are important to recognize and drill into. Racial disparity measures indicate there is an opportunity to address racial biases through initiatives like reflective consultation.









Mahoning County

Are child welfare reforms having an impact? Read the full report to learn more about performance measures and hear perspectives from youth with lived experience in foster care.

https://cdfohio.org/policy/resources/kids-count/kids-count-databooks/

Child Population: 45,472 Children in Care: 458 Maltreatment Recurrence Rate: 2.6%

Black:22%

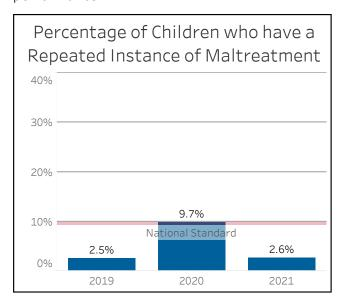
Hispanic: 10%

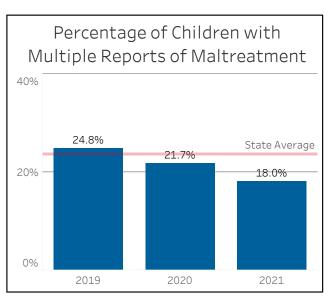
Rate of Maltreatment: 2.7 Re-entry Rate: 10.2%

White: 71% Placement Rate: 10.1 Report Recurrence Rate: 18.0%

First and foremost, keep children safe.

This profile includes key indicators that measure how well communities are doing in ensuring the safety, permanency, stability and equity of children and youth who experience maltreatment. The measures are important but they don't tell the whole story. Youth with lived experience have spoken: Ohio must systematically capture youth experiences from their own perspective to measure performance.

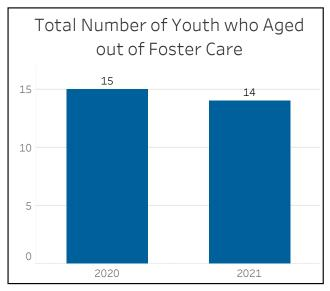


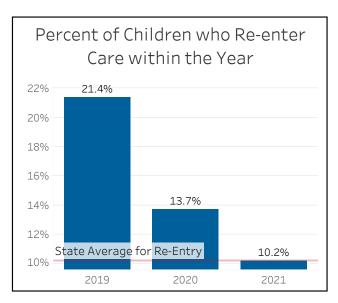


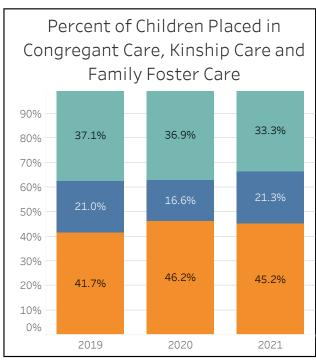
Mahoning County

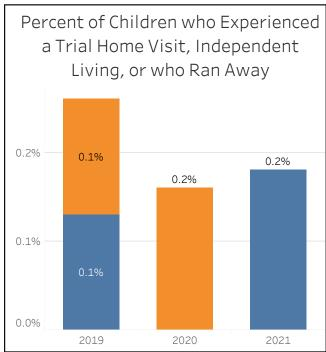
Every child deserves to be listened to.

Youth who have been in foster care said the most effective performance measures should be captured from youth themselves. Ask them: Do you feel safe in your placement? How would you rate your relationship with your caseworker? Are you aware of the Foster Youth Bill of Rights? Responses to these questions should be measured at the county-level and included alongside other measures when evaluating the impact of reforms.









Placement Category

■ Kinship Care

■ Congregate Care

■ Family Foster Care

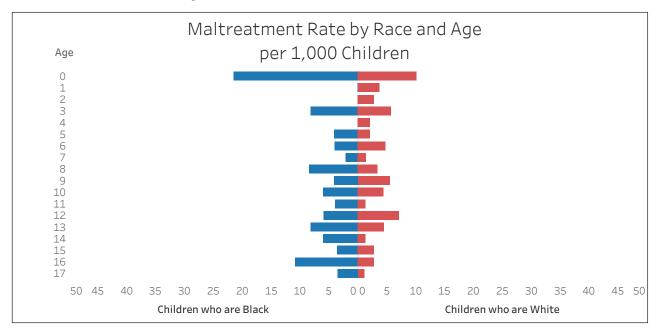
Children who run awayIndependent Living

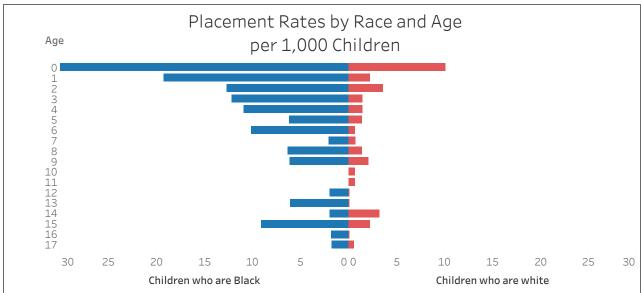
Placement Type

Mahoning County

Racial equity must remain central.

Rates of maltreatment and placement by age and race show disparities among children who are Black and white. Reforms must address racial equity and be evaluated for different demographics. Not only race and ethnicity, but age, sexuality, gender, and disabilities are all characteristics that are important to recognize and drill into. Racial disparity measures indicate there is an opportunity to address racial biases through initiatives like reflective consultation.









Marion County

Are child welfare reforms having an impact? Read the full report to learn more about performance measures and hear perspectives from youth with lived experience in foster care.

https://cdfohio.org/policy/resources/kids-count/kids-count-databooks/

Child Population: 13,702 Children in Care: 133 Maltreatment Recurrence Rate: 17.0%

Black: 4%

White: 90%

Hispanic: 5%

Rate of Maltreatment: 29.6

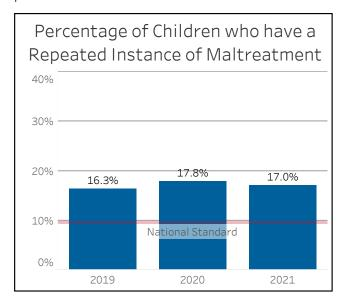
Placement Rate: 9.7

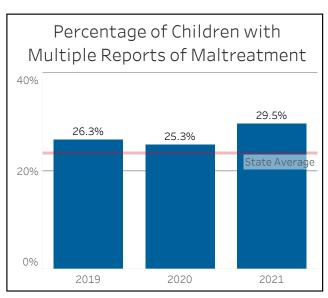
Re-entry Rate: 8.3%

Report Recurrence Rate: 29.5%

First and foremost, keep children safe.

This profile includes key indicators that measure how well communities are doing in ensuring the safety, permanency, stability and equity of children and youth who experience maltreatment. The measures are important but they don't tell the whole story. Youth with lived experience have spoken: Ohio must systematically capture youth experiences from their own perspective to measure performance.



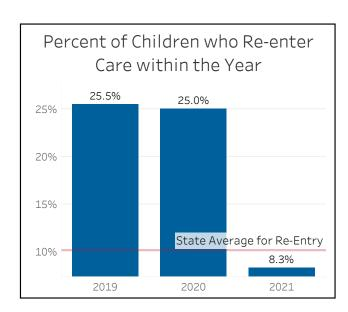


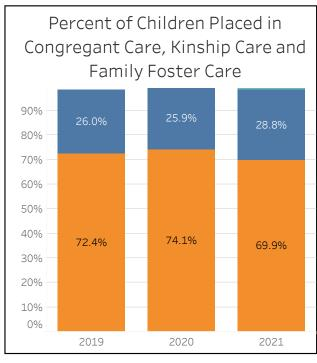
Marion County

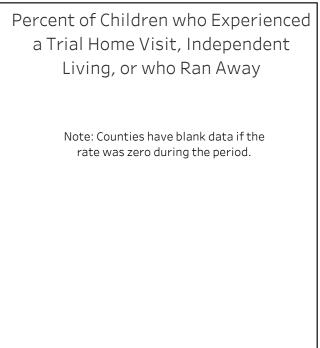
Every child deserves to be listened to.

Youth who have been in foster care said the most effective performance measures should be captured from youth themselves. Ask them: Do you feel safe in your placement? How would you rate your relationship with your caseworker? Are you aware of the Foster Youth Bill of Rights? Responses to these questions should be measured at the county-level and included alongside other measures when evaluating the impact of reforms.









Placement Category

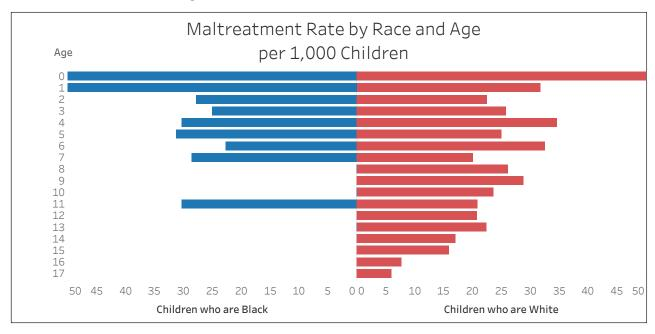
Kinship Care
Congregate Care
Family Foster Care

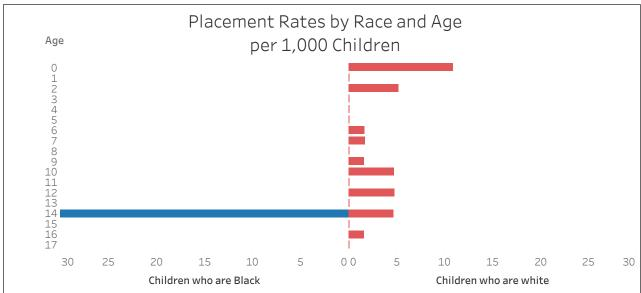
Placement Type

Marion County

Racial equity must remain central.

Rates of maltreatment and placement by age and race show disparities among children who are Black and white. Reforms must address racial equity and be evaluated for different demographics. Not only race and ethnicity, but age, sexuality, gender, and disabilities are all characteristics that are important to recognize and drill into. Racial disparity measures indicate there is an opportunity to address racial biases through initiatives like reflective consultation.









Medina County

Are child welfare reforms having an impact? Read the full report to learn more about performance measures and hear perspectives from youth with lived experience in foster care.

https://cdfohio.org/policy/resources/kids-count/kids-count-databooks/

Child Population: 39,577 Children in Care: 135 Maltreatment Recurrence Rate: 17.4%

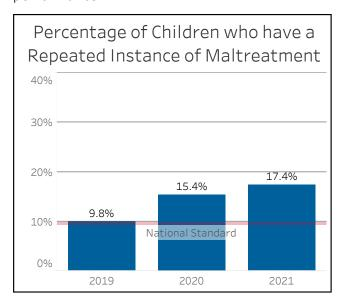
Black: 2%

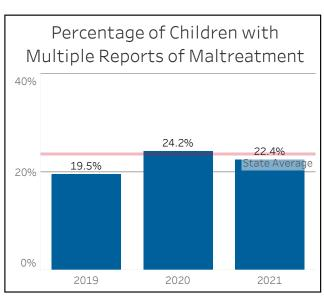
Hispanic: 4% Rate of Maltreatment: 7.4 Re-entry Rate: 2.0%

White: 94% Placement Rate: 3.4 Report Recurrence Rate: 22.4%

First and foremost, keep children safe.

This profile includes key indicators that measure how well communities are doing in ensuring the safety, permanency, stability and equity of children and youth who experience maltreatment. The measures are important but they don't tell the whole story. Youth with lived experience have spoken: Ohio must systematically capture youth experiences from their own perspective to measure performance.

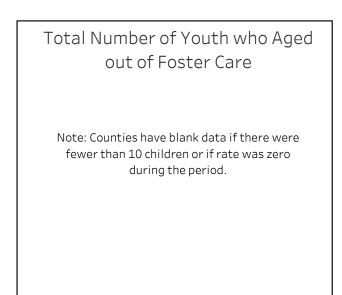


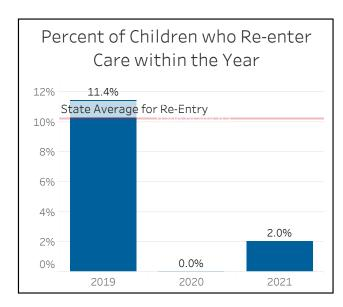


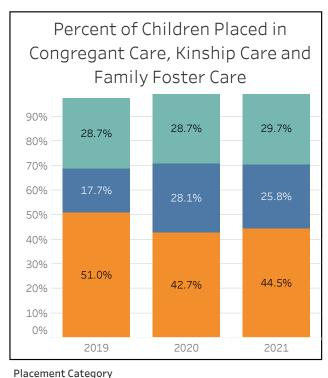
Medina County

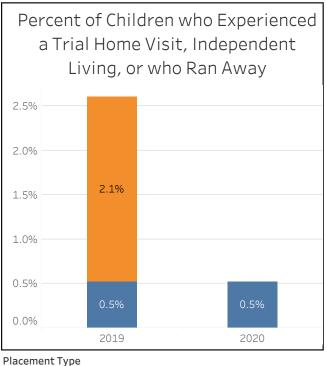
Every child deserves to be listened to.

Youth who have been in foster care said the most effective performance measures should be captured from youth themselves. Ask them: Do you feel safe in your placement? How would you rate your relationship with your caseworker? Are you aware of the Foster Youth Bill of Rights? Responses to these questions should be measured at the county-level and included alongside other measures when evaluating the impact of reforms.









Kinship CareCongregate CareFamily Foster Care

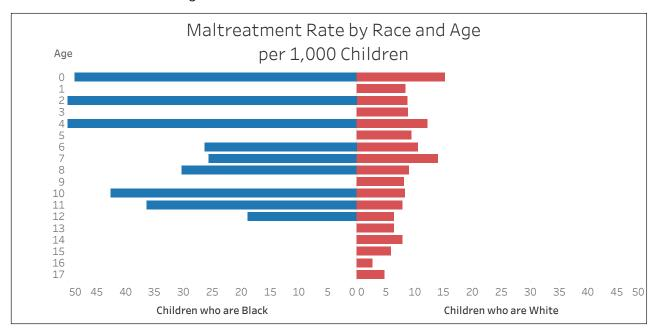
Children who run away

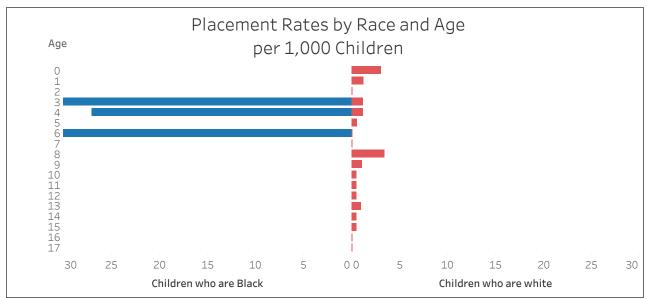
Independent Living

Medina County

Racial equity must remain central.

Rates of maltreatment and placement by age and race show disparities among children who are Black and white. Reforms must address racial equity and be evaluated for different demographics. Not only race and ethnicity, but age, sexuality, gender, and disabilities are all characteristics that are important to recognize and drill into. Racial disparity measures indicate there is an opportunity to address racial biases through initiatives like reflective consultation.







IN CHILD WELFARE

Meigs County

Are child welfare reforms having an impact? Read the full report to learn more about performance measures and hear perspectives from youth with lived experience in foster care.

https://cdfohio.org/policy/resources/kids-count/kids-count-databooks/

Child Population: 4,823

Children in Care: 64

Maltreatment Recurrence Rate: 13.9%

Black: 1%

Hispanic: 1%

Rate of Maltreatment: 20.3

Re-entry Rate: 4.5%

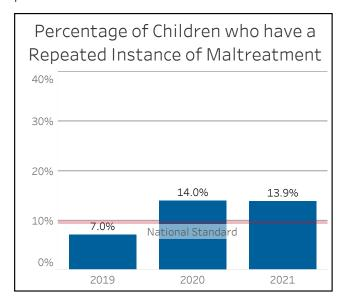
White: 96%

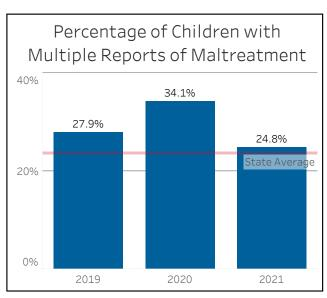
Placement Rate: 13.3

Report Recurrence Rate: 24.8%

First and foremost, keep children safe.

This profile includes key indicators that measure how well communities are doing in ensuring the safety, permanency, stability and equity of children and youth who experience maltreatment. The measures are important but they don't tell the whole story. Youth with lived experience have spoken: Ohio must systematically capture youth experiences from their own perspective to measure performance.




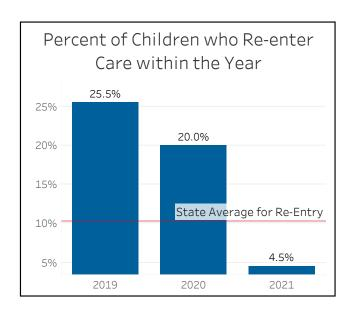


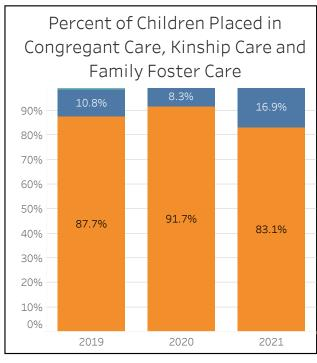
Meigs County

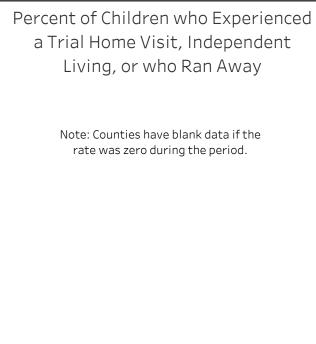
Every child deserves to be listened to.

Youth who have been in foster care said the most effective performance measures should be captured from youth themselves. Ask them: Do you feel safe in your placement? How would you rate your relationship with your caseworker? Are you aware of the Foster Youth Bill of Rights? Responses to these questions should be measured at the county-level and included alongside other measures when evaluating the impact of reforms.









Placement Category

■ Kinship Care

■ Congregate Care

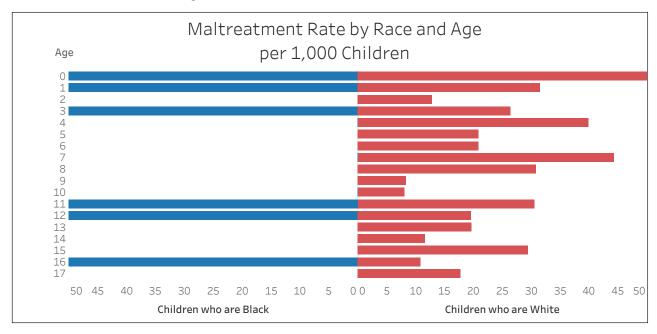
■ Family Foster Care

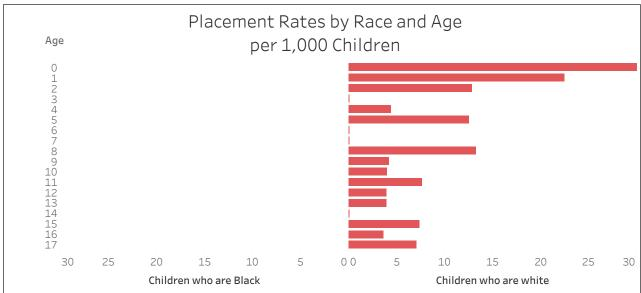
Placement Type

Meigs County

Racial equity must remain central.

Rates of maltreatment and placement by age and race show disparities among children who are Black and white. Reforms must address racial equity and be evaluated for different demographics. Not only race and ethnicity, but age, sexuality, gender, and disabilities are all characteristics that are important to recognize and drill into. Racial disparity measures indicate there is an opportunity to address racial biases through initiatives like reflective consultation.









Mercer County

Are child welfare reforms having an impact? Read the full report to learn more about performance measures and hear perspectives from youth with lived experience in foster care.

https://cdfohio.org/policy/resources/kids-count/kids-count-databooks/

Child Population: 10,652 Children in Care: 52 Maltreatment Recurrence Rate: 9.4%

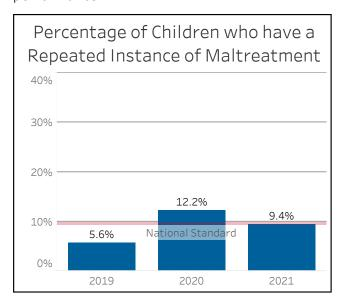
Black: 1%

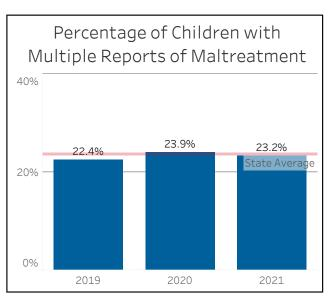
Hispanic: 3% Rate of Maltreatment: 4.4 Re-entry Rate: 8.7%

White: 94% Placement Rate: 4.9 Report Recurrence Rate: 23.2%

First and foremost, keep children safe.

This profile includes key indicators that measure how well communities are doing in ensuring the safety, permanency, stability and equity of children and youth who experience maltreatment. The measures are important but they don't tell the whole story. Youth with lived experience have spoken: Ohio must systematically capture youth experiences from their own perspective to measure performance.

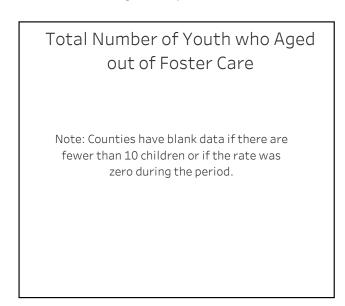


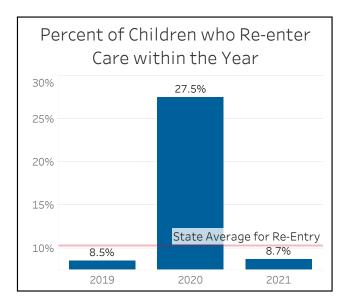


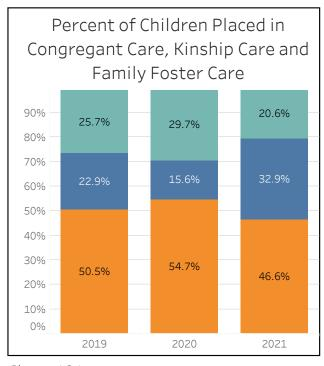
Mercer County

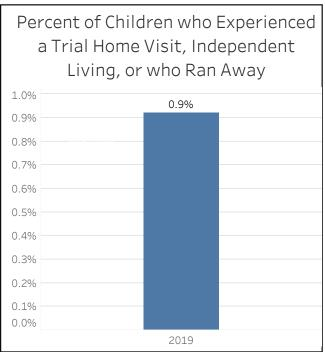
Every child deserves to be listened to.

Youth who have been in foster care said the most effective performance measures should be captured from youth themselves. Ask them: Do you feel safe in your placement? How would you rate your relationship with your caseworker? Are you aware of the Foster Youth Bill of Rights? Responses to these questions should be measured at the county-level and included alongside other measures when evaluating the impact of reforms.









Placement Category

■ Kinship Care

■ Congregate Care

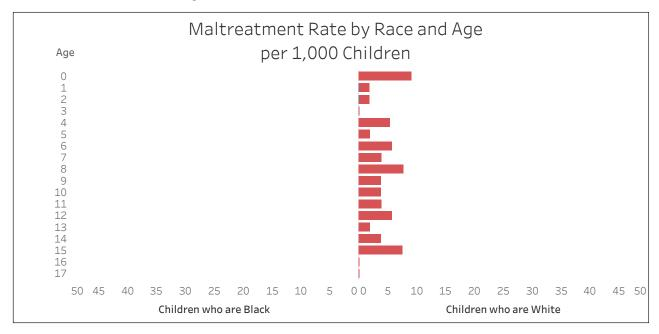
■ Family Foster Care

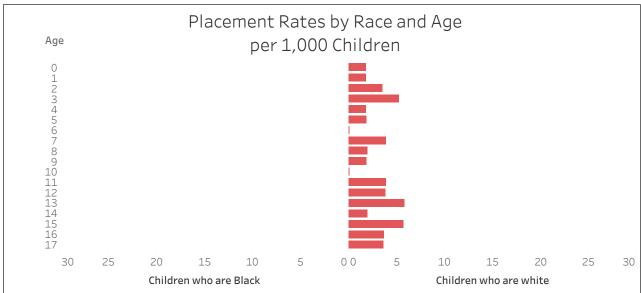
Placement Type
■ Independent Living

Mercer County

Racial equity must remain central.

Rates of maltreatment and placement by age and race show disparities among children who are Black and white. Reforms must address racial equity and be evaluated for different demographics. Not only race and ethnicity, but age, sexuality, gender, and disabilities are all characteristics that are important to recognize and drill into. Racial disparity measures indicate there is an opportunity to address racial biases through initiatives like reflective consultation.







IN CHILD WELFARE

Miami County

Are child welfare reforms having an impact? Read the full report to learn more about performance measures and hear perspectives from youth with lived experience in foster care.

https://cdfohio.org/policy/resources/kids-count/kids-count-databooks/

Child Population: 24,552 Children in Care: 95 Maltreatment Recurrence Rate: 9.2%

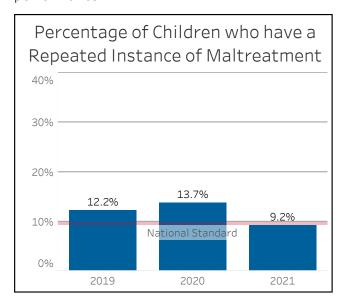
Black: 3%

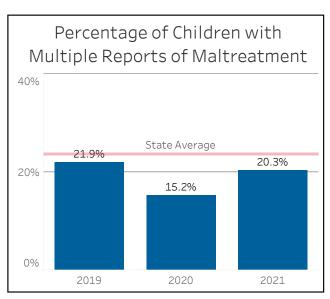
Hispanic: 3% Rate of Maltreatment: 3.6 Re-entry Rate: 10.3%

White: 90% Placement Rate: 3.9 Report Recurrence Rate: 20.3%

First and foremost, keep children safe.

This profile includes key indicators that measure how well communities are doing in ensuring the safety, permanency, stability and equity of children and youth who experience maltreatment. The measures are important but they don't tell the whole story. Youth with lived experience have spoken: Ohio must systematically capture youth experiences from their own perspective to measure performance.




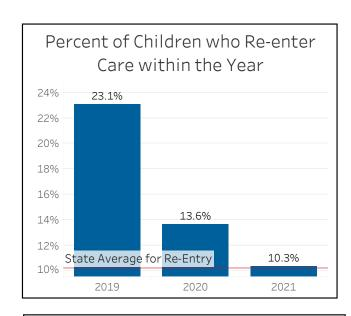


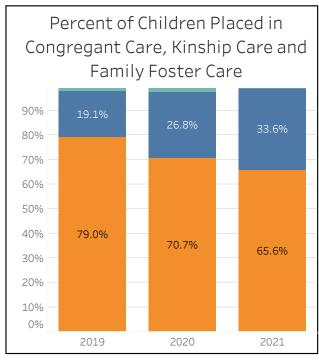
Miami County

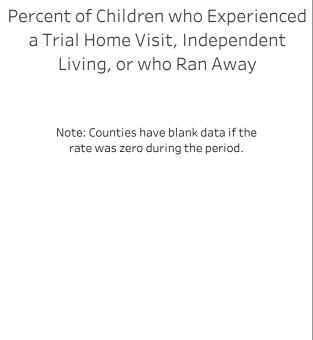
Every child deserves to be listened to.

Youth who have been in foster care said the most effective performance measures should be captured from youth themselves. Ask them: Do you feel safe in your placement? How would you rate your relationship with your caseworker? Are you aware of the Foster Youth Bill of Rights? Responses to these questions should be measured at the county-level and included alongside other measures when evaluating the impact of reforms.









Placement Category

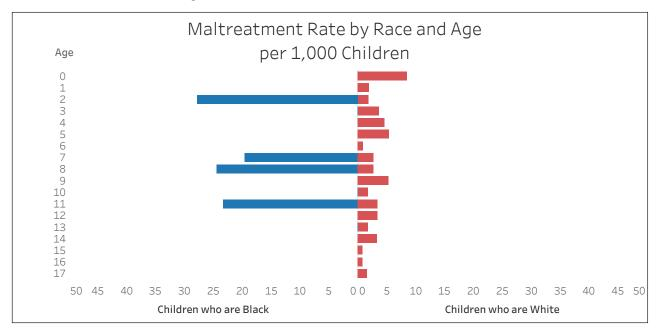
Kinship Care
Congregate Care
Family Foster Care

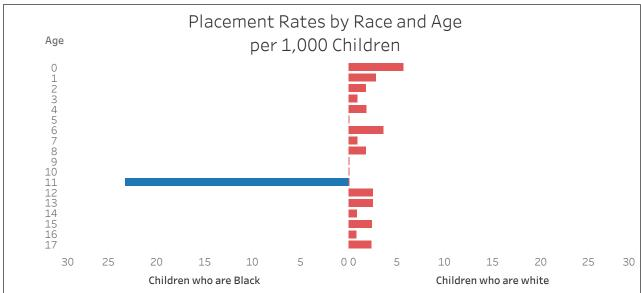
Placement Type

Miami County

Racial equity must remain central.

Rates of maltreatment and placement by age and race show disparities among children who are Black and white. Reforms must address racial equity and be evaluated for different demographics. Not only race and ethnicity, but age, sexuality, gender, and disabilities are all characteristics that are important to recognize and drill into. Racial disparity measures indicate there is an opportunity to address racial biases through initiatives like reflective consultation.









Monroe County

Are child welfare reforms having an impact? Read the full report to learn more about performance measures and hear perspectives from youth with lived experience in foster care.

https://cdfohio.org/policy/resources/kids-count/kids-count-databooks/

Child Population: 2,723

Children in Care: 20

Maltreatment Recurrence Rate: 0.0%

Black: 1%

Hispanic: 2%

Rate of Maltreatment: 7.0

Re-entry Rate: 9.1%

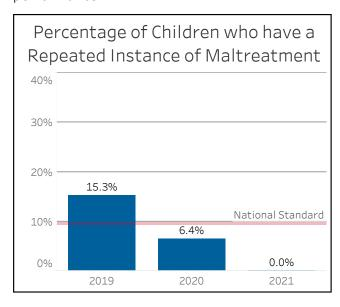
White: 97%

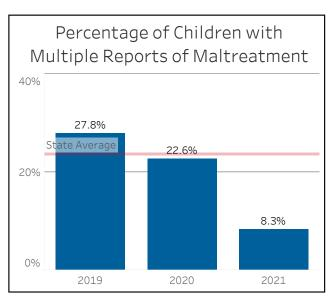
Placement Rate: 7.3

Report Recurrence Rate: 8.3%

First and foremost, keep children safe.

This profile includes key indicators that measure how well communities are doing in ensuring the safety, permanency, stability and equity of children and youth who experience maltreatment. The measures are important but they don't tell the whole story. Youth with lived experience have spoken: Ohio must systematically capture youth experiences from their own perspective to measure performance.




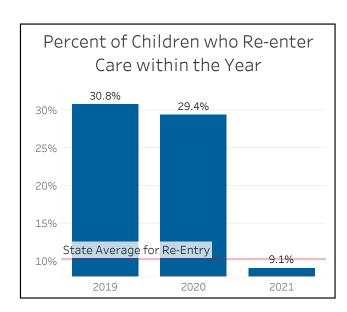


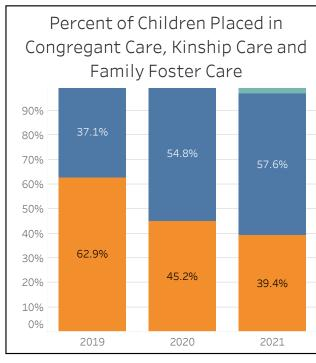
Monroe County

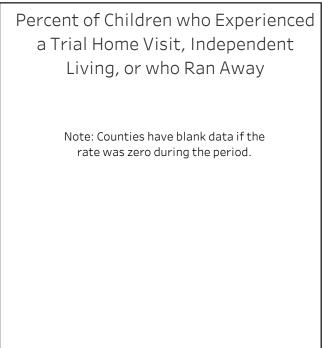
Every child deserves to be listened to.

Youth who have been in foster care said the most effective performance measures should be captured from youth themselves. Ask them: Do you feel safe in your placement? How would you rate your relationship with your caseworker? Are you aware of the Foster Youth Bill of Rights? Responses to these questions should be measured at the county-level and included alongside other measures when evaluating the impact of reforms.









Placement Category

■ Kinship Care

■ Congregate Care

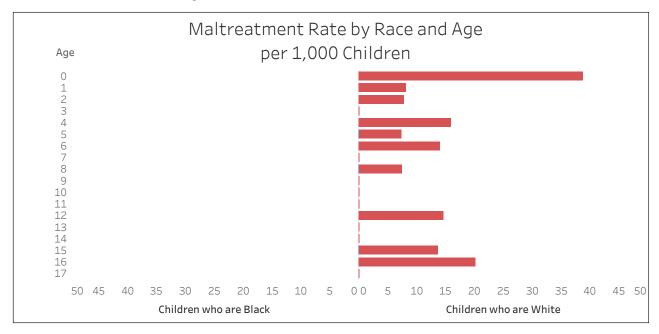
■ Family Foster Care

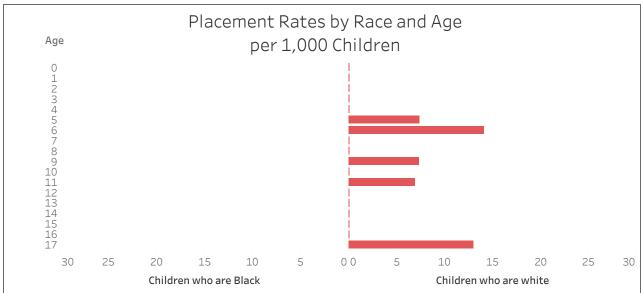
Placement Type

Monroe County

Racial equity must remain central.

Rates of maltreatment and placement by age and race show disparities among children who are Black and white. Reforms must address racial equity and be evaluated for different demographics. Not only race and ethnicity, but age, sexuality, gender, and disabilities are all characteristics that are important to recognize and drill into. Racial disparity measures indicate there is an opportunity to address racial biases through initiatives like reflective consultation.









Montgomery County

Are child welfare reforms having an impact? Read the full report to learn more about performance measures and hear perspectives from youth with lived experience in foster care.

https://cdfohio.org/policy/resources/kids-count/kids-count-databooks/

Child Population: 116,707 Children in Care: 1,012 Maltreatment Recurrence Rate: 12.9%

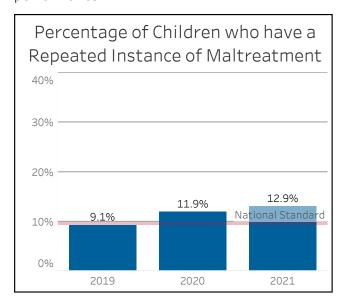
Black:25%

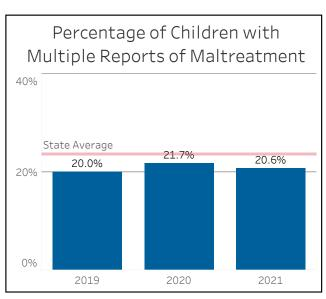
Hispanic: 5% Rate of Maltreatment: 8.7 Re-entry Rate: 16.3%

White: 66% Placement Rate: 8.7 Report Recurrence Rate: 20.6%

First and foremost, keep children safe.

This profile includes key indicators that measure how well communities are doing in ensuring the safety, permanency, stability and equity of children and youth who experience maltreatment. The measures are important but they don't tell the whole story. Youth with lived experience have spoken: Ohio must systematically capture youth experiences from their own perspective to measure performance.

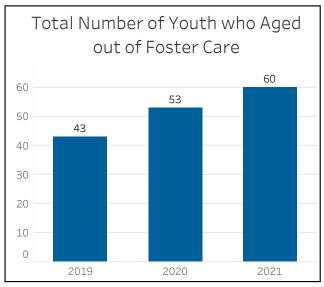


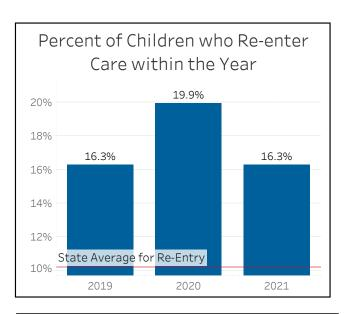


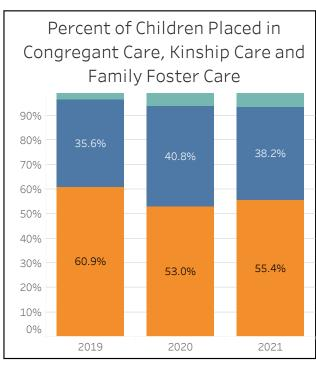
Montgomery County

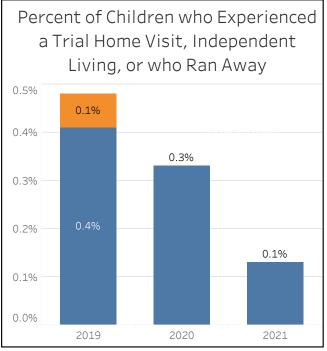
Every child deserves to be listened to.

Youth who have been in foster care said the most effective performance measures should be captured from youth themselves. Ask them: Do you feel safe in your placement? How would you rate your relationship with your caseworker? Are you aware of the Foster Youth Bill of Rights? Responses to these questions should be measured at the county-level and included alongside other measures when evaluating the impact of reforms.









Placement Category

■ Kinship Care

■ Congregate Care

■ Family Foster Care

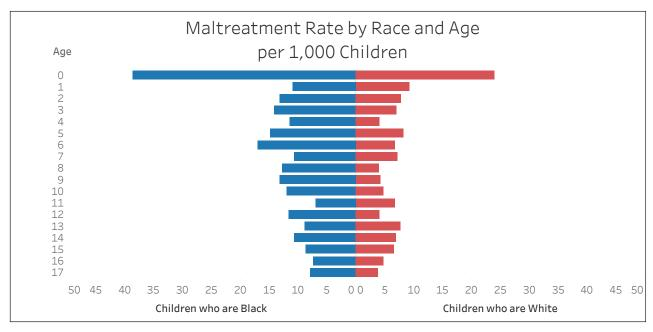
Children who run awayIndependent Living

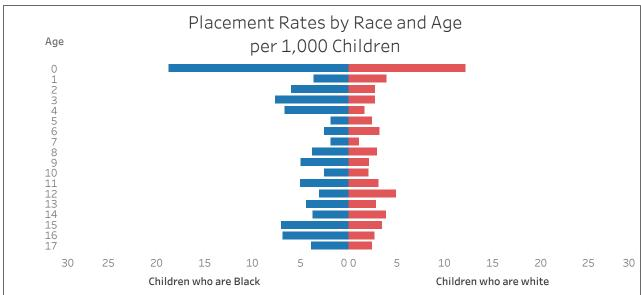
Placement Type

Montgomery County

Racial equity must remain central.

Rates of maltreatment and placement by age and race show disparities among children who are Black and white. Reforms must address racial equity and be evaluated for different demographics. Not only race and ethnicity, but age, sexuality, gender, and disabilities are all characteristics that are important to recognize and drill into. Racial disparity measures indicate there is an opportunity to address racial biases through initiatives like reflective consultation.









Morgan County

Are child welfare reforms having an impact? Read the full report to learn more about performance measures and hear perspectives from youth with lived experience in foster care.

https://cdfohio.org/policy/resources/kids-count/kids-count-databooks/

Child Population: 2,987

Children in Care: 28

Maltreatment Recurrence Rate: 0.0%

Black: 3%

Hispanic: 2% Rate of Maltreatment: 4.7

Re-entry Rate: 0.0%

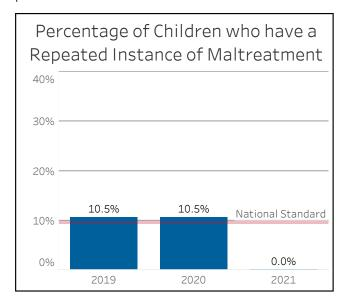
White: 89%

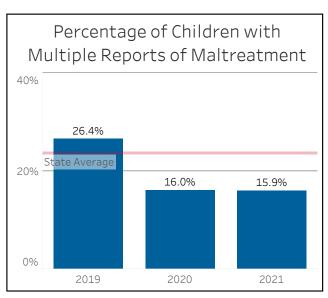
Placement Rate: 9.4

Report Recurrence Rate: 15.9%

First and foremost, keep children safe.

This profile includes key indicators that measure how well communities are doing in ensuring the safety, permanency, stability and equity of children and youth who experience maltreatment. The measures are important but they don't tell the whole story. Youth with lived experience have spoken: Ohio must systematically capture youth experiences from their own perspective to measure performance.





Morgan County

Every child deserves to be listened to.

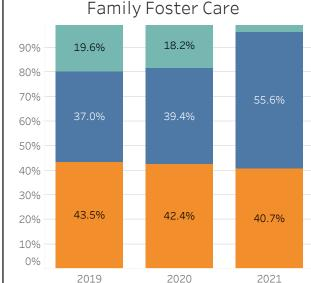
Youth who have been in foster care said the most effective performance measures should be captured from youth themselves. Ask them: Do you feel safe in your placement? How would you rate your relationship with your caseworker? Are you aware of the Foster Youth Bill of Rights? Responses to these questions should be measured at the county-level and included alongside other measures when evaluating the impact of reforms.

Total Number of Youth who Aged out of Foster Care

Note: Counties have blank data if there are fewer than 10 children or if the rate was zero during the period.

Percent of Children who Re-enter Care within the Year State Average for Re-Entry 10% 8% Note: Counties have blank data if the 6% rate was zero during the period. 4% 2% 0.0% 0% 0.0% 0.0% 2019 2021 2020

Percent of Children Placed in Congregant Care, Kinship Care and Family Foster Care



Placement Type



Percent of Children who Experienced

Placement Category

■ Kinship Care

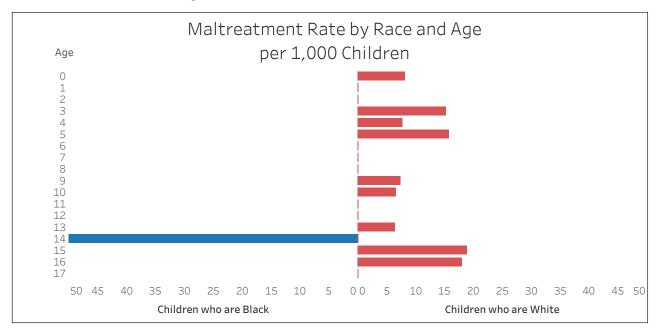
■ Congregate Care

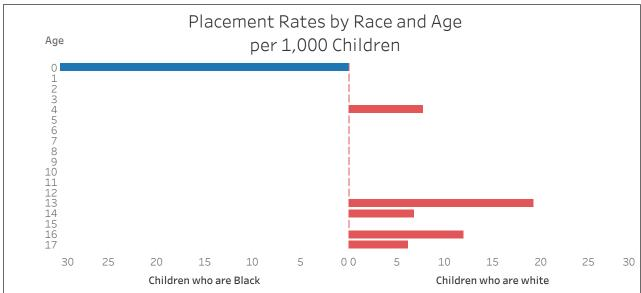
■ Family Foster Care

Morgan County

Racial equity must remain central.

Rates of maltreatment and placement by age and race show disparities among children who are Black and white. Reforms must address racial equity and be evaluated for different demographics. Not only race and ethnicity, but age, sexuality, gender, and disabilities are all characteristics that are important to recognize and drill into. Racial disparity measures indicate there is an opportunity to address racial biases through initiatives like reflective consultation.









Morrow County

Are child welfare reforms having an impact? Read the full report to learn more about performance measures and hear perspectives from youth with lived experience in foster care.

https://cdfohio.org/policy/resources/kids-count/kids-count-databooks/

Child Population: 7,954

Children in Care: 49

Maltreatment Recurrence Rate: 7.1%

Black: 1%

Hispanic: 2%

Rate of Maltreatment: 3.3

Re-entry Rate: 6.3%

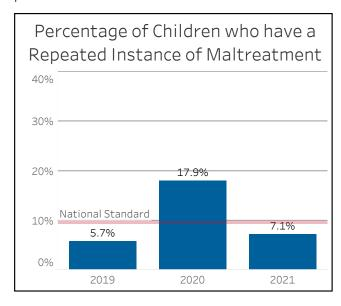
White: 96%

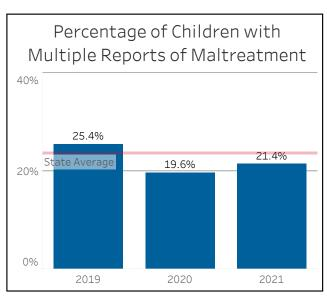
Placement Rate: 6.2

Report Recurrence Rate: 21.4%

First and foremost, keep children safe.

This profile includes key indicators that measure how well communities are doing in ensuring the safety, permanency, stability and equity of children and youth who experience maltreatment. The measures are important but they don't tell the whole story. Youth with lived experience have spoken: Ohio must systematically capture youth experiences from their own perspective to measure performance.

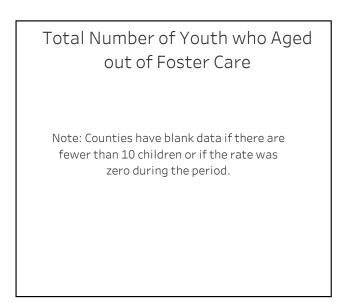


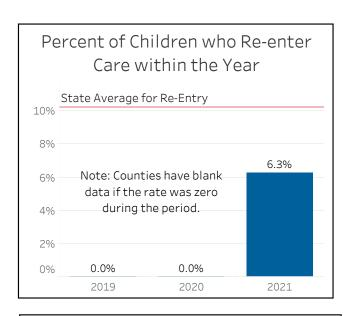


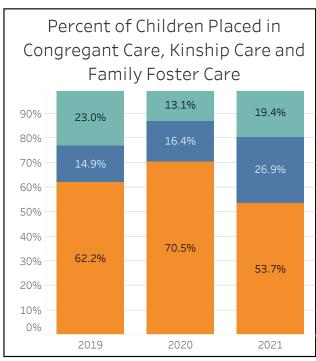
Morrow County

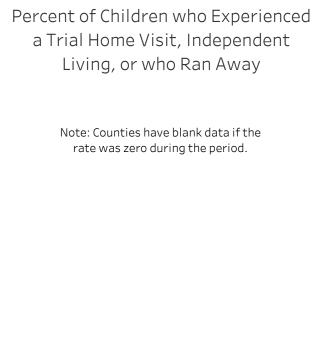
Every child deserves to be listened to.

Youth who have been in foster care said the most effective performance measures should be captured from youth themselves. Ask them: Do you feel safe in your placement? How would you rate your relationship with your caseworker? Are you aware of the Foster Youth Bill of Rights? Responses to these questions should be measured at the county-level and included alongside other measures when evaluating the impact of reforms.









Placement Category

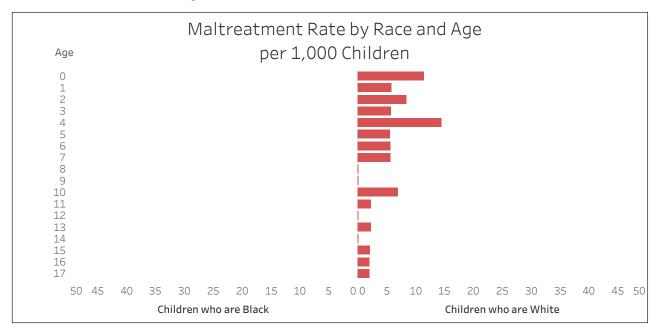
Kinship Care
Congregate Care
Family Foster Care

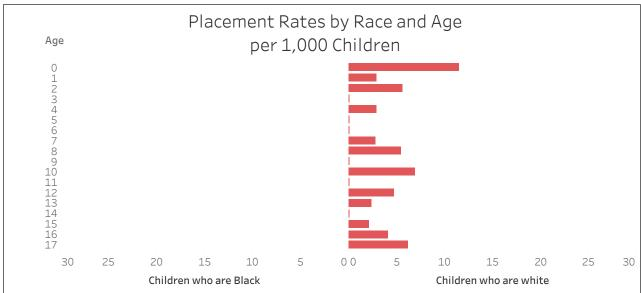
Placement Type

Morrow County

Racial equity must remain central.

Rates of maltreatment and placement by age and race show disparities among children who are Black and white. Reforms must address racial equity and be evaluated for different demographics. Not only race and ethnicity, but age, sexuality, gender, and disabilities are all characteristics that are important to recognize and drill into. Racial disparity measures indicate there is an opportunity to address racial biases through initiatives like reflective consultation.









Muskingum County

Are child welfare reforms having an impact? Read the full report to learn more about performance measures and hear perspectives from youth with lived experience in foster care.

https://cdfohio.org/policy/resources/kids-count/kids-count-databooks/

Child Population: 19,438 Children in Care: 382 Maltreatment Recurrence Rate: 15.0%

Black: 4%

White: 88%

Hispanic: 2%

Rate of Maltreatment: 14.5

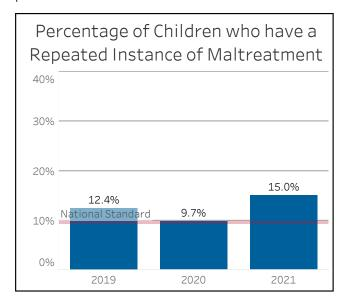
Placement Rate: 19.7

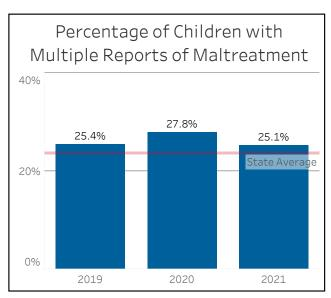
Re-entry Rate: 16.1%

Report Recurrence Rate: 25.1%

First and foremost, keep children safe.

This profile includes key indicators that measure how well communities are doing in ensuring the safety, permanency, stability and equity of children and youth who experience maltreatment. The measures are important but they don't tell the whole story. Youth with lived experience have spoken: Ohio must systematically capture youth experiences from their own perspective to measure performance.

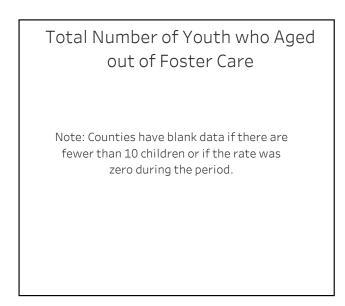


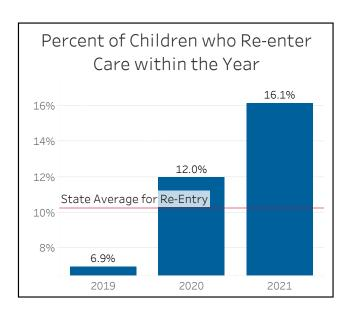


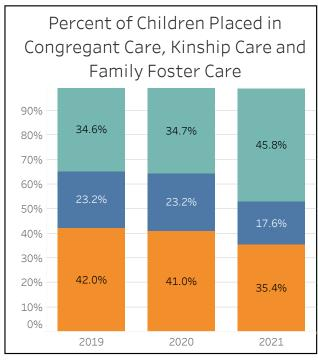
Muskingum County

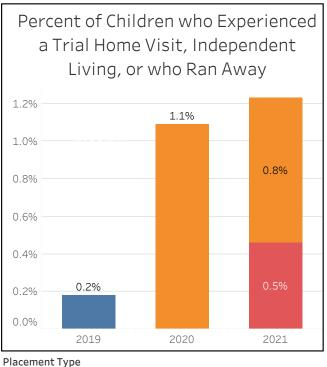
Every child deserves to be listened to.

Youth who have been in foster care said the most effective performance measures should be captured from youth themselves. Ask them: Do you feel safe in your placement? How would you rate your relationship with your caseworker? Are you aware of the Foster Youth Bill of Rights? Responses to these questions should be measured at the county-level and included alongside other measures when evaluating the impact of reforms.









Placement Category

■ Kinship Care

■ Congregate Care

■ Family Foster Care

Page 2 of 3

Children who run away

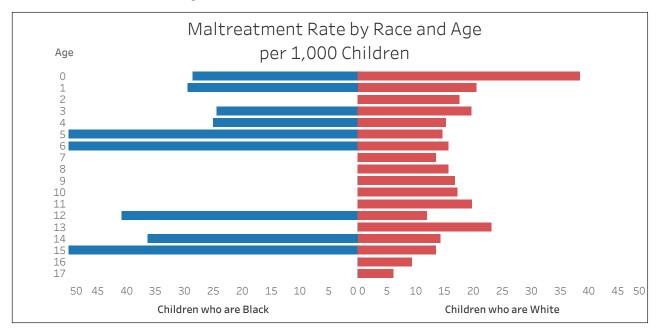
Independent Living

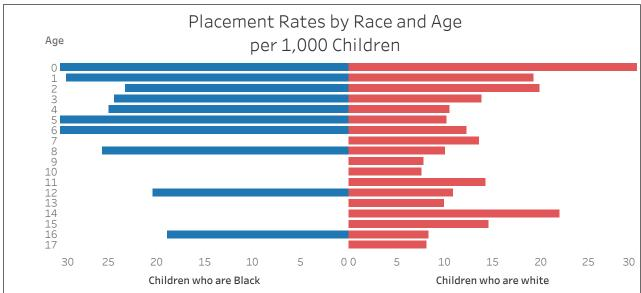
■ Trial Home Visit

Muskingum County

Racial equity must remain central.

Rates of maltreatment and placement by age and race show disparities among children who are Black and white. Reforms must address racial equity and be evaluated for different demographics. Not only race and ethnicity, but age, sexuality, gender, and disabilities are all characteristics that are important to recognize and drill into. Racial disparity measures indicate there is an opportunity to address racial biases through initiatives like reflective consultation.







Measuring Transformation & Elevating Youth Voice



Noble County

Are child welfare reforms having an impact? Read the full report to learn more about performance measures and hear perspectives from youth with lived experience in foster care.

https://cdfohio.org/policy/resources/kids-count/kids-count-databooks/

Child Population: 2,692

Children in Care: 19

Maltreatment Recurrence Rate: 14.3%

Black: 1%

Hispanic: 1%

Rate of Maltreatment: 10.4

Re-entry Rate: 0.0%

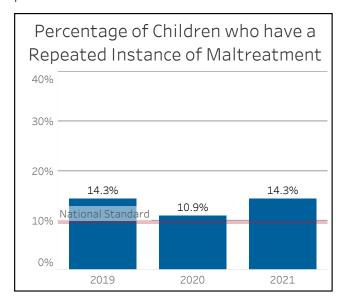
White: 96%

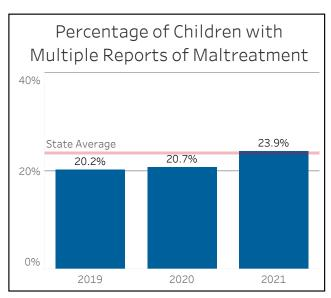
Placement Rate: 7.1

Report Recurrence Rate: 23.9%

First and foremost, keep children safe.

This profile includes key indicators that measure how well communities are doing in ensuring the safety, permanency, stability and equity of children and youth who experience maltreatment. The measures are important but they don't tell the whole story. Youth with lived experience have spoken: Ohio must systematically capture youth experiences from their own perspective to measure performance.

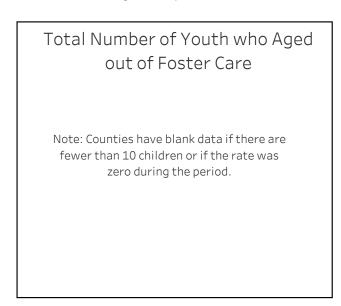


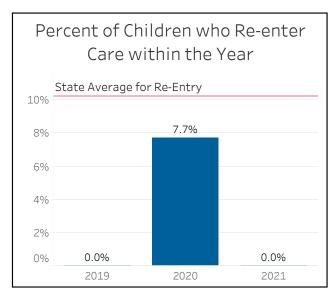


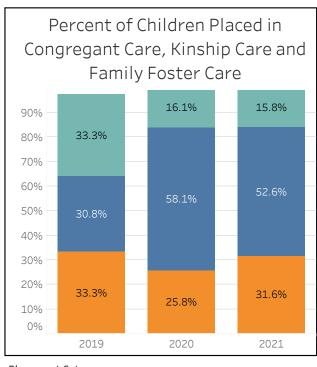
Noble County

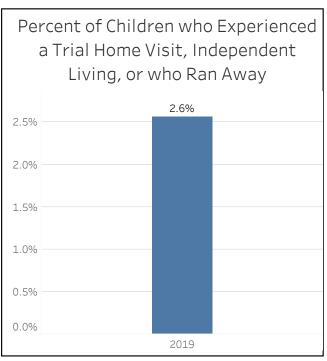
Every child deserves to be listened to.

Youth who have been in foster care said the most effective performance measures should be captured from youth themselves. Ask them: Do you feel safe in your placement? How would you rate your relationship with your caseworker? Are you aware of the Foster Youth Bill of Rights? Responses to these questions should be measured at the county-level and included alongside other measures when evaluating the impact of reforms.









Placement Category

■ Kinship Care

■ Congregate Care

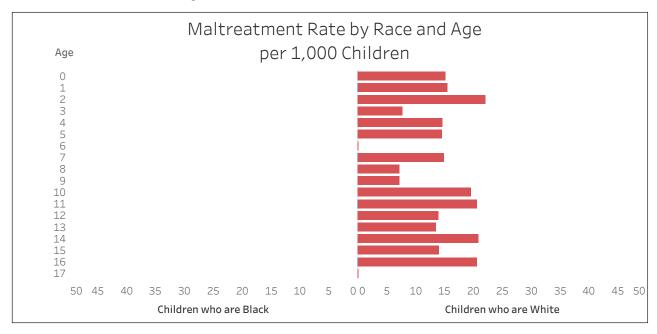
■ Family Foster Care

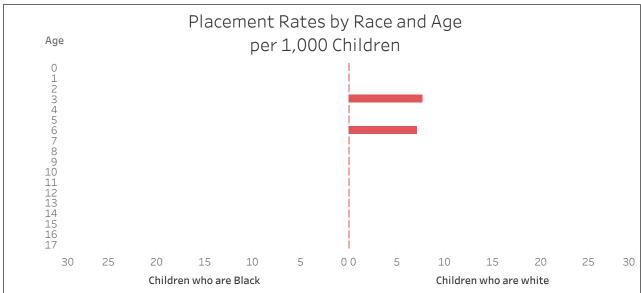
Placement Type
■ Independent Living

Noble County

Racial equity must remain central.

Rates of maltreatment and placement by age and race show disparities among children who are Black and white. Reforms must address racial equity and be evaluated for different demographics. Not only race and ethnicity, but age, sexuality, gender, and disabilities are all characteristics that are important to recognize and drill into. Racial disparity measures indicate there is an opportunity to address racial biases through initiatives like reflective consultation.







Measuring Transformation & Elevating Youth Voice

IN CHILD WELFARE

Ottawa County

Are child welfare reforms having an impact? Read the full report to learn more about performance measures and hear perspectives from youth with lived experience in foster care.

https://cdfohio.org/policy/resources/kids-count/kids-count-databooks/

Child Population: 7,331

Children in Care: 60

Maltreatment Recurrence Rate: 9.2%

Black: 1%

Hispanic: 9%

Rate of Maltreatment: 8.6

Re-entry Rate: 7.7%

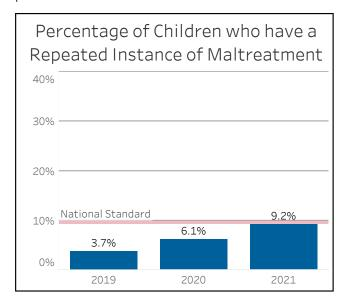
White: 95%

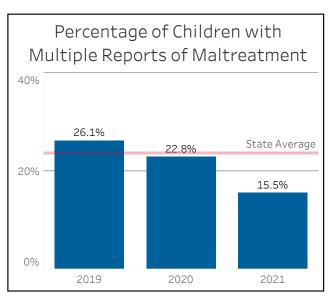
Placement Rate: 8.2

Report Recurrence Rate: 15.5%

First and foremost, keep children safe.

This profile includes key indicators that measure how well communities are doing in ensuring the safety, permanency, stability and equity of children and youth who experience maltreatment. The measures are important but they don't tell the whole story. Youth with lived experience have spoken: Ohio must systematically capture youth experiences from their own perspective to measure performance.




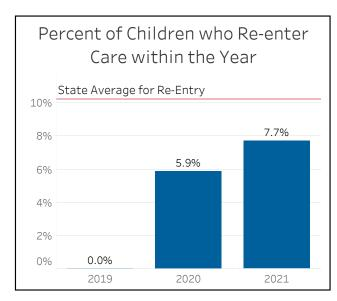


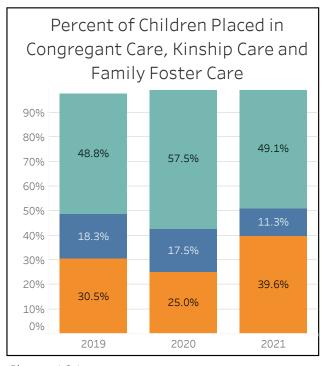
Ottawa County

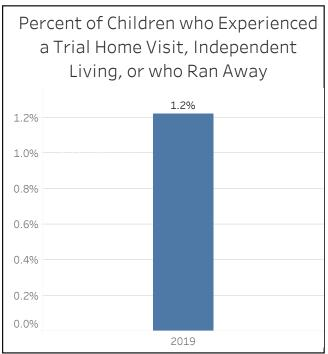
Every child deserves to be listened to.

Youth who have been in foster care said the most effective performance measures should be captured from youth themselves. Ask them: Do you feel safe in your placement? How would you rate your relationship with your caseworker? Are you aware of the Foster Youth Bill of Rights? Responses to these questions should be measured at the county-level and included alongside other measures when evaluating the impact of reforms.









Placement Category

■ Kinship Care

■ Congregate Care

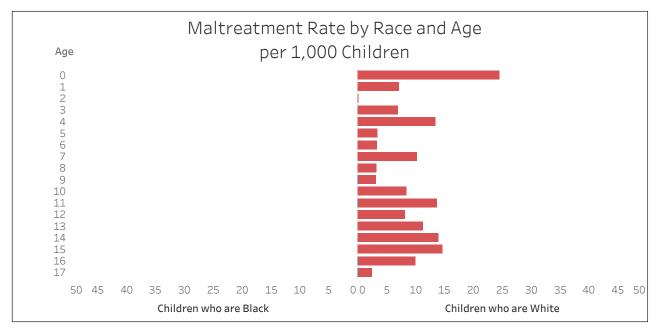
■ Family Foster Care

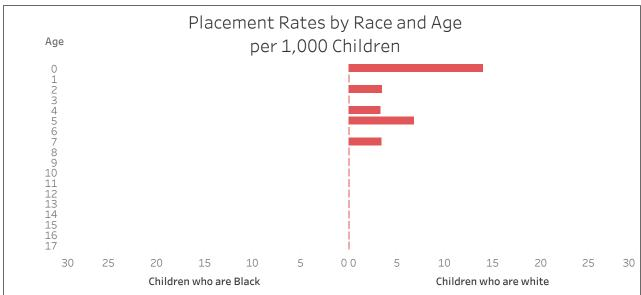
Placement Type
■ Independent Living

Ottawa County

Racial equity must remain central.

Rates of maltreatment and placement by age and race show disparities among children who are Black and white. Reforms must address racial equity and be evaluated for different demographics. Not only race and ethnicity, but age, sexuality, gender, and disabilities are all characteristics that are important to recognize and drill into. Racial disparity measures indicate there is an opportunity to address racial biases through initiatives like reflective consultation.







Measuring Transformation & Elevating Youth Voice



Paulding County

Are child welfare reforms having an impact? Read the full report to learn more about performance measures and hear perspectives from youth with lived experience in foster care.

https://cdfohio.org/policy/resources/kids-count/kids-count-databooks/

Child Population: 4,378

Children in Care: 13

Maltreatment Recurrence Rate: 0.0%

Black: 1%

Hispanic: 7%

Rate of Maltreatment: 7.5

Re-entry Rate: 0.0%

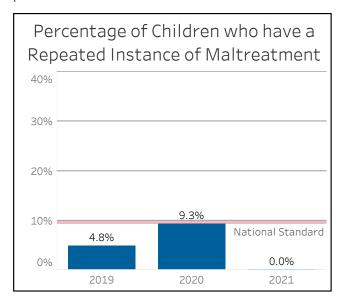
White: 95%

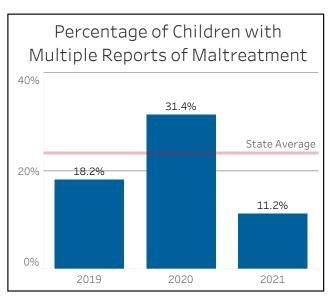
Placement Rate: 3.0

Report Recurrence Rate: 11.2%

First and foremost, keep children safe.

This profile includes key indicators that measure how well communities are doing in ensuring the safety, permanency, stability and equity of children and youth who experience maltreatment. The measures are important but they don't tell the whole story. Youth with lived experience have spoken: Ohio must systematically capture youth experiences from their own perspective to measure performance.





Paulding County

Every child deserves to be listened to.

Youth who have been in foster care said the most effective performance measures should be captured from youth themselves. Ask them: Do you feel safe in your placement? How would you rate your relationship with your caseworker? Are you aware of the Foster Youth Bill of Rights? Responses to these questions should be measured at the county-level and included alongside other measures when evaluating the impact of reforms.

6%

Total Number of Youth who Aged out of Foster Care

Note: Counties have blank data if there are fewer than 10 children or if the rate was zero during the period.

Percent of Children who Re-enter Care within the Year State Average for Re-Entry 10% 8% Note: Counties have blank data if the rate was zero

during the period.

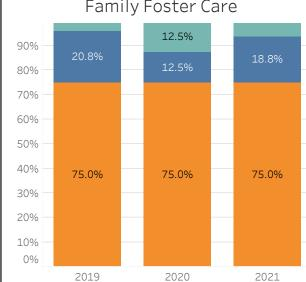
Percent of Children who Experienced

a Trial Home Visit, Independent

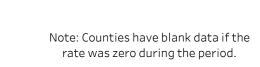
Living, or who Ran Away



Percent of Children Placed in Congregant Care, Kinship Care and Family Foster Care



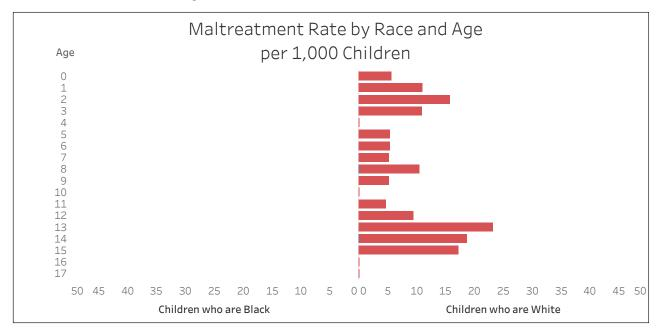
Placement Type

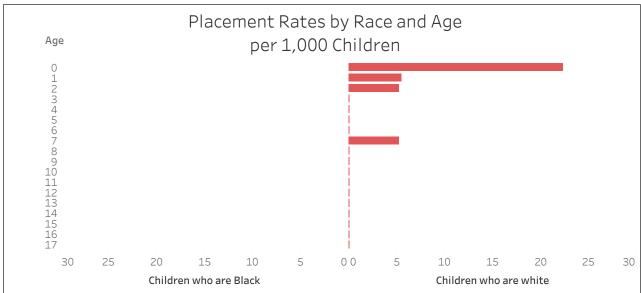


Paulding County

Racial equity must remain central.

Rates of maltreatment and placement by age and race show disparities among children who are Black and white. Reforms must address racial equity and be evaluated for different demographics. Not only race and ethnicity, but age, sexuality, gender, and disabilities are all characteristics that are important to recognize and drill into. Racial disparity measures indicate there is an opportunity to address racial biases through initiatives like reflective consultation.







Measuring Transformation & Elevating Youth Voice



Perry County

Are child welfare reforms having an impact? Read the full report to learn more about performance measures and hear perspectives from youth with lived experience in foster care.

https://cdfohio.org/policy/resources/kids-count/kids-count-databooks/

Child Population: 8,483

Children in Care: 105

Maltreatment Recurrence Rate: 8.3%

Black: 1%

Rate of Maltreatment: 5.8

Re-entry Rate: 16.2%

White: 96%

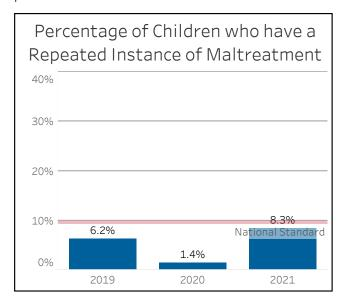
Hispanic: 1%

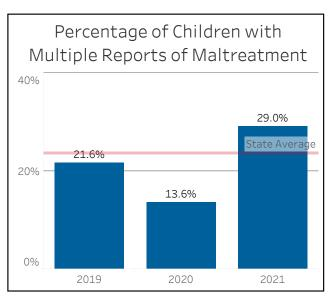
Placement Rate: 12.4

Report Recurrence Rate: 29.0%

First and foremost, keep children safe.

This profile includes key indicators that measure how well communities are doing in ensuring the safety, permanency, stability and equity of children and youth who experience maltreatment. The measures are important but they don't tell the whole story. Youth with lived experience have spoken: Ohio must systematically capture youth experiences from their own perspective to measure performance.

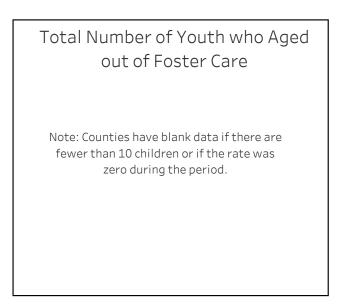


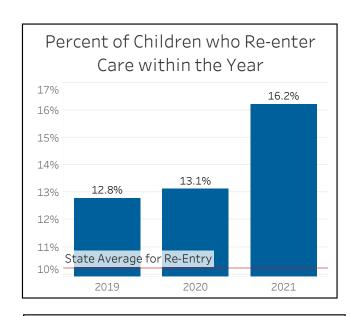


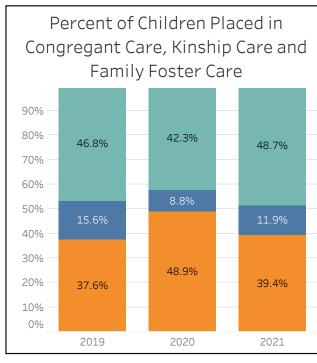
Perry County

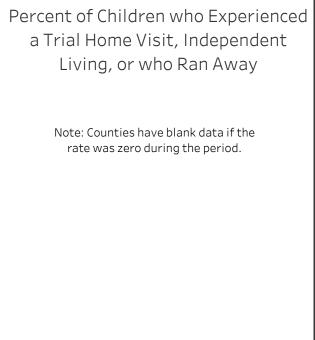
Every child deserves to be listened to.

Youth who have been in foster care said the most effective performance measures should be captured from youth themselves. Ask them: Do you feel safe in your placement? How would you rate your relationship with your caseworker? Are you aware of the Foster Youth Bill of Rights? Responses to these questions should be measured at the county-level and included alongside other measures when evaluating the impact of reforms.









Placement Category

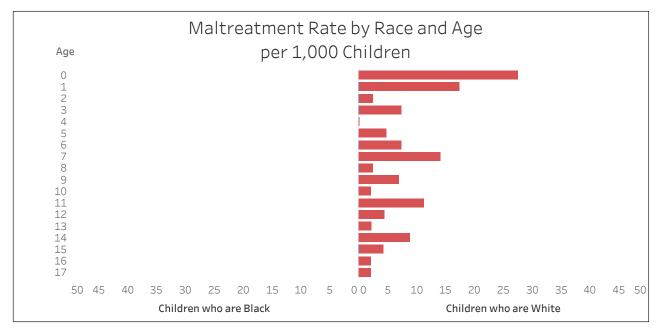
Kinship Care
Congregate Care
Family Foster Care

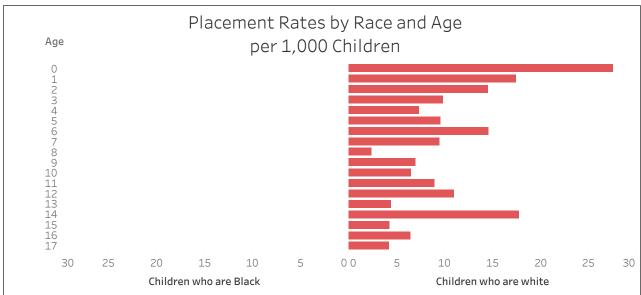
Placement Type

Perry County

Racial equity must remain central.

Rates of maltreatment and placement by age and race show disparities among children who are Black and white. Reforms must address racial equity and be evaluated for different demographics. Not only race and ethnicity, but age, sexuality, gender, and disabilities are all characteristics that are important to recognize and drill into. Racial disparity measures indicate there is an opportunity to address racial biases through initiatives like reflective consultation.







Measuring Transformation & Elevating Youth Voice



Pickaway County

Are child welfare reforms having an impact? Read the full report to learn more about performance measures and hear perspectives from youth with lived experience in foster care.

https://cdfohio.org/policy/resources/kids-count/kids-count-databooks/

Child Population: 12,421 Children in Care: 62 Maltreatment Recurrence Rate: 14.0%

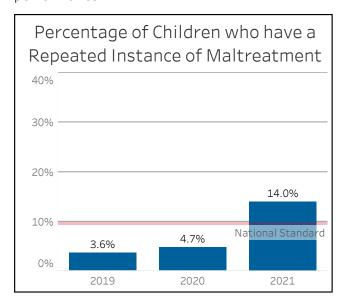
Black: 3%

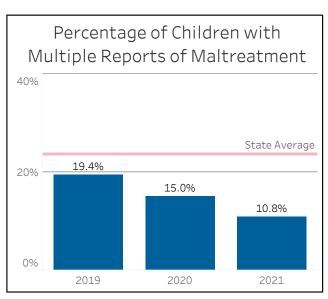
Hispanic: 2% Rate of Maltreatment: 2.8 Re-entry Rate: 9.5%

White: 93% Placement Rate: 5.0 Report Recurrence Rate: 10.8%

First and foremost, keep children safe.

This profile includes key indicators that measure how well communities are doing in ensuring the safety, permanency, stability and equity of children and youth who experience maltreatment. The measures are important but they don't tell the whole story. Youth with lived experience have spoken: Ohio must systematically capture youth experiences from their own perspective to measure performance.

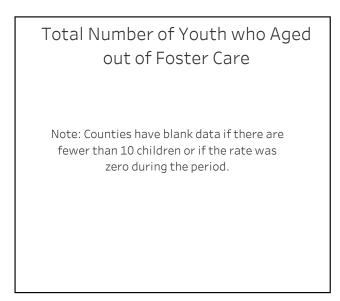


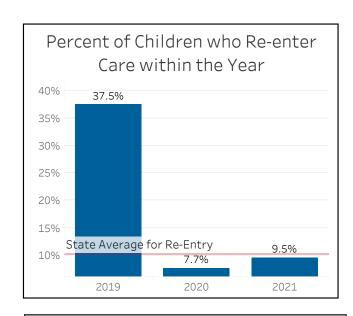


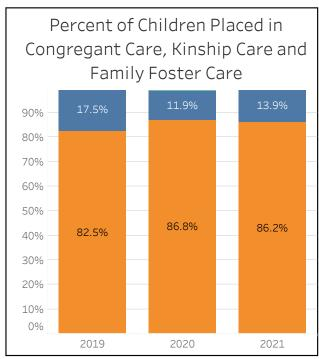
Pickaway County

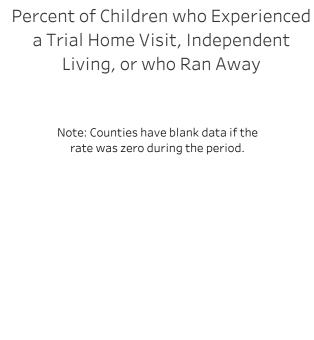
Every child deserves to be listened to.

Youth who have been in foster care said the most effective performance measures should be captured from youth themselves. Ask them: Do you feel safe in your placement? How would you rate your relationship with your caseworker? Are you aware of the Foster Youth Bill of Rights? Responses to these questions should be measured at the county-level and included alongside other measures when evaluating the impact of reforms.









Placement Category

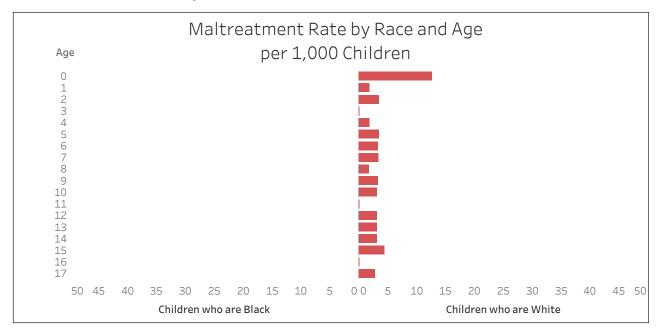
Kinship Care
Congregate Care
Family Foster Care

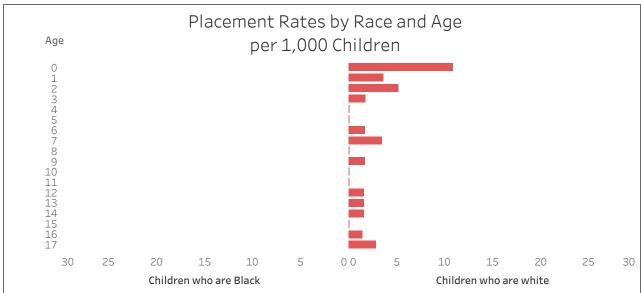
Placement Type

Pickaway County

Racial equity must remain central.

Rates of maltreatment and placement by age and race show disparities among children who are Black and white. Reforms must address racial equity and be evaluated for different demographics. Not only race and ethnicity, but age, sexuality, gender, and disabilities are all characteristics that are important to recognize and drill into. Racial disparity measures indicate there is an opportunity to address racial biases through initiatives like reflective consultation.







Measuring Transformation & Elevating Youth Voice

IN CHILD WELFARE

Pike County

Are child welfare reforms having an impact? Read the full report to learn more about performance measures and hear perspectives from youth with lived experience in foster care.

https://cdfohio.org/policy/resources/kids-count/kids-count-databooks/

Child Population: 6,486

Children in Care: 116

Maltreatment Recurrence Rate: 1.6%

Black: 1%

Hispanic: 2%

Rate of Maltreatment: 6.8

Re-entry Rate: 6.7%

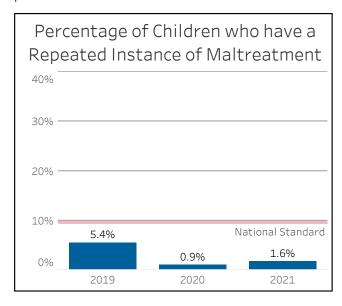
White: **94%**

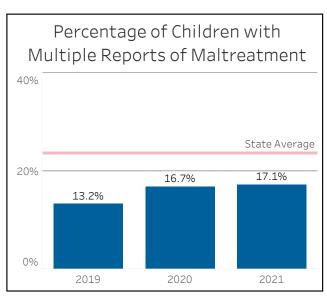
Placement Rate: 17.9

Report Recurrence Rate: 17.1%

First and foremost, keep children safe.

This profile includes key indicators that measure how well communities are doing in ensuring the safety, permanency, stability and equity of children and youth who experience maltreatment. The measures are important but they don't tell the whole story. Youth with lived experience have spoken: Ohio must systematically capture youth experiences from their own perspective to measure performance.

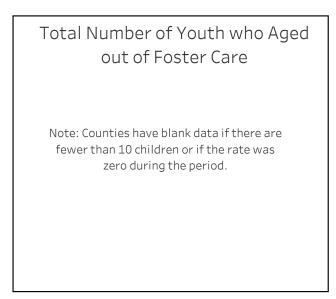


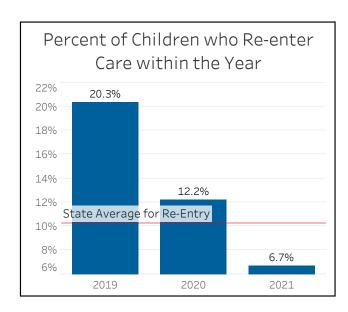


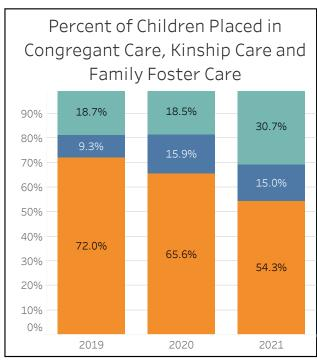
Pike County

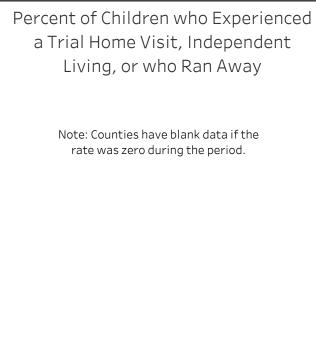
Every child deserves to be listened to.

Youth who have been in foster care said the most effective performance measures should be captured from youth themselves. Ask them: Do you feel safe in your placement? How would you rate your relationship with your caseworker? Are you aware of the Foster Youth Bill of Rights? Responses to these questions should be measured at the county-level and included alongside other measures when evaluating the impact of reforms.









Placement Category

■ Kinship Care

■ Congregate Care

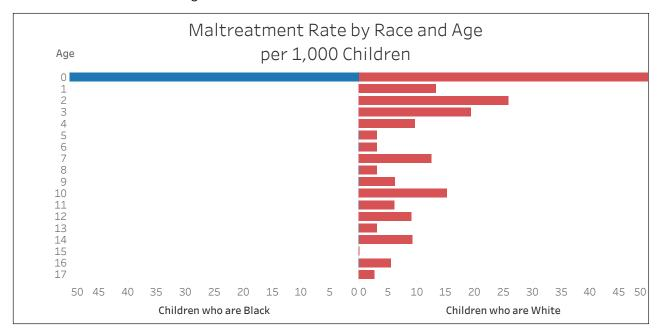
■ Family Foster Care

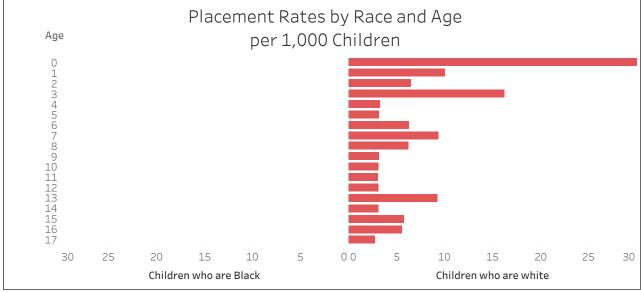
Placement Type

Pike County

Racial equity must remain central.

Rates of maltreatment and placement by age and race show disparities among children who are Black and white. Reforms must address racial equity and be evaluated for different demographics. Not only race and ethnicity, but age, sexuality, gender, and disabilities are all characteristics that are important to recognize and drill into. Racial disparity measures indicate there is an opportunity to address racial biases through initiatives like reflective consultation.







Measuring Transformation & Elevating Youth Voice



Portage County

Are child welfare reforms having an impact? Read the full report to learn more about performance measures and hear perspectives from youth with lived experience in foster care.

https://cdfohio.org/policy/resources/kids-count/kids-count-databooks/

Child Population: 30,059 Children in Care: 370 Maltreatment Recurrence Rate: 9.3%

Black: 6%

Hispanic: 3%

White: 87%

Rate of Maltreatment: 6.4

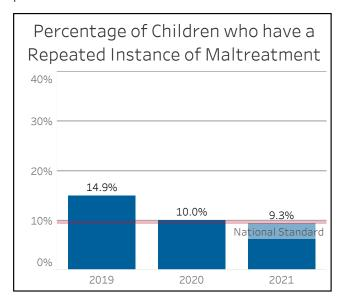
Placement Rate: 12.3

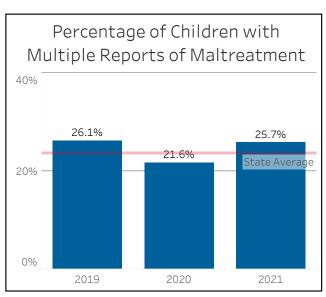
Re-entry Rate: 7.0%

Report Recurrence Rate: 25.7%

First and foremost, keep children safe.

This profile includes key indicators that measure how well communities are doing in ensuring the safety, permanency, stability and equity of children and youth who experience maltreatment. The measures are important but they don't tell the whole story. Youth with lived experience have spoken: Ohio must systematically capture youth experiences from their own perspective to measure performance.

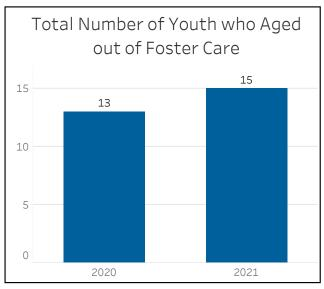


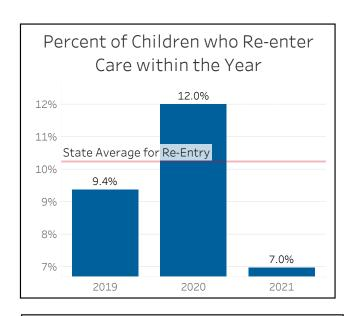


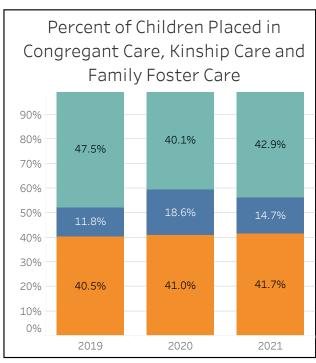
Portage County

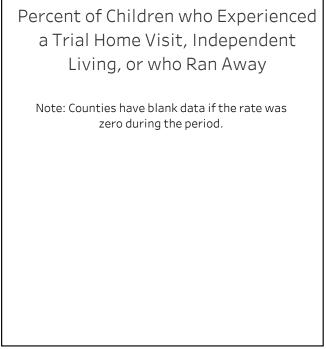
Every child deserves to be listened to.

Youth who have been in foster care said the most effective performance measures should be captured from youth themselves. Ask them: Do you feel safe in your placement? How would you rate your relationship with your caseworker? Are you aware of the Foster Youth Bill of Rights? Responses to these questions should be measured at the county-level and included alongside other measures when evaluating the impact of reforms.









Placement Category

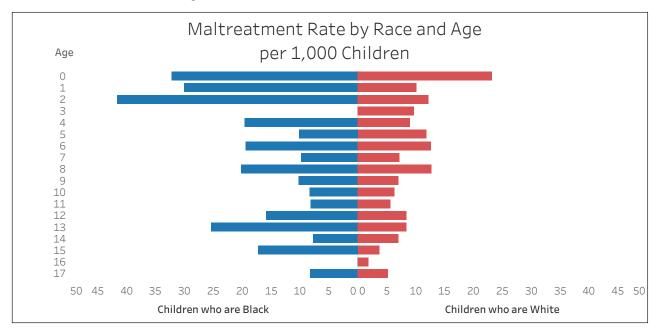
Kinship Care
Congregate Care
Family Foster Care

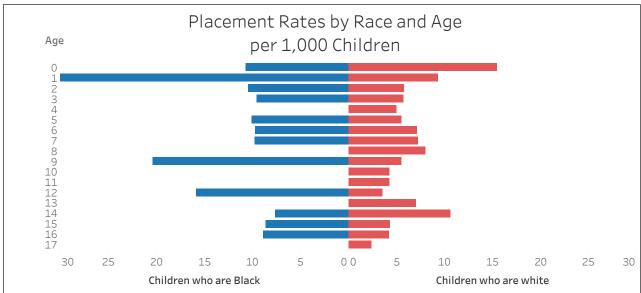
Placement Type

Portage County

Racial equity must remain central.

Rates of maltreatment and placement by age and race show disparities among children who are Black and white. Reforms must address racial equity and be evaluated for different demographics. Not only race and ethnicity, but age, sexuality, gender, and disabilities are all characteristics that are important to recognize and drill into. Racial disparity measures indicate there is an opportunity to address racial biases through initiatives like reflective consultation.







Measuring Transformation & Elevating Youth Voice

IN CHILD WELFARE

Preble County

Are child welfare reforms having an impact? Read the full report to learn more about performance measures and hear perspectives from youth with lived experience in foster care.

https://cdfohio.org/policy/resources/kids-count/kids-count-databooks/

Child Population: 9,083

Children in Care: 190

Maltreatment Recurrence Rate: 13.2%

Black: 1%

Hispanic: 2%

Rate of Maltreatment: 9.4

Re-entry Rate: 0.0%

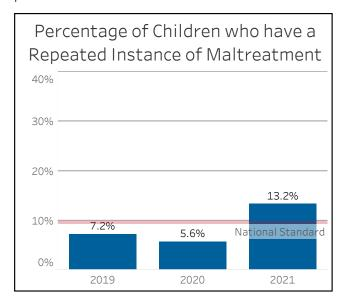
White: 95%

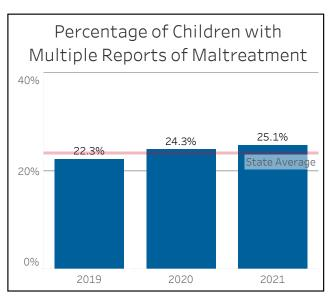
Placement Rate: 20.9

Report Recurrence Rate: 25.1%

First and foremost, keep children safe.

This profile includes key indicators that measure how well communities are doing in ensuring the safety, permanency, stability and equity of children and youth who experience maltreatment. The measures are important but they don't tell the whole story. Youth with lived experience have spoken: Ohio must systematically capture youth experiences from their own perspective to measure performance.




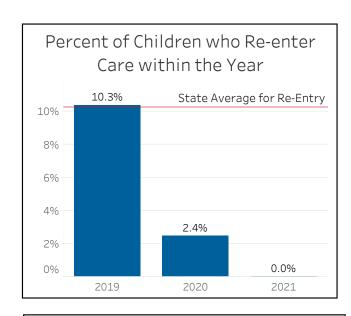


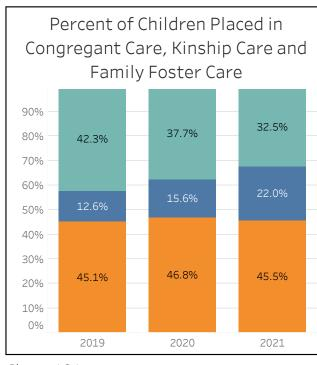
Preble County

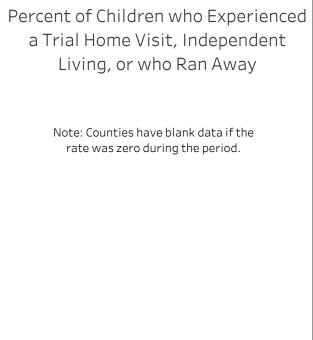
Every child deserves to be listened to.

Youth who have been in foster care said the most effective performance measures should be captured from youth themselves. Ask them: Do you feel safe in your placement? How would you rate your relationship with your caseworker? Are you aware of the Foster Youth Bill of Rights? Responses to these questions should be measured at the county-level and included alongside other measures when evaluating the impact of reforms.









Placement Category

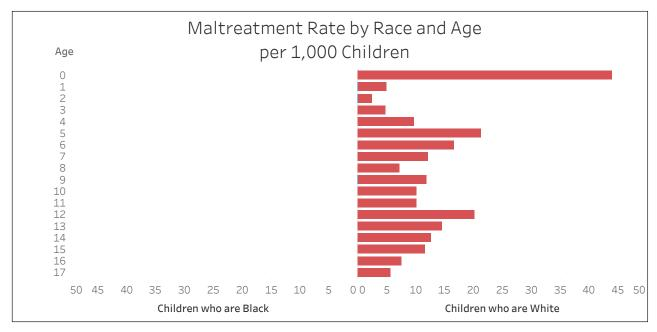
Kinship Care
Congregate Care
Family Foster Care

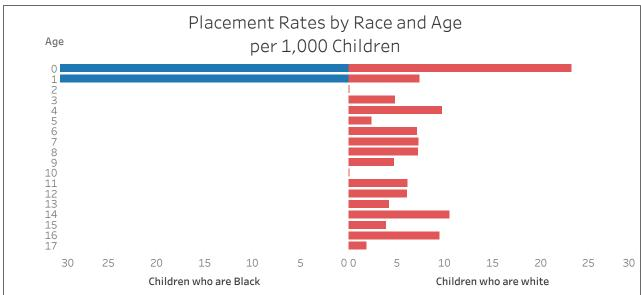
Placement Type

Preble County

Racial equity must remain central.

Rates of maltreatment and placement by age and race show disparities among children who are Black and white. Reforms must address racial equity and be evaluated for different demographics. Not only race and ethnicity, but age, sexuality, gender, and disabilities are all characteristics that are important to recognize and drill into. Racial disparity measures indicate there is an opportunity to address racial biases through initiatives like reflective consultation.







Measuring Transformation & Elevating Youth Voice



Putnam County

Are child welfare reforms having an impact? Read the full report to learn more about performance measures and hear perspectives from youth with lived experience in foster care.

https://cdfohio.org/policy/resources/kids-count/kids-count-databooks/

Child Population: 8,604

Children in Care: 20

Maltreatment Recurrence Rate: 3.9%

Black: 1%

Hispanic: 10%

Rate of Maltreatment: 5.0

Re-entry Rate: 0.0%

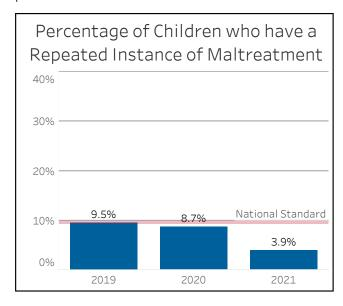
White: 97%

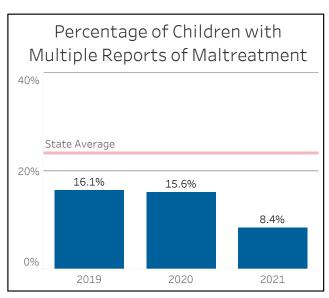
Placement Rate: 2.3

Report Recurrence Rate: 8.4%

First and foremost, keep children safe.

This profile includes key indicators that measure how well communities are doing in ensuring the safety, permanency, stability and equity of children and youth who experience maltreatment. The measures are important but they don't tell the whole story. Youth with lived experience have spoken: Ohio must systematically capture youth experiences from their own perspective to measure performance.

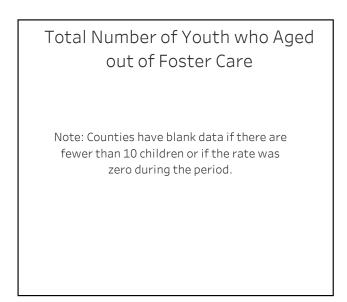


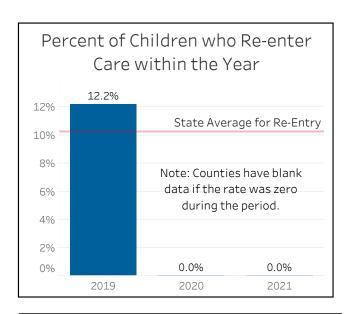


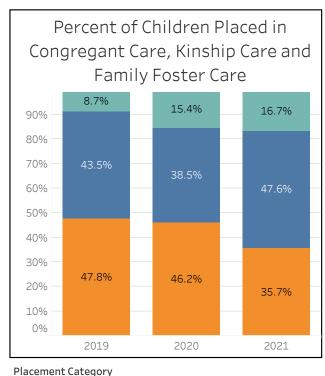
Putnam County

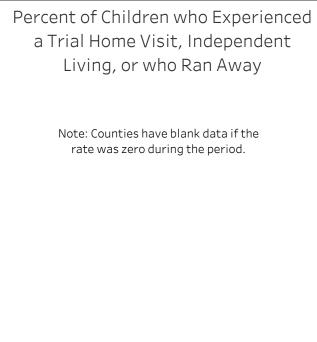
Every child deserves to be listened to.

Youth who have been in foster care said the most effective performance measures should be captured from youth themselves. Ask them: Do you feel safe in your placement? How would you rate your relationship with your caseworker? Are you aware of the Foster Youth Bill of Rights? Responses to these questions should be measured at the county-level and included alongside other measures when evaluating the impact of reforms.









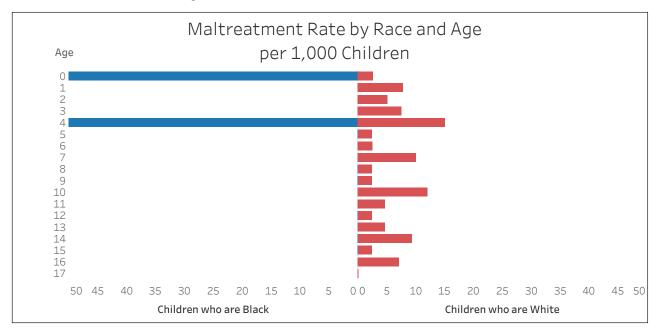
Kinship Care
Congregate Care
Family Foster Care

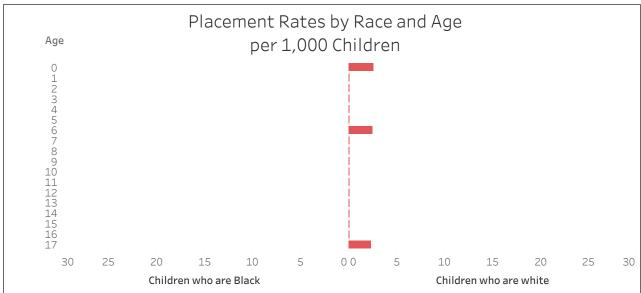
Placement Type

Putnam County

Racial equity must remain central.

Rates of maltreatment and placement by age and race show disparities among children who are Black and white. Reforms must address racial equity and be evaluated for different demographics. Not only race and ethnicity, but age, sexuality, gender, and disabilities are all characteristics that are important to recognize and drill into. Racial disparity measures indicate there is an opportunity to address racial biases through initiatives like reflective consultation.







Measuring Transformation & Elevating Youth Voice

IN CHILD WELFARE

Richland County

Are child welfare reforms having an impact? Read the full report to learn more about performance measures and hear perspectives from youth with lived experience in foster care.

https://cdfohio.org/policy/resources/kids-count/kids-count-databooks/

Child Population: 26,105 Children in Care: 161 Maltreatment Recurrence Rate: 11.5%

Black: 9%

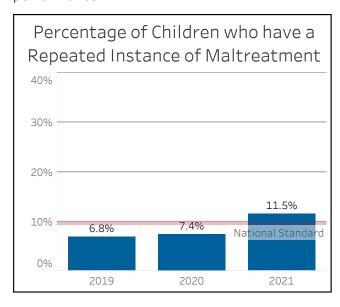
Rate of Maltreatment: 8.8 Hispanic: 3%

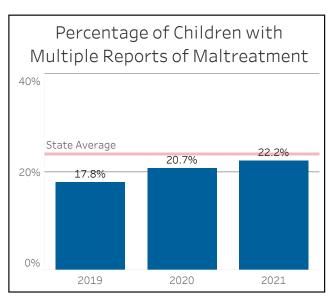
Re-entry Rate: 24.1%

White: 84% Placement Rate: 6.2 Report Recurrence Rate: 22.2%

First and foremost, keep children safe.

This profile includes key indicators that measure how well communities are doing in ensuring the safety, permanency, stability and equity of children and youth who experience maltreatment. The measures are important but they don't tell the whole story. Youth with lived experience have spoken: Ohio must systematically capture youth experiences from their own perspective to measure performance.




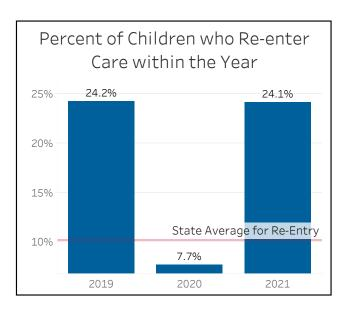


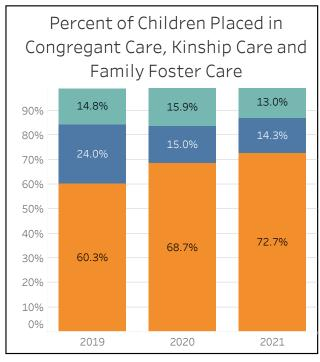
Richland County

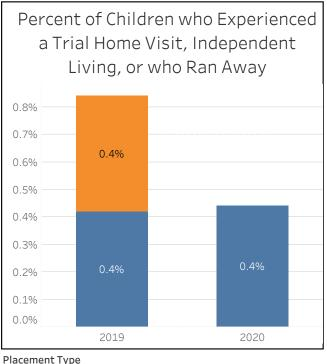
Every child deserves to be listened to.

Youth who have been in foster care said the most effective performance measures should be captured from youth themselves. Ask them: Do you feel safe in your placement? How would you rate your relationship with your caseworker? Are you aware of the Foster Youth Bill of Rights? Responses to these questions should be measured at the county-level and included alongside other measures when evaluating the impact of reforms.









Placement Category

■ Kinship Care

■ Congregate Care

■ Family Foster Care

Page 2 of 3

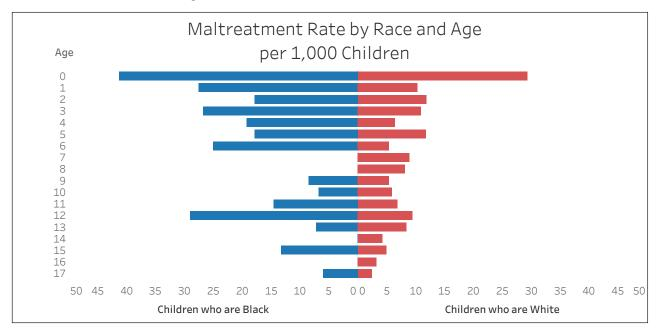
Children who run away

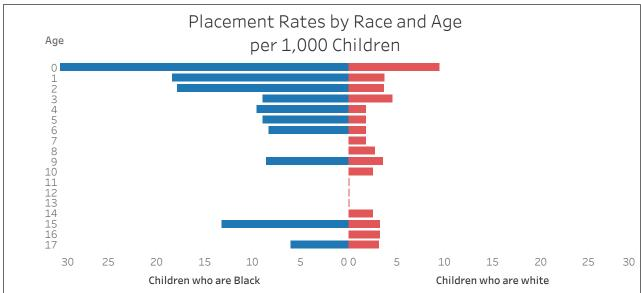
■ Independent Living

Richland County

Racial equity must remain central.

Rates of maltreatment and placement by age and race show disparities among children who are Black and white. Reforms must address racial equity and be evaluated for different demographics. Not only race and ethnicity, but age, sexuality, gender, and disabilities are all characteristics that are important to recognize and drill into. Racial disparity measures indicate there is an opportunity to address racial biases through initiatives like reflective consultation.







Measuring Transformation & Elevating Youth Voice



Ross County

Are child welfare reforms having an impact? Read the full report to learn more about performance measures and hear perspectives from youth with lived experience in foster care.

https://cdfohio.org/policy/resources/kids-count/kids-count-databooks/

Child Population: 16,228 Children in Care: 181 Maltreatment Recurrence Rate: 5.1%

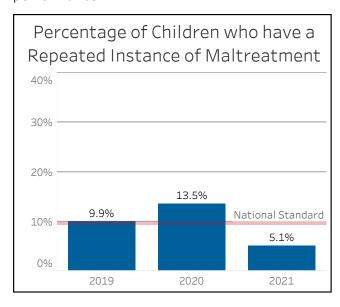
Black: 3%

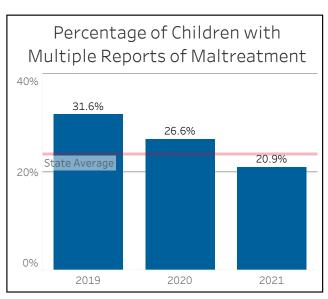
Hispanic: 2% Rate of Maltreatment: 6.3 Re-entry Rate: 30.4%

White: 90% Placement Rate: 11.2 Report Recurrence Rate: 20.9%

First and foremost, keep children safe.

This profile includes key indicators that measure how well communities are doing in ensuring the safety, permanency, stability and equity of children and youth who experience maltreatment. The measures are important but they don't tell the whole story. Youth with lived experience have spoken: Ohio must systematically capture youth experiences from their own perspective to measure performance.

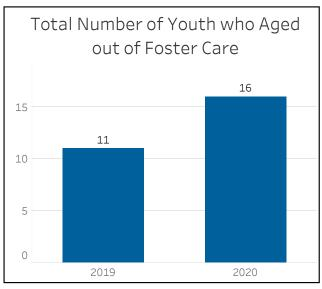


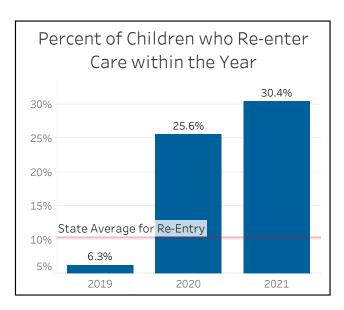


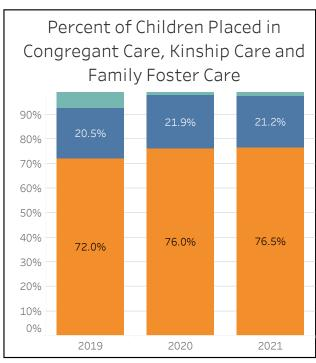
Ross County

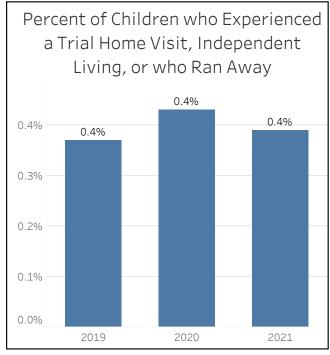
Every child deserves to be listened to.

Youth who have been in foster care said the most effective performance measures should be captured from youth themselves. Ask them: Do you feel safe in your placement? How would you rate your relationship with your caseworker? Are you aware of the Foster Youth Bill of Rights? Responses to these questions should be measured at the county-level and included alongside other measures when evaluating the impact of reforms.







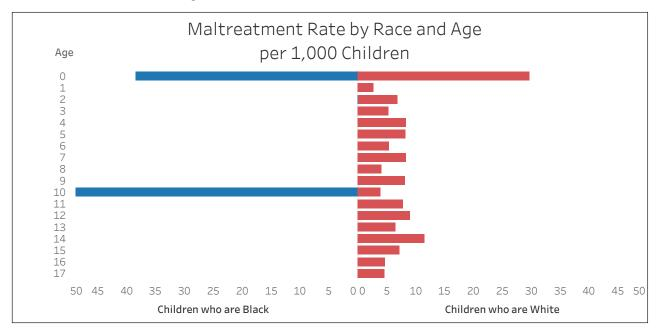


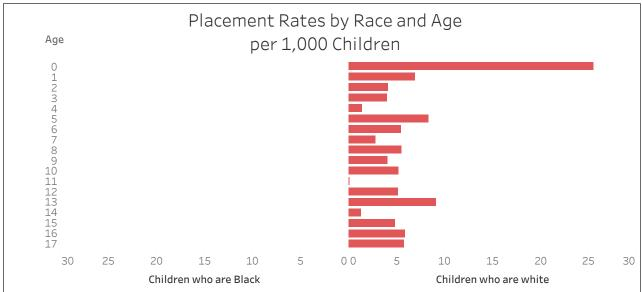
Placement Type
■ Independent Living

Ross County

Racial equity must remain central.

Rates of maltreatment and placement by age and race show disparities among children who are Black and white. Reforms must address racial equity and be evaluated for different demographics. Not only race and ethnicity, but age, sexuality, gender, and disabilities are all characteristics that are important to recognize and drill into. Racial disparity measures indicate there is an opportunity to address racial biases through initiatives like reflective consultation.







Measuring Transformation & Elevating Youth Voice

IN CHILD WELFARE

Sandusky County

Are child welfare reforms having an impact? Read the full report to learn more about performance measures and hear perspectives from youth with lived experience in foster care.

https://cdfohio.org/policy/resources/kids-count/kids-count-databooks/

Child Population: 12,935 Children in Care: 45 Maltreatment Recurrence Rate: 10.3%

Black: 5%

Hispanic: 16%

White: 88%

Rate of Maltreatment: 7.4

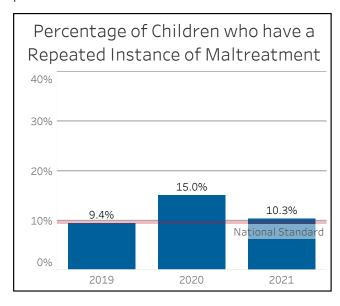
Placement Rate: 3.5

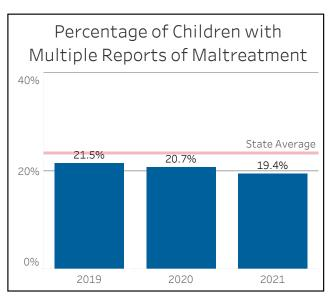
Re-entry Rate: 0.0%

Report Recurrence Rate: 19.4%

First and foremost, keep children safe.

This profile includes key indicators that measure how well communities are doing in ensuring the safety, permanency, stability and equity of children and youth who experience maltreatment. The measures are important but they don't tell the whole story. Youth with lived experience have spoken: Ohio must systematically capture youth experiences from their own perspective to measure performance.




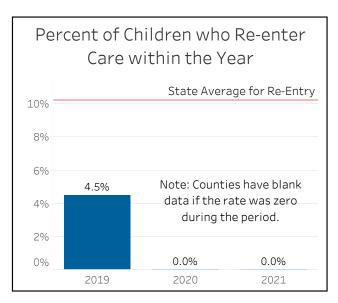


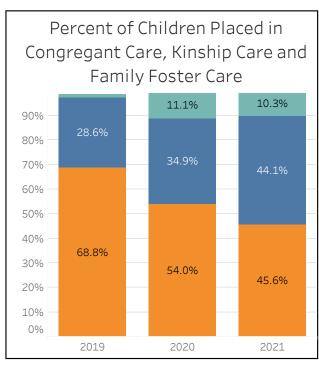
Sandusky County

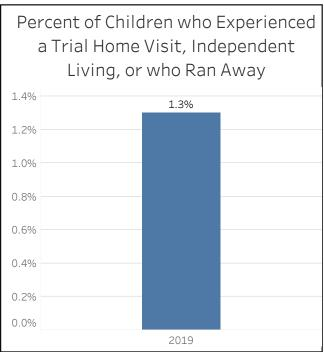
Every child deserves to be listened to.

Youth who have been in foster care said the most effective performance measures should be captured from youth themselves. Ask them: Do you feel safe in your placement? How would you rate your relationship with your caseworker? Are you aware of the Foster Youth Bill of Rights? Responses to these questions should be measured at the county-level and included alongside other measures when evaluating the impact of reforms.









Placement Category

■ Kinship Care

■ Congregate Care

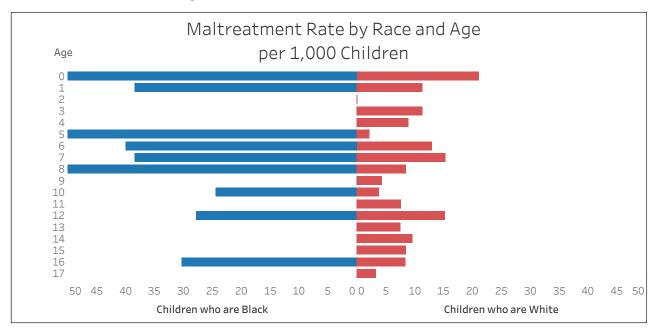
■ Family Foster Care

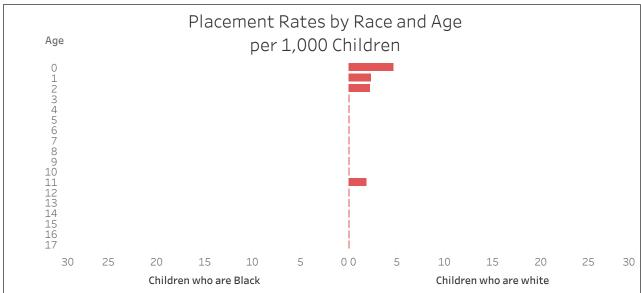
Placement Type
■ Independent Living

Sandusky County

Racial equity must remain central.

Rates of maltreatment and placement by age and race show disparities among children who are Black and white. Reforms must address racial equity and be evaluated for different demographics. Not only race and ethnicity, but age, sexuality, gender, and disabilities are all characteristics that are important to recognize and drill into. Racial disparity measures indicate there is an opportunity to address racial biases through initiatives like reflective consultation.







IN CHILD WELFARE

Scioto County

Are child welfare reforms having an impact? Read the full report to learn more about performance measures and hear perspectives from youth with lived experience in foster care.

https://cdfohio.org/policy/resources/kids-count/kids-count-databooks/

Child Population: 16,277 Children in Care: 423 Maltreatment Recurrence Rate: 9.3%

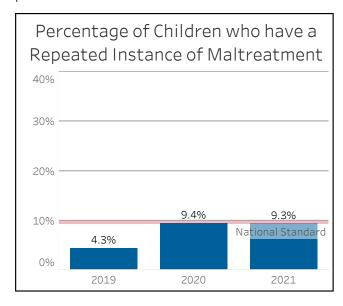
Black: 2%

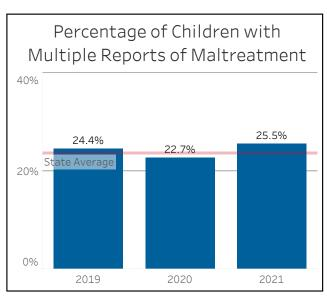
Hispanic: 3% Rate of Maltreatment: 10.1 Re-entry Rate: 2.1%

White: 93% Placement Rate: 26.0 Report Recurrence Rate: 25.5%

First and foremost, keep children safe.

This profile includes key indicators that measure how well communities are doing in ensuring the safety, permanency, stability and equity of children and youth who experience maltreatment. The measures are important but they don't tell the whole story. Youth with lived experience have spoken: Ohio must systematically capture youth experiences from their own perspective to measure performance.

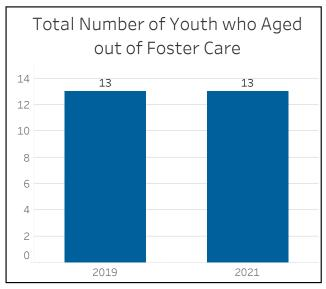


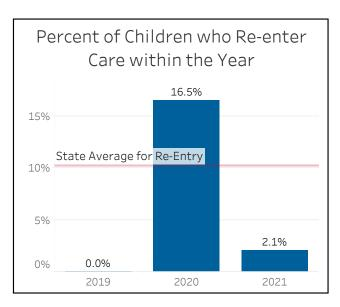


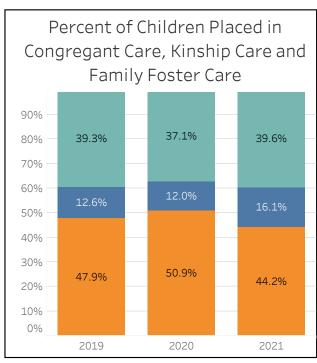
Scioto County

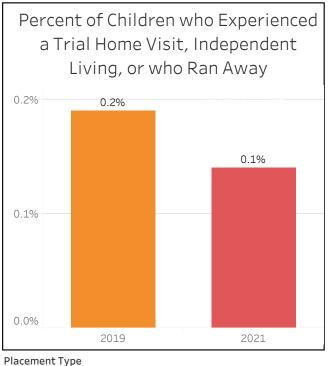
Every child deserves to be listened to.

Youth who have been in foster care said the most effective performance measures should be captured from youth themselves. Ask them: Do you feel safe in your placement? How would you rate your relationship with your caseworker? Are you aware of the Foster Youth Bill of Rights? Responses to these questions should be measured at the county-level and included alongside other measures when evaluating the impact of reforms.









Placement Category

■ Kinship Care

■ Congregate Care

■ Family Foster Care

Page 2 of 3

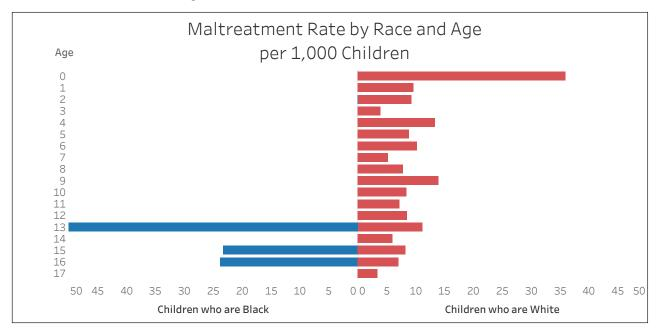
Children who run away

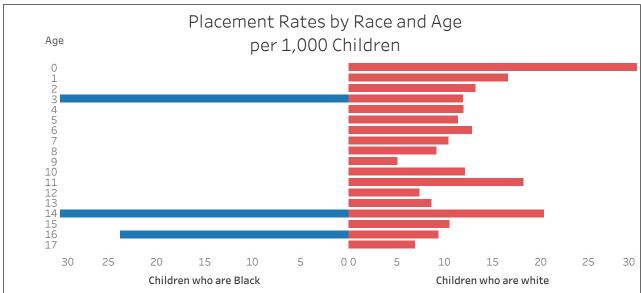
■ Trial Home Visit

Scioto County

Racial equity must remain central.

Rates of maltreatment and placement by age and race show disparities among children who are Black and white. Reforms must address racial equity and be evaluated for different demographics. Not only race and ethnicity, but age, sexuality, gender, and disabilities are all characteristics that are important to recognize and drill into. Racial disparity measures indicate there is an opportunity to address racial biases through initiatives like reflective consultation.









Seneca County

Are child welfare reforms having an impact? Read the full report to learn more about performance measures and hear perspectives from youth with lived experience in foster care.

https://cdfohio.org/policy/resources/kids-count/kids-count-databooks/

Re-entry Rate:23.1%

Child Population: 11,975 Children in Care: 40 Maltreatment Recurrence Rate: 19.4%

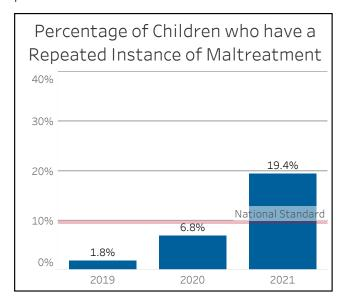
Black: 3%

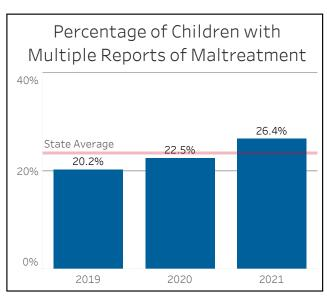
Hispanic: 9% Rate of Maltreatment:10.8

White: 91% Placement Rate: 3.3 Report Recurrence Rate: 26.4%

First and foremost, keep children safe.

This profile includes key indicators that measure how well communities are doing in ensuring the safety, permanency, stability and equity of children and youth who experience maltreatment. The measures are important but they don't tell the whole story. Youth with lived experience have spoken: Ohio must systematically capture youth experiences from their own perspective to measure performance.

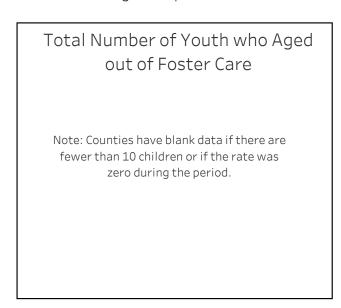


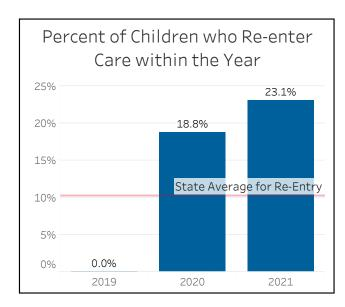


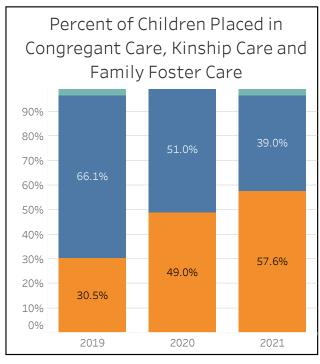
Seneca County

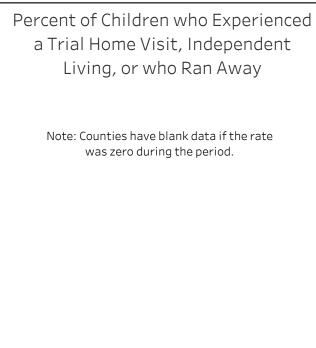
Every child deserves to be listened to.

Youth who have been in foster care said the most effective performance measures should be captured from youth themselves. Ask them: Do you feel safe in your placement? How would you rate your relationship with your caseworker? Are you aware of the Foster Youth Bill of Rights? Responses to these questions should be measured at the county-level and included alongside other measures when evaluating the impact of reforms.









Placement Category

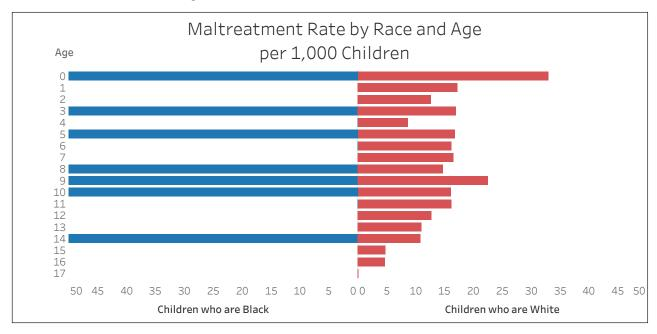
Kinship Care
Congregate Care
Family Foster Care

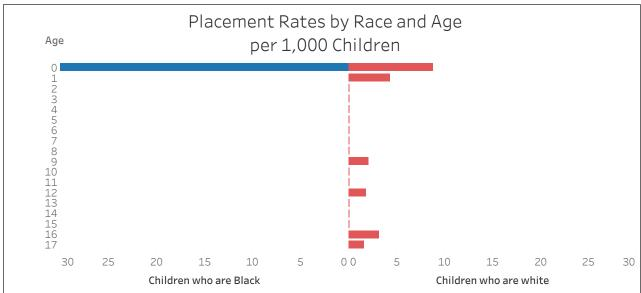
Placement Type

Seneca County

Racial equity must remain central.

Rates of maltreatment and placement by age and race show disparities among children who are Black and white. Reforms must address racial equity and be evaluated for different demographics. Not only race and ethnicity, but age, sexuality, gender, and disabilities are all characteristics that are important to recognize and drill into. Racial disparity measures indicate there is an opportunity to address racial biases through initiatives like reflective consultation.







IN CHILD WELFARE

Shelby County

Are child welfare reforms having an impact? Read the full report to learn more about performance measures and hear perspectives from youth with lived experience in foster care.

https://cdfohio.org/policy/resources/kids-count/kids-count-databooks/

Child Population: 11,963 Children in Care: 43 Maltreatment Recurrence Rate: 4.3%

Black: 2% Hispanic: 2%

Rate of Maltreatment: 6.0

Re-entry Rate:11.1%

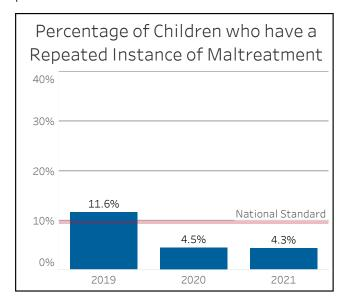
White: **91%**

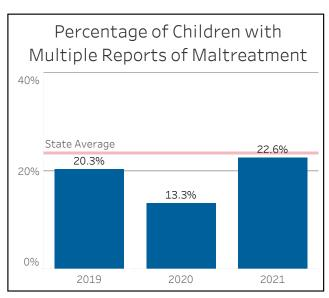
Placement Rate: 3.6

Report Recurrence Rate: 22.6%

First and foremost, keep children safe.

This profile includes key indicators that measure how well communities are doing in ensuring the safety, permanency, stability and equity of children and youth who experience maltreatment. The measures are important but they don't tell the whole story. Youth with lived experience have spoken: Ohio must systematically capture youth experiences from their own perspective to measure performance.




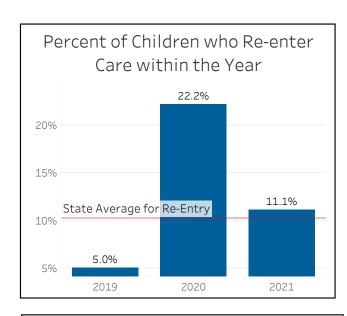


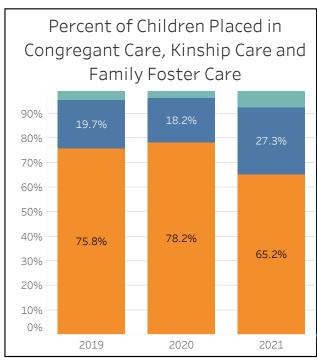
Shelby County

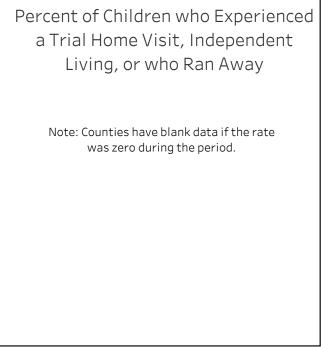
Every child deserves to be listened to.

Youth who have been in foster care said the most effective performance measures should be captured from youth themselves. Ask them: Do you feel safe in your placement? How would you rate your relationship with your caseworker? Are you aware of the Foster Youth Bill of Rights? Responses to these questions should be measured at the county-level and included alongside other measures when evaluating the impact of reforms.









Placement Category

■ Kinship Care

■ Congregate Care

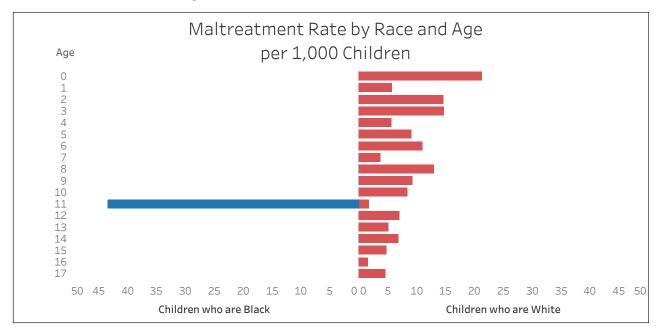
■ Family Foster Care

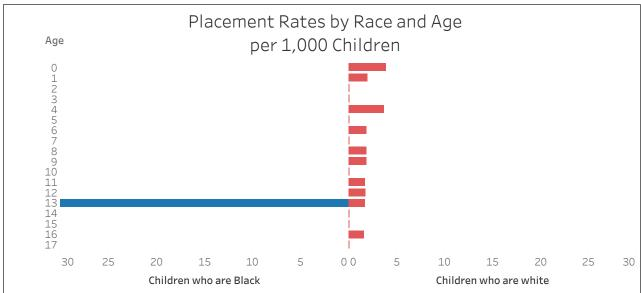
Placement Type

Shelby County

Racial equity must remain central.

Rates of maltreatment and placement by age and race show disparities among children who are Black and white. Reforms must address racial equity and be evaluated for different demographics. Not only race and ethnicity, but age, sexuality, gender, and disabilities are all characteristics that are important to recognize and drill into. Racial disparity measures indicate there is an opportunity to address racial biases through initiatives like reflective consultation.







IN CHILD WELFARE

Stark County

Are child welfare reforms having an impact? Read the full report to learn more about performance measures and hear perspectives from youth with lived experience in foster care.

https://cdfohio.org/policy/resources/kids-count/kids-count-databooks/

Child Population: 78,924 Children in Care: 588 Maltreatment Recurrence Rate: 11.7%

Black:10%

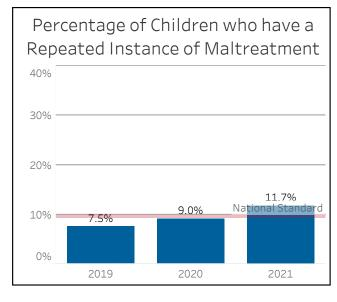
Rate of Maltreatment: 3.4 Hispanic: 4%

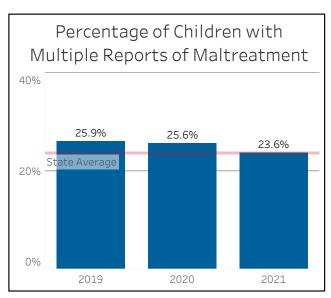
Re-entry Rate: 6.1%

White: 82% Placement Rate: 7.5 Report Recurrence Rate: 23.6%

First and foremost, keep children safe.

This profile includes key indicators that measure how well communities are doing in ensuring the safety, permanency, stability and equity of children and youth who experience maltreatment. The measures are important but they don't tell the whole story. Youth with lived experience have spoken: Ohio must systematically capture youth experiences from their own perspective to measure performance.

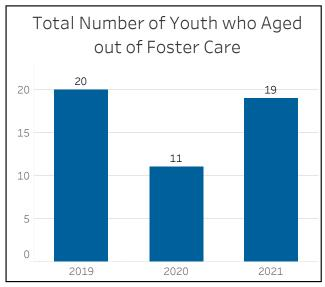


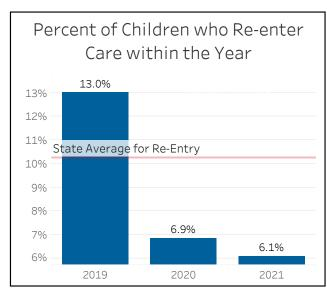


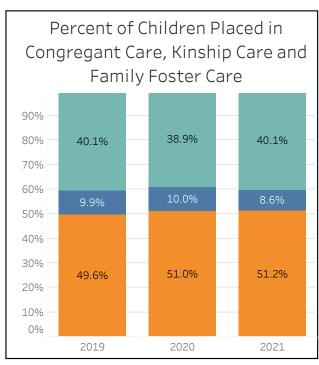
Stark County

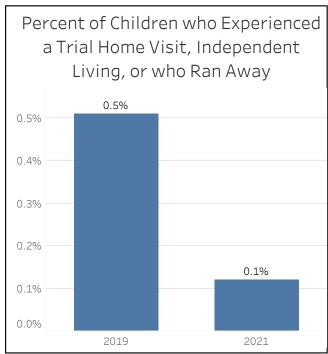
Every child deserves to be listened to.

Youth who have been in foster care said the most effective performance measures should be captured from youth themselves. Ask them: Do you feel safe in your placement? How would you rate your relationship with your caseworker? Are you aware of the Foster Youth Bill of Rights? Responses to these questions should be measured at the county-level and included alongside other measures when evaluating the impact of reforms.









Placement Category

■ Kinship Care

■ Congregate Care

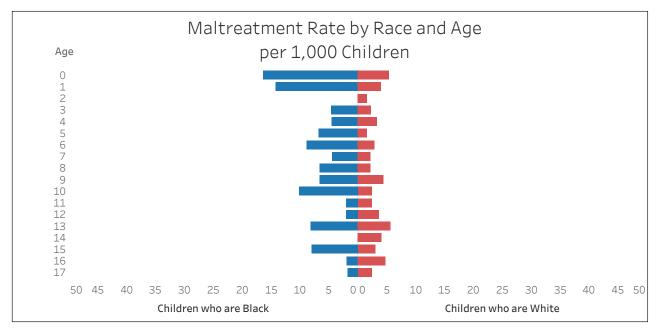
■ Family Foster Care

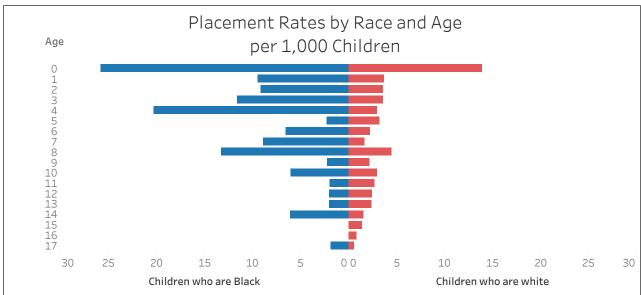
Placement Type
■ Independent Living

Stark County

Racial equity must remain central.

Rates of maltreatment and placement by age and race show disparities among children who are Black and white. Reforms must address racial equity and be evaluated for different demographics. Not only race and ethnicity, but age, sexuality, gender, and disabilities are all characteristics that are important to recognize and drill into. Racial disparity measures indicate there is an opportunity to address racial biases through initiatives like reflective consultation.









Summit County

Are child welfare reforms having an impact? Read the full report to learn more about performance measures and hear perspectives from youth with lived experience in foster care.

https://cdfohio.org/policy/resources/kids-count/kids-count-databooks/

Child Population: 112,193 Children in Care:1,500 Maltreatment Recurrence Rate: 5.9%

Black:19%

Hispanic: 4%

Rate of Maltreatment: 4.1 Re-entry Rate:15.4%

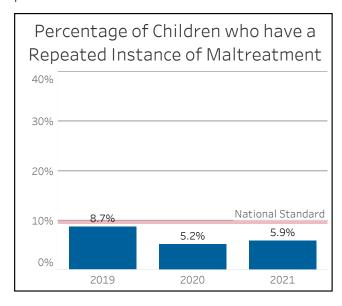
White: **70**% Placement Rate:**13.4**

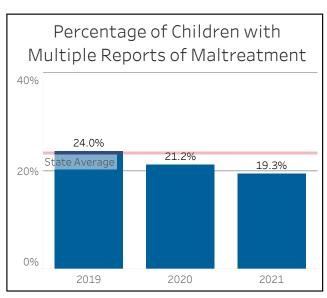
Water Cacinicite Recair cited Race. 3.370

Report Recurrence Rate: 19.3%

First and foremost, keep children safe.

This profile includes key indicators that measure how well communities are doing in ensuring the safety, permanency, stability and equity of children and youth who experience maltreatment. The measures are important but they don't tell the whole story. Youth with lived experience have spoken: Ohio must systematically capture youth experiences from their own perspective to measure performance.

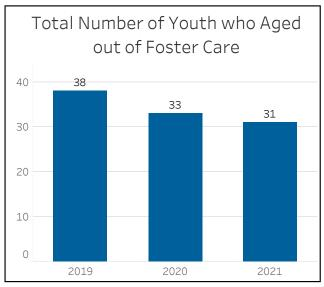


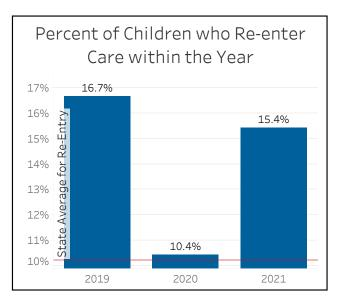


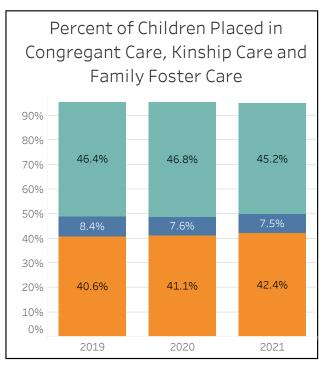
Summit County

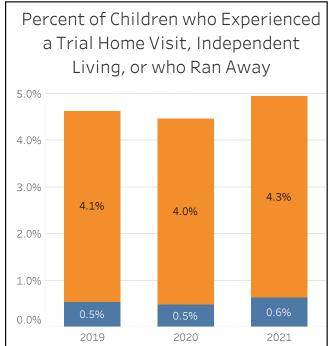
Every child deserves to be listened to.

Youth who have been in foster care said the most effective performance measures should be captured from youth themselves. Ask them: Do you feel safe in your placement? How would you rate your relationship with your caseworker? Are you aware of the Foster Youth Bill of Rights? Responses to these questions should be measured at the county-level and included alongside other measures when evaluating the impact of reforms.









Placement Category

■ Kinship Care

■ Congregate Care

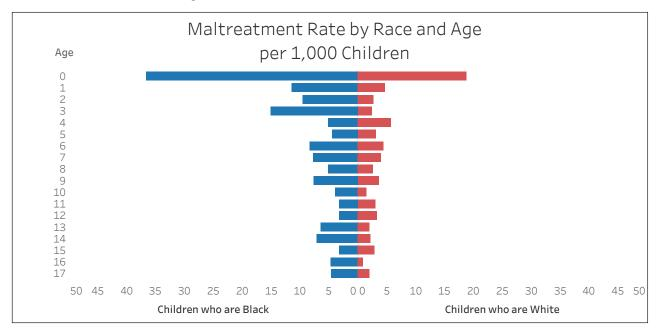
■ Family Foster Care

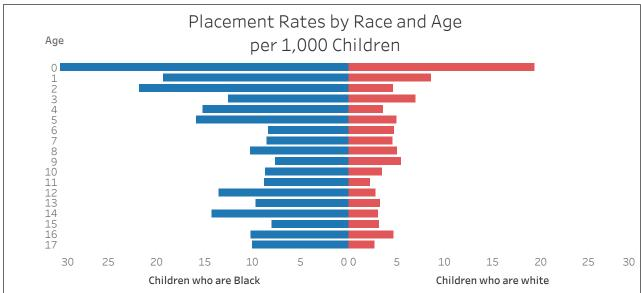
Placement Type
Children who run away
Independent Living

Summit County

Racial equity must remain central.

Rates of maltreatment and placement by age and race show disparities among children who are Black and white. Reforms must address racial equity and be evaluated for different demographics. Not only race and ethnicity, but age, sexuality, gender, and disabilities are all characteristics that are important to recognize and drill into. Racial disparity measures indicate there is an opportunity to address racial biases through initiatives like reflective consultation.







IN CHILD WELFARE

Trumbull County

Are child welfare reforms having an impact? Read the full report to learn more about performance measures and hear perspectives from youth with lived experience in foster care.

https://cdfohio.org/policy/resources/kids-count/kids-count-databooks/

Child Population: 40,198 Children in Care: 222 Maltreatment Recurrence Rate: 5.3%

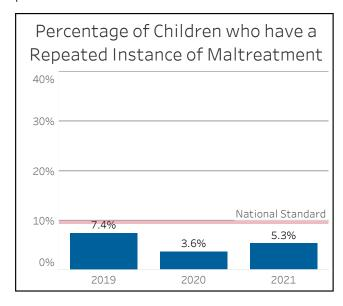
Black:11%

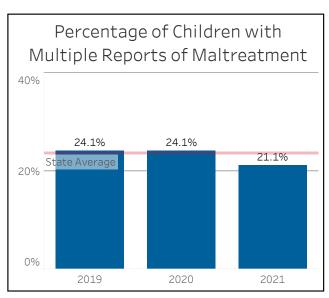
Hispanic: 3% Rate of Maltreatment: 2.9 Re-entry Rate:13.8%

White: 83% Placement Rate: 5.5 Report Recurrence Rate: 21.1%

First and foremost, keep children safe.

This profile includes key indicators that measure how well communities are doing in ensuring the safety, permanency, stability and equity of children and youth who experience maltreatment. The measures are important but they don't tell the whole story. Youth with lived experience have spoken: Ohio must systematically capture youth experiences from their own perspective to measure performance.

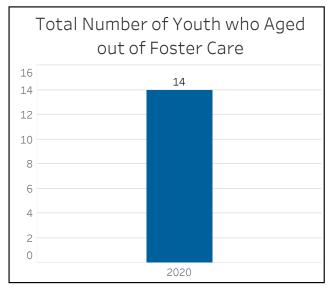


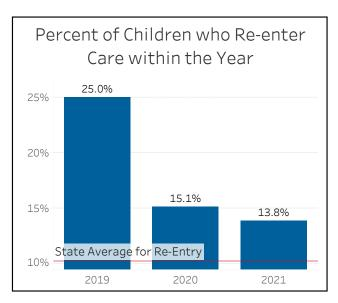


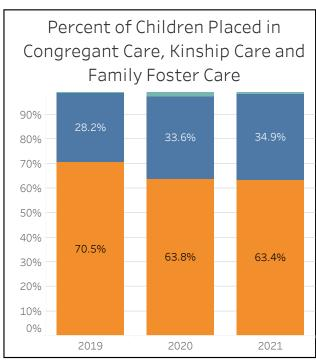
Trumbull County

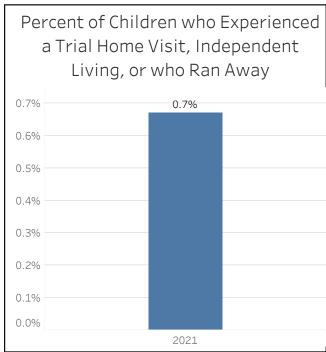
Every child deserves to be listened to.

Youth who have been in foster care said the most effective performance measures should be captured from youth themselves. Ask them: Do you feel safe in your placement? How would you rate your relationship with your caseworker? Are you aware of the Foster Youth Bill of Rights? Responses to these questions should be measured at the county-level and included alongside other measures when evaluating the impact of reforms.









Placement Category

■ Kinship Care

■ Congregate Care

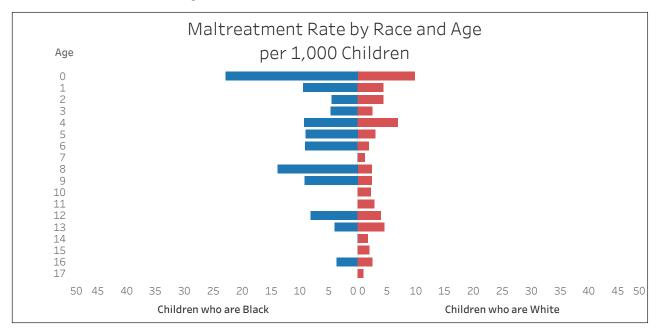
■ Family Foster Care

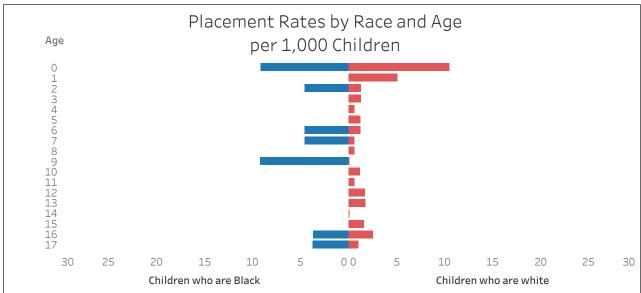
Placement Type
■ Independent Living

Trumbull County

Racial equity must remain central.

Rates of maltreatment and placement by age and race show disparities among children who are Black and white. Reforms must address racial equity and be evaluated for different demographics. Not only race and ethnicity, but age, sexuality, gender, and disabilities are all characteristics that are important to recognize and drill into. Racial disparity measures indicate there is an opportunity to address racial biases through initiatives like reflective consultation.









Tuscarawas County

Are child welfare reforms having an impact? Read the full report to learn more about performance measures and hear perspectives from youth with lived experience in foster care.

https://cdfohio.org/policy/resources/kids-count/kids-count-databooks/

Child Population: 20,991 Children in Care: 139 Maltreatment Recurrence Rate: 12.1%

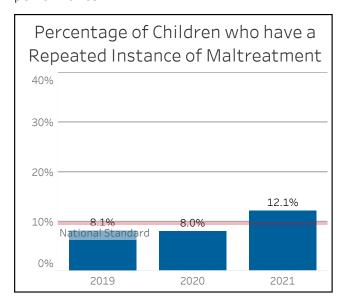
Black: 1%

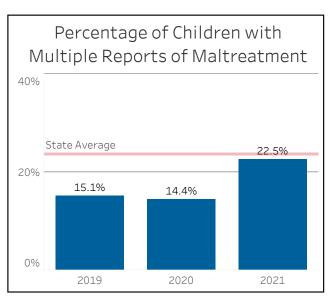
Rate of Maltreatment: 3.6 Re-entry Rate: 6.7%

White: 94% Placement Rate: 6.6 Report Recurrence Rate: 22.5%

First and foremost, keep children safe.

This profile includes key indicators that measure how well communities are doing in ensuring the safety, permanency, stability and equity of children and youth who experience maltreatment. The measures are important but they don't tell the whole story. Youth with lived experience have spoken: Ohio must systematically capture youth experiences from their own perspective to measure performance.



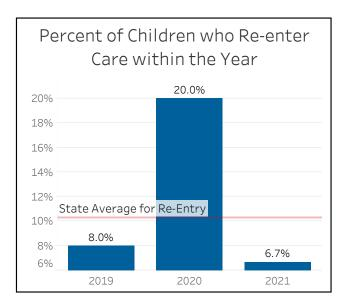


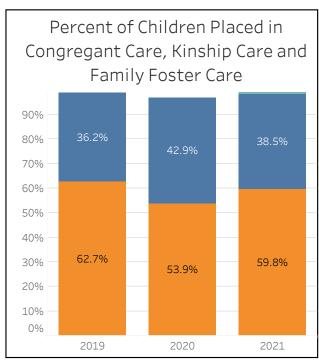
Tuscarawas County

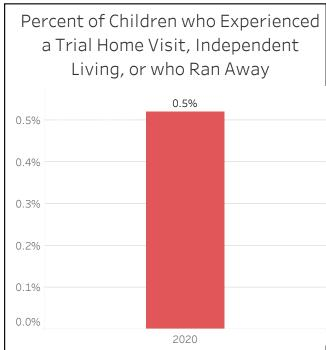
Every child deserves to be listened to.

Youth who have been in foster care said the most effective performance measures should be captured from youth themselves. Ask them: Do you feel safe in your placement? How would you rate your relationship with your caseworker? Are you aware of the Foster Youth Bill of Rights? Responses to these questions should be measured at the county-level and included alongside other measures when evaluating the impact of reforms.









Placement Category

Kinship Care
Congregate Care
Family Foster Care

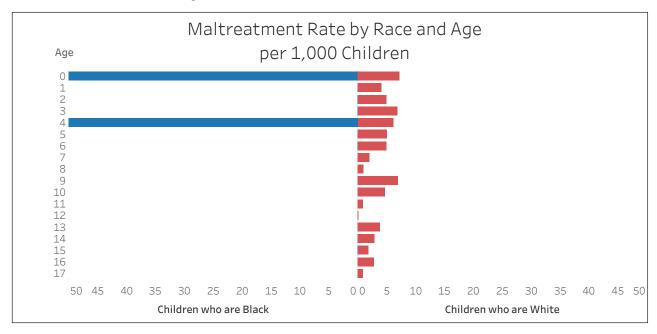
Placement Type

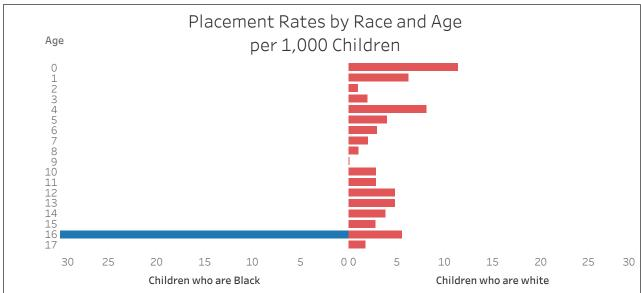
■ Trial Home Visit

Tuscarawas County

Racial equity must remain central.

Rates of maltreatment and placement by age and race show disparities among children who are Black and white. Reforms must address racial equity and be evaluated for different demographics. Not only race and ethnicity, but age, sexuality, gender, and disabilities are all characteristics that are important to recognize and drill into. Racial disparity measures indicate there is an opportunity to address racial biases through initiatives like reflective consultation.









Union County

Are child welfare reforms having an impact? Read the full report to learn more about performance measures and hear perspectives from youth with lived experience in foster care.

https://cdfohio.org/policy/resources/kids-count/kids-count-databooks/

Child Population: 14,456 Children in Care: 76 Maltreatment Recurrence Rate: 8.8%

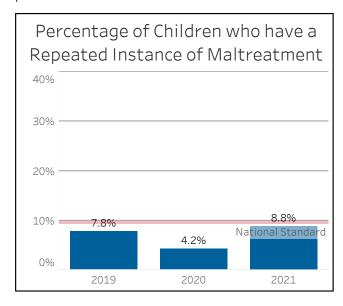
Black: 2%

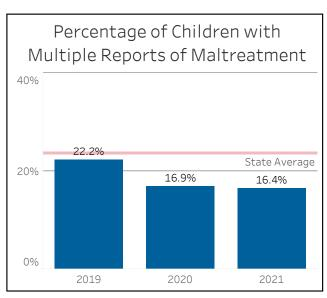
Hispanic: 3% Rate of Maltreatment: 3.9 Re-entry Rate:14.3%

White: 89% Placement Rate: 5.3 Report Recurrence Rate: 16.4%

First and foremost, keep children safe.

This profile includes key indicators that measure how well communities are doing in ensuring the safety, permanency, stability and equity of children and youth who experience maltreatment. The measures are important but they don't tell the whole story. Youth with lived experience have spoken: Ohio must systematically capture youth experiences from their own perspective to measure performance.

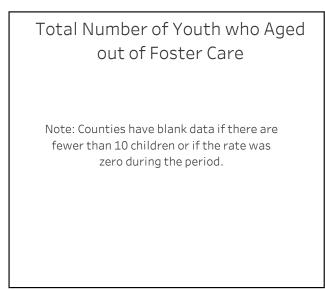


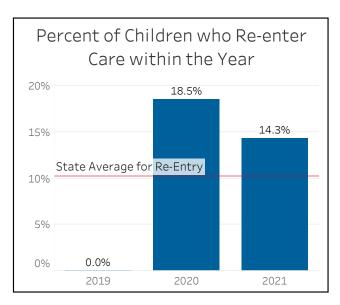


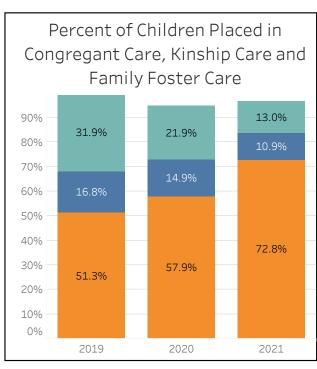
Union County

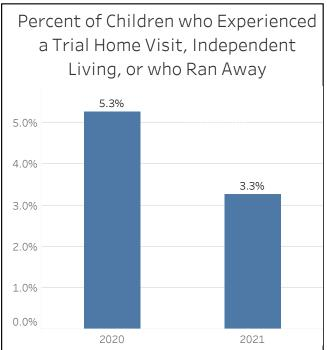
Every child deserves to be listened to.

Youth who have been in foster care said the most effective performance measures should be captured from youth themselves. Ask them: Do you feel safe in your placement? How would you rate your relationship with your caseworker? Are you aware of the Foster Youth Bill of Rights? Responses to these questions should be measured at the county-level and included alongside other measures when evaluating the impact of reforms.









Placement Category

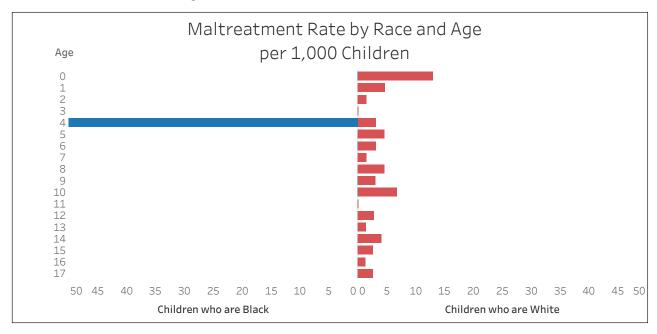
Kinship Care
Congregate Care
Family Foster Care

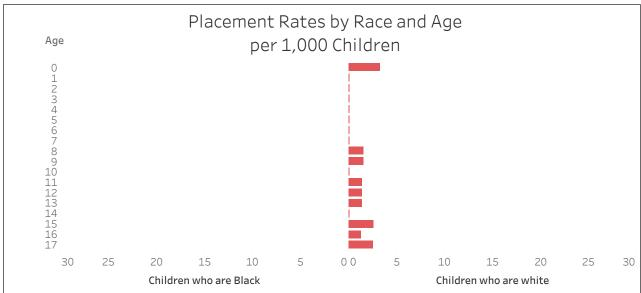
Placement Type
■ Independent Living

Union County

Racial equity must remain central.

Rates of maltreatment and placement by age and race show disparities among children who are Black and white. Reforms must address racial equity and be evaluated for different demographics. Not only race and ethnicity, but age, sexuality, gender, and disabilities are all characteristics that are important to recognize and drill into. Racial disparity measures indicate there is an opportunity to address racial biases through initiatives like reflective consultation.







IN CHILD WELFARE

Van Wert County

Are child welfare reforms having an impact? Read the full report to learn more about performance measures and hear perspectives from youth with lived experience in foster care.

https://cdfohio.org/policy/resources/kids-count/kids-count-databooks/

Child Population: 6,560

Children in Care: 16

Maltreatment Recurrence Rate: 11.0%

Black: 2%

Rate of Maltreatment: 9.8

Re-entry Rate:14.3%

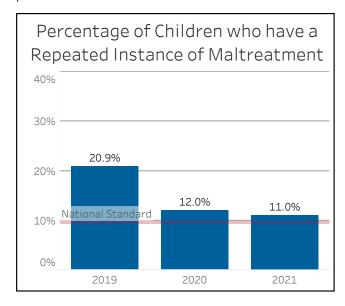
Hispanic: 6% White: 94%

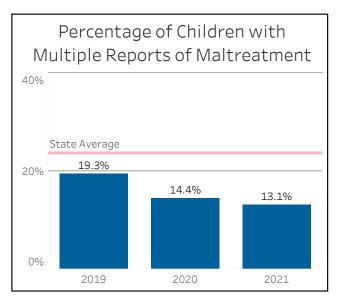
Placement Rate: 2.4

Report Recurrence Rate: 13.1%

First and foremost, keep children safe.

This profile includes key indicators that measure how well communities are doing in ensuring the safety, permanency, stability and equity of children and youth who experience maltreatment. The measures are important but they don't tell the whole story. Youth with lived experience have spoken: Ohio must systematically capture youth experiences from their own perspective to measure performance.

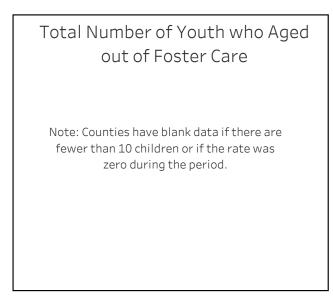


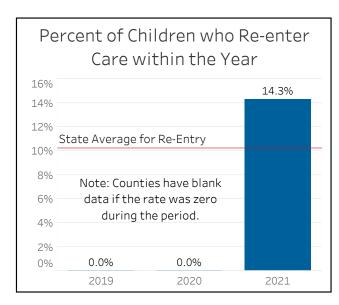


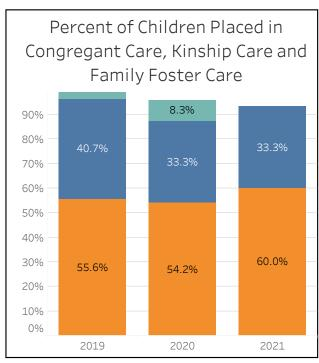
Van Wert County

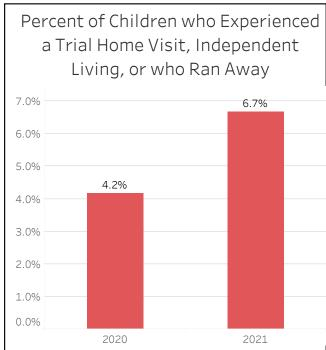
Every child deserves to be listened to.

Youth who have been in foster care said the most effective performance measures should be captured from youth themselves. Ask them: Do you feel safe in your placement? How would you rate your relationship with your caseworker? Are you aware of the Foster Youth Bill of Rights? Responses to these questions should be measured at the county-level and included alongside other measures when evaluating the impact of reforms.









Placement Category

Kinship Care
Congregate Care
Family Foster Care

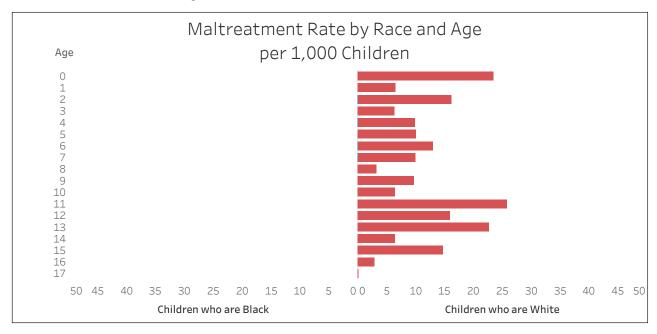
Placement Type

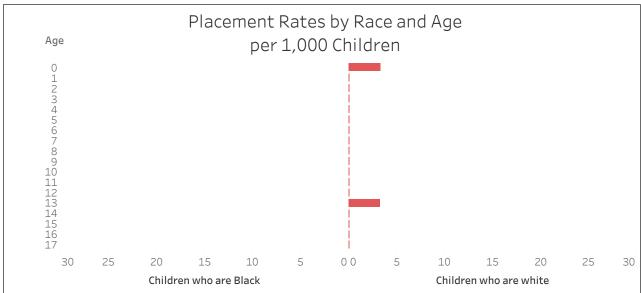
■ Trial Home Visit

Van Wert County

Racial equity must remain central.

Rates of maltreatment and placement by age and race show disparities among children who are Black and white. Reforms must address racial equity and be evaluated for different demographics. Not only race and ethnicity, but age, sexuality, gender, and disabilities are all characteristics that are important to recognize and drill into. Racial disparity measures indicate there is an opportunity to address racial biases through initiatives like reflective consultation.









Vinton County

Are child welfare reforms having an impact? Read the full report to learn more about performance measures and hear perspectives from youth with lived experience in foster care.

https://cdfohio.org/policy/resources/kids-count/kids-count-databooks/

Child Population: 2,840

Children in Care: 35

Maltreatment Recurrence Rate: 0.0%

Black: 1%

Rate of Maltreatment: 7.4

Re-entry Rate: 0.0%

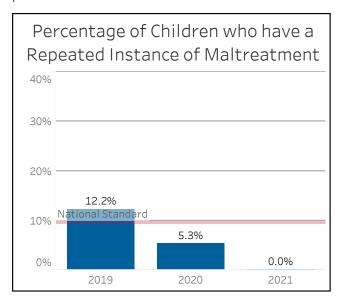
Hispanic: 1% White: 95%

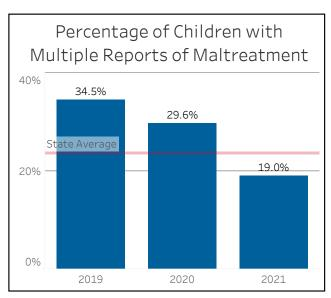
Placement Rate:12.3

Report Recurrence Rate: 19.0%

First and foremost, keep children safe.

This profile includes key indicators that measure how well communities are doing in ensuring the safety, permanency, stability and equity of children and youth who experience maltreatment. The measures are important but they don't tell the whole story. Youth with lived experience have spoken: Ohio must systematically capture youth experiences from their own perspective to measure performance.

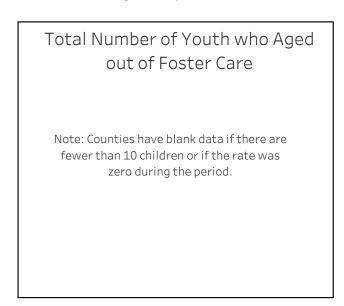


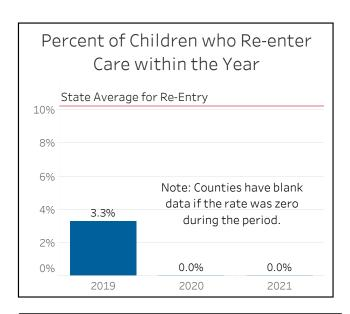


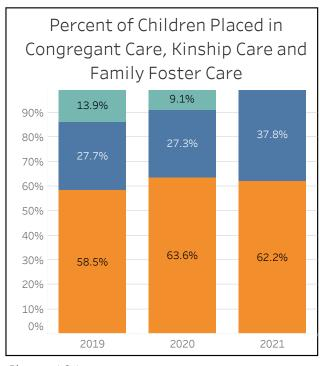
Vinton County


Every child deserves to be listened to.

Youth who have been in foster care said the most effective performance measures should be captured from youth themselves. Ask them: Do you feel safe in your placement? How would you rate your relationship with your caseworker? Are you aware of the Foster Youth Bill of Rights? Responses to these questions should be measured at the county-level and included alongside other measures when evaluating the impact of reforms.









Placement Category

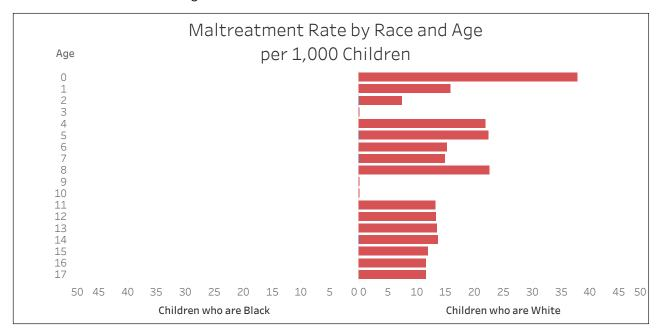
Kinship Care
Congregate Care
Family Foster Care

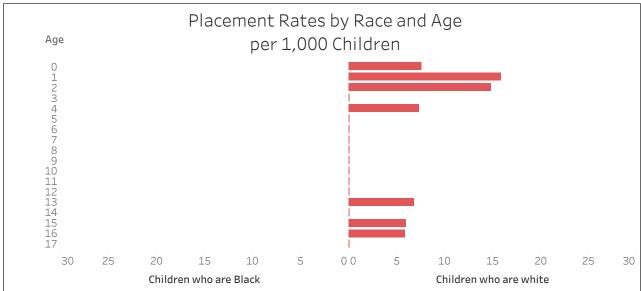
Placement Type

Vinton County

Racial equity must remain central.

Rates of maltreatment and placement by age and race show disparities among children who are Black and white. Reforms must address racial equity and be evaluated for different demographics. Not only race and ethnicity, but age, sexuality, gender, and disabilities are all characteristics that are important to recognize and drill into. Racial disparity measures indicate there is an opportunity to address racial biases through initiatives like reflective consultation.









Warren County

Are child welfare reforms having an impact? Read the full report to learn more about performance measures and hear perspectives from youth with lived experience in foster care.

https://cdfohio.org/policy/resources/kids-count/kids-count-databooks/

Child Population: 56,729 Children in Care: 226 Maltreatment Recurrence Rate: 1.3%

Black: 3%

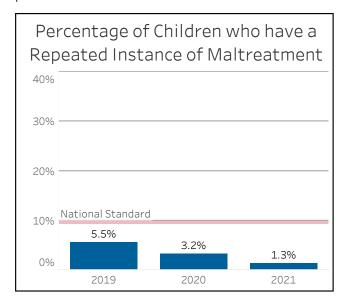
Rate of Maltreatment: 2.9 Hispanic: 4%

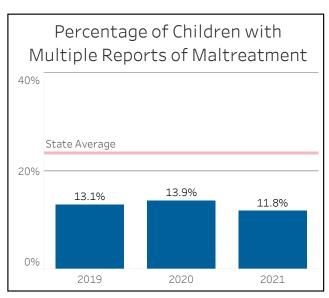
Re-entry Rate: 3.6%

White: **85%** Placement Rate: 4.0 Report Recurrence Rate: 11.8%

First and foremost, keep children safe.

This profile includes key indicators that measure how well communities are doing in ensuring the safety, permanency, stability and equity of children and youth who experience maltreatment. The measures are important but they don't tell the whole story. Youth with lived experience have spoken: Ohio must systematically capture youth experiences from their own perspective to measure performance.

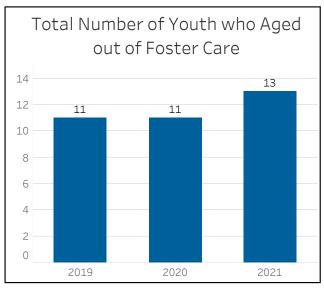


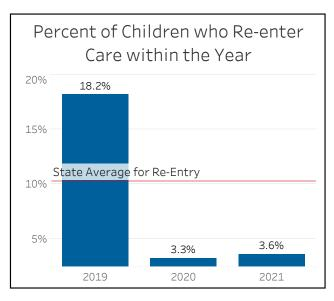


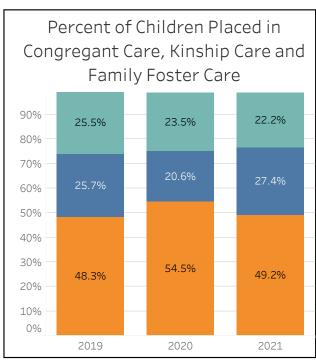
Warren County

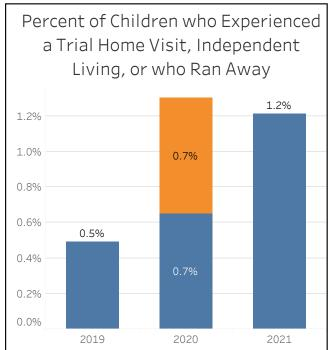
Every child deserves to be listened to.

Youth who have been in foster care said the most effective performance measures should be captured from youth themselves. Ask them: Do you feel safe in your placement? How would you rate your relationship with your caseworker? Are you aware of the Foster Youth Bill of Rights? Responses to these questions should be measured at the county-level and included alongside other measures when evaluating the impact of reforms.









Placement Category

■ Kinship Care

■ Congregate Care

■ Family Foster Care

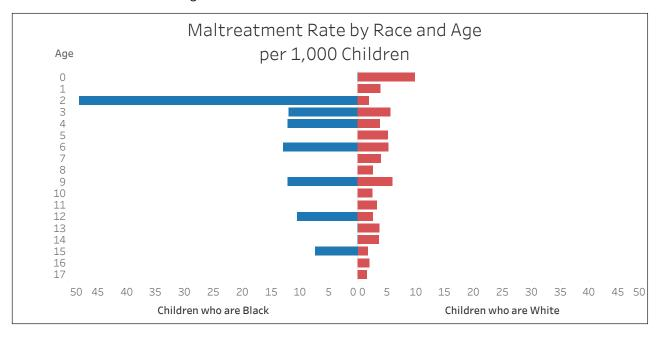
Placement Type

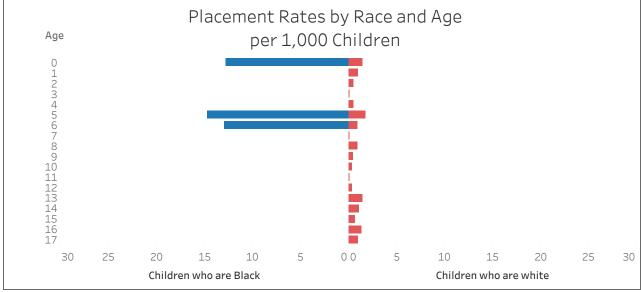
☐ Children who run away
☐ Independent Living

Warren County

Racial equity must remain central.

Rates of maltreatment and placement by age and race show disparities among children who are Black and white. Reforms must address racial equity and be evaluated for different demographics. Not only race and ethnicity, but age, sexuality, gender, and disabilities are all characteristics that are important to recognize and drill into. Racial disparity measures indicate there is an opportunity to address racial biases through initiatives like reflective consultation.









Washington County

Are child welfare reforms having an impact? Read the full report to learn more about performance measures and hear perspectives from youth with lived experience in foster care.

https://cdfohio.org/policy/resources/kids-count/kids-count-databooks/

Child Population: 11,828 Children in Care: 108 Maltreatment Recurrence Rate: 8.0%

Black: 2%

Rate of Maltreatment: 6.7

Re-entry Rate:22.7%

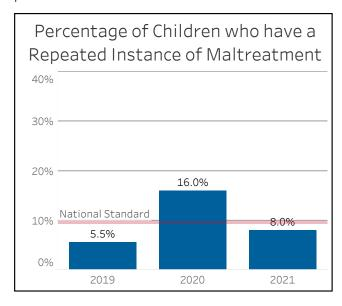
Hispanic: 2% White: 94%

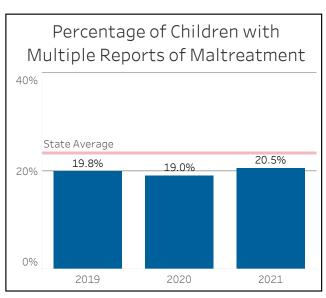
Placement Rate: 9.1

Report Recurrence Rate: 20.5%

First and foremost, keep children safe.

This profile includes key indicators that measure how well communities are doing in ensuring the safety, permanency, stability and equity of children and youth who experience maltreatment. The measures are important but they don't tell the whole story. Youth with lived experience have spoken: Ohio must systematically capture youth experiences from their own perspective to measure performance.

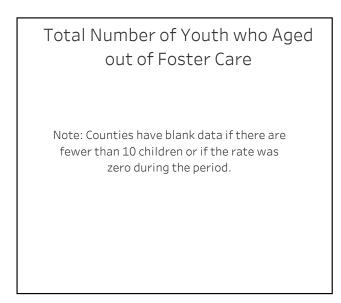


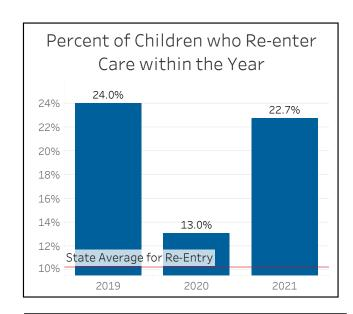


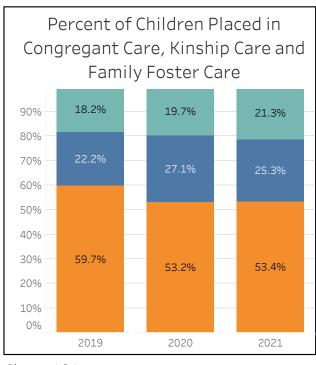
Washington County

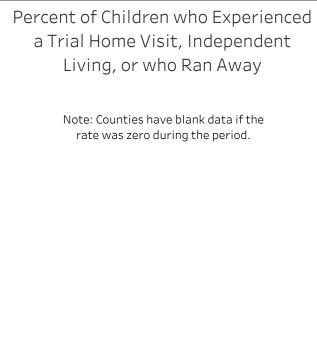
Every child deserves to be listened to.

Youth who have been in foster care said the most effective performance measures should be captured from youth themselves. Ask them: Do you feel safe in your placement? How would you rate your relationship with your caseworker? Are you aware of the Foster Youth Bill of Rights? Responses to these questions should be measured at the county-level and included alongside other measures when evaluating the impact of reforms.









Placement Category

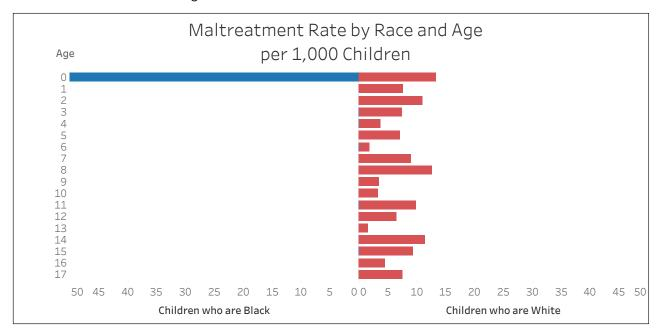
Kinship Care
Congregate Care
Family Foster Care

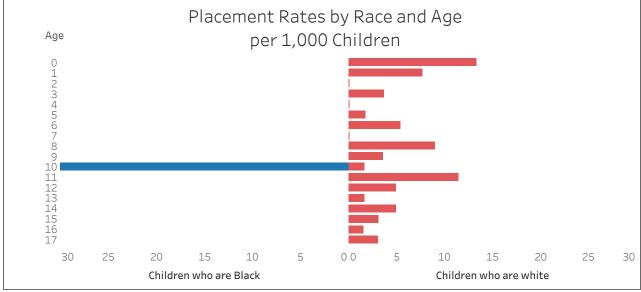
Placement Type

Washington County

Racial equity must remain central.

Rates of maltreatment and placement by age and race show disparities among children who are Black and white. Reforms must address racial equity and be evaluated for different demographics. Not only race and ethnicity, but age, sexuality, gender, and disabilities are all characteristics that are important to recognize and drill into. Racial disparity measures indicate there is an opportunity to address racial biases through initiatives like reflective consultation.







IN CHILD WELFARE

Wayne County

Are child welfare reforms having an impact? Read the full report to learn more about performance measures and hear perspectives from youth with lived experience in foster care.

https://cdfohio.org/policy/resources/kids-count/kids-count-databooks/

Child Population: 27,980 Children in Care: 209 Maltreatment Recurrence Rate: 21.2%

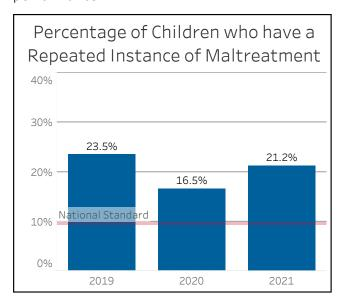
Black: 2%

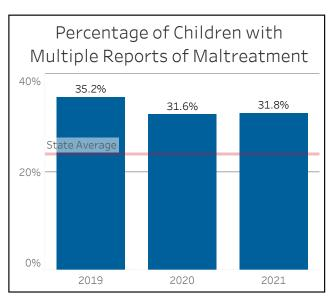
Hispanic: 3% Rate of Maltreatment: 7.6 Re-entry Rate: 8.5%

White: 93% Placement Rate: 7.5 Report Recurrence Rate: 31.8%

First and foremost, keep children safe.

This profile includes key indicators that measure how well communities are doing in ensuring the safety, permanency, stability and equity of children and youth who experience maltreatment. The measures are important but they don't tell the whole story. Youth with lived experience have spoken: Ohio must systematically capture youth experiences from their own perspective to measure performance.

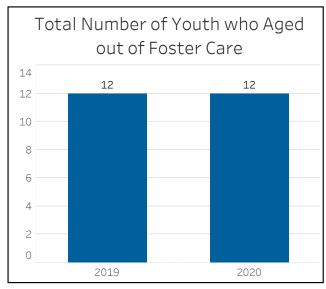


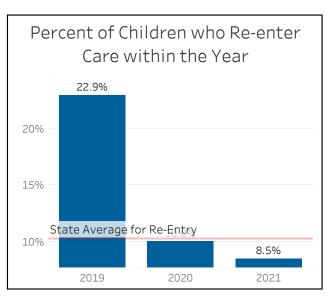


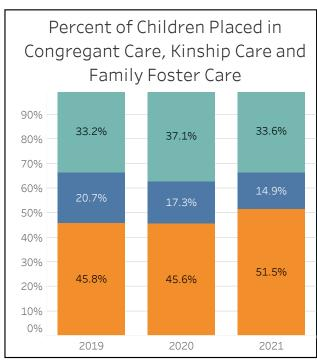
Wayne County

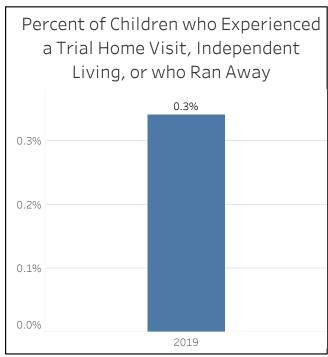
Every child deserves to be listened to.

Youth who have been in foster care said the most effective performance measures should be captured from youth themselves. Ask them: Do you feel safe in your placement? How would you rate your relationship with your caseworker? Are you aware of the Foster Youth Bill of Rights? Responses to these questions should be measured at the county-level and included alongside other measures when evaluating the impact of reforms.









Placement Category

■ Kinship Care

■ Congregate Care

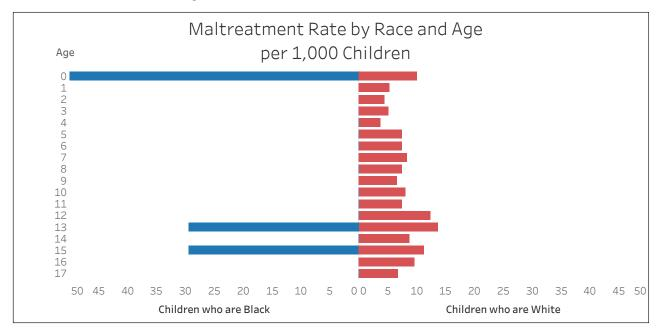
■ Family Foster Care

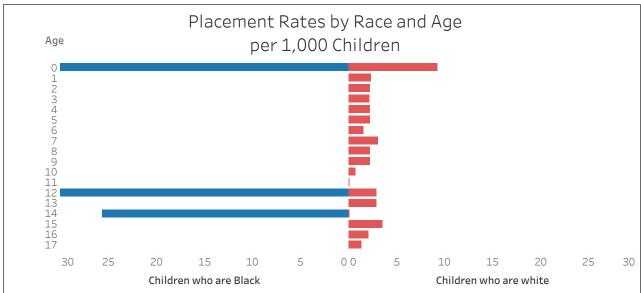
Placement Type
■ Independent Living

Wayne County

Racial equity must remain central.

Rates of maltreatment and placement by age and race show disparities among children who are Black and white. Reforms must address racial equity and be evaluated for different demographics. Not only race and ethnicity, but age, sexuality, gender, and disabilities are all characteristics that are important to recognize and drill into. Racial disparity measures indicate there is an opportunity to address racial biases through initiatives like reflective consultation.







IN CHILD WELFARE

Williams County

Are child welfare reforms having an impact? Read the full report to learn more about performance measures and hear perspectives from youth with lived experience in foster care.

https://cdfohio.org/policy/resources/kids-count/kids-count-databooks/

Child Population: 8,306

Children in Care: 40

Maltreatment Recurrence Rate: 18.0%

Black: 2%

Rate of Maltreatment:25.8

Re-entry Rate: 0.0%

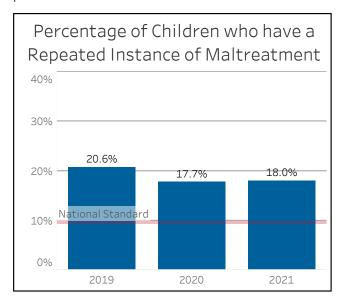
Hispanic: 8% White: 95%

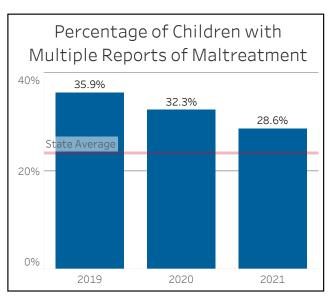
Placement Rate: 4.8

Report Recurrence Rate: 28.6%

First and foremost, keep children safe.

This profile includes key indicators that measure how well communities are doing in ensuring the safety, permanency, stability and equity of children and youth who experience maltreatment. The measures are important but they don't tell the whole story. Youth with lived experience have spoken: Ohio must systematically capture youth experiences from their own perspective to measure performance.




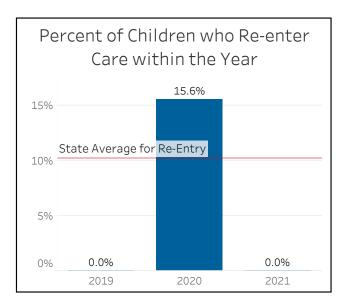


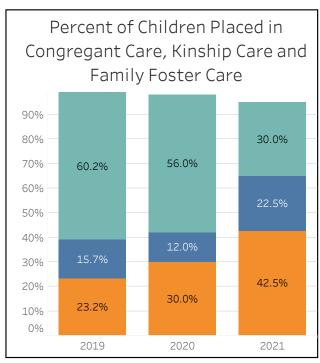
Williams County

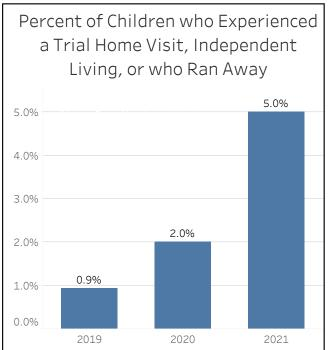
Every child deserves to be listened to.

Youth who have been in foster care said the most effective performance measures should be captured from youth themselves. Ask them: Do you feel safe in your placement? How would you rate your relationship with your caseworker? Are you aware of the Foster Youth Bill of Rights? Responses to these questions should be measured at the county-level and included alongside other measures when evaluating the impact of reforms.







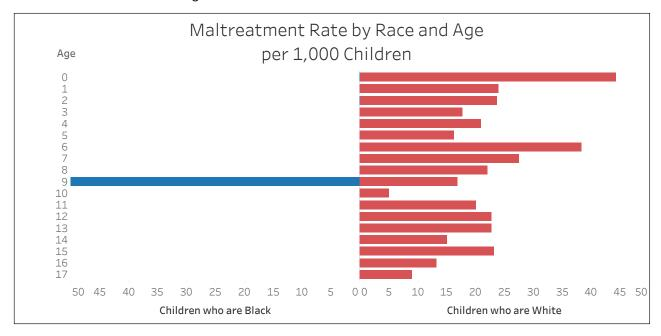


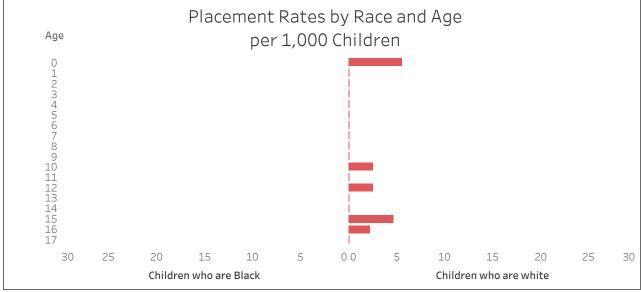
Placement Type
■ Independent Living

Williams County

Racial equity must remain central.

Rates of maltreatment and placement by age and race show disparities among children who are Black and white. Reforms must address racial equity and be evaluated for different demographics. Not only race and ethnicity, but age, sexuality, gender, and disabilities are all characteristics that are important to recognize and drill into. Racial disparity measures indicate there is an opportunity to address racial biases through initiatives like reflective consultation.







IN CHILD WELFARE

Wood County

Are child welfare reforms having an impact? Read the full report to learn more about performance measures and hear perspectives from youth with lived experience in foster care.

https://cdfohio.org/policy/resources/kids-count/kids-count-databooks/

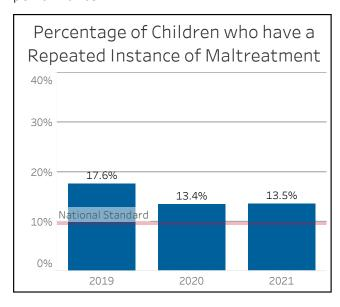
Child Population: 26,556 Children in Care: 73 Maltreatment Recurrence Rate: 13.5%

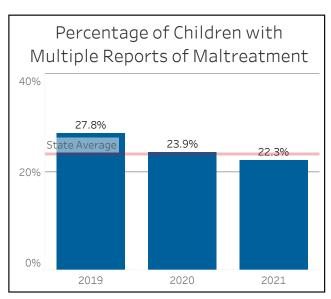
Black: 4%
Hispanic: 8%
Rate of Maltreatment: 9.1 Re-entry Rate: 0.0%

White: 90% Placement Rate: 2.7 Report Recurrence Rate: 22.3%

First and foremost, keep children safe.

This profile includes key indicators that measure how well communities are doing in ensuring the safety, permanency, stability and equity of children and youth who experience maltreatment. The measures are important but they don't tell the whole story. Youth with lived experience have spoken: Ohio must systematically capture youth experiences from their own perspective to measure performance.

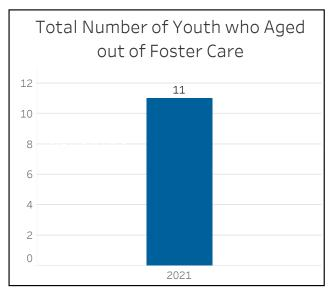


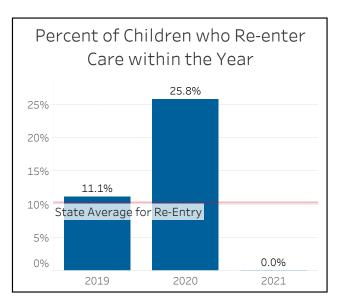


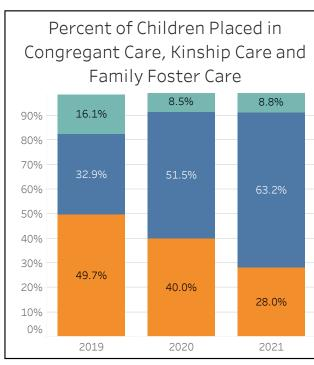
Wood County

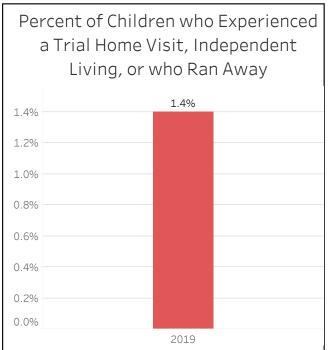
Every child deserves to be listened to.

Youth who have been in foster care said the most effective performance measures should be captured from youth themselves. Ask them: Do you feel safe in your placement? How would you rate your relationship with your caseworker? Are you aware of the Foster Youth Bill of Rights? Responses to these questions should be measured at the county-level and included alongside other measures when evaluating the impact of reforms.









Placement Category

Kinship Care
Congregate Care
Family Foster Care

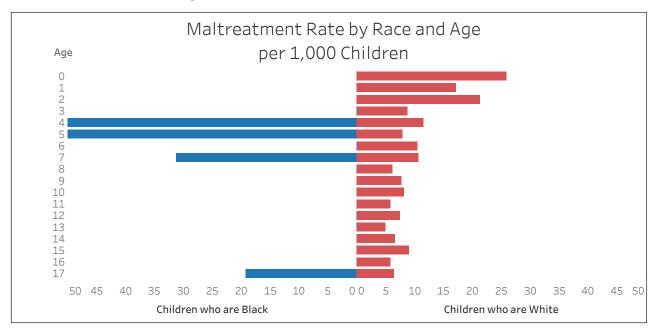
Placement Type

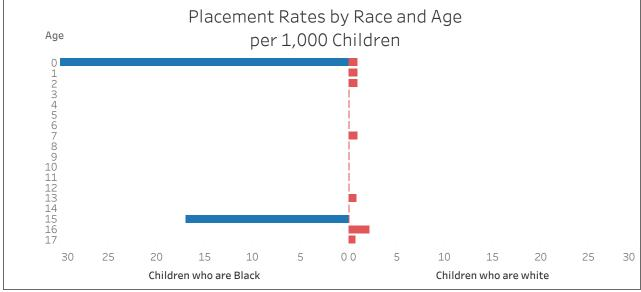
■ Trial Home Visit

Wood County

Racial equity must remain central.

Rates of maltreatment and placement by age and race show disparities among children who are Black and white. Reforms must address racial equity and be evaluated for different demographics. Not only race and ethnicity, but age, sexuality, gender, and disabilities are all characteristics that are important to recognize and drill into. Racial disparity measures indicate there is an opportunity to address racial biases through initiatives like reflective consultation.









Wyandot County

Are child welfare reforms having an impact? Read the full report to learn more about performance measures and hear perspectives from youth with lived experience in foster care.

https://cdfohio.org/policy/resources/kids-count/kids-count-databooks/

Child Population: 4,905

Children in Care: 30

Maltreatment Recurrence Rate: 35.3%

Black: 1%

Rate of Maltreatment: 3.3

Re-entry Rate: 0.0%

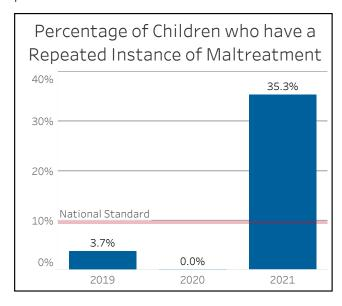
Hispanic: 6% White: 96%

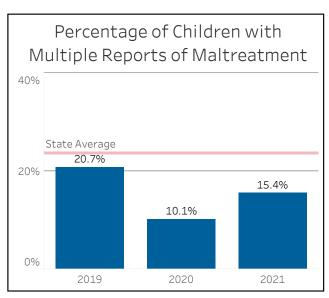
Placement Rate: 6.1

Report Recurrence Rate: 15.4%

First and foremost, keep children safe.

This profile includes key indicators that measure how well communities are doing in ensuring the safety, permanency, stability and equity of children and youth who experience maltreatment. The measures are important but they don't tell the whole story. Youth with lived experience have spoken: Ohio must systematically capture youth experiences from their own perspective to measure performance.



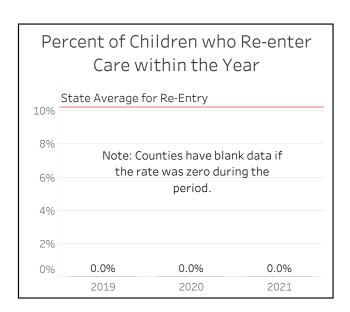


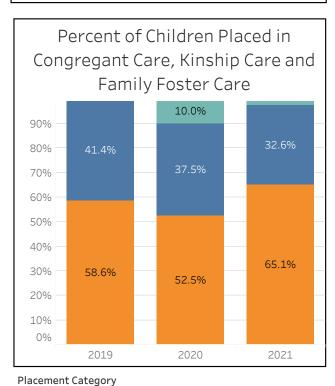


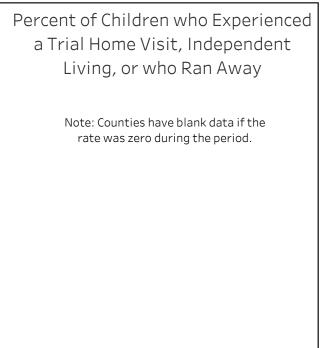
Every child deserves to be listened to.

Youth who have been in foster care said the most effective performance measures should be captured from youth themselves. Ask them: Do you feel safe in your placement? How would you rate your relationship with your caseworker? Are you aware of the Foster Youth Bill of Rights? Responses to these questions should be measured at the county-level and included alongside other measures when evaluating the impact of reforms.

Total Number of Youth who Aged out of Foster Care Note: Counties have blank data if there are fewer than 10 children or if the rate was zero during the period.







Kinship Care
Congregate Care
Family Foster Care

Placement Type

Wyandot County

Racial equity must remain central.

Rates of maltreatment and placement by age and race show disparities among children who are Black and white. Reforms must address racial equity and be evaluated for different demographics. Not only race and ethnicity, but age, sexuality, gender, and disabilities are all characteristics that are important to recognize and drill into. Racial disparity measures indicate there is an opportunity to address racial biases through initiatives like reflective consultation.

